CITY OF TORONTO ACCESSIBILITY UPGRADES GROUP 3

9119-19-0162 / Arcadis 30279056

Google Maps Toronto Projects
GROUP 08 GROUP 05 GROUP 07 GROUP 05 GROUP 07 GROUP 08 GROUP
407 5 129400 6430 9000 15836 9 7235 118000 9 65700 GROUP 12 2184 Tommy Thompson Aurk
1
Coogle LAKEVIEW LAKEVIEW LAKEVIEW Map date 92019 Google 2 km

	COVER PAGE GROUP 05
SHEET#	SHEET TITLE
G03-GAL-G1001	COVER PAGE, GENERAL DRAWING LIST, BUILDING LIST

	GENERAL LAYOUTS GROUP 05					
SHEET#	SHEET TITLE					
G03-GAL-G1002	ARCHITECTURAL GENERAL NOTES, ABBREVIATIONS & REFERENCE SYMBOLS					
G03-GAL-G1003	WALL TYPES					
G03-GAL-G1004	DOOR TYPES					
G03-GAL-G2001	STRUCTURAL GENERAL NOTES					
G03-GAL-G2002	ABBREVIATIONS & SYMBOLES					
G03-GAL-G3001	MECHANICAL LEGEND SHEET 1 OF 2					
G03-GAL-G3002	MECHANICAL LEGEND SHEET 2 OF 2					
G03-GAL-G4001	ELECTRICAL LEGEND SHEET 1 OF 2					
G03-GAL-G4002	ELECTRICAL LEGEND SHEET 2 OF 2					
G03-GAL-G4003	ELECTRICAL GENERAL NOTES					

GROUP 03 BUILDING INDEX						
SERIAL#	BUILDING ADDRESS	BUILDING DESCRIPTION				
17	1050 ELLESMERE RD	ELLESMERE YARD - BLDG D				
37	1305 ELLESMERE RD	SQUIRRELS NEST DAYCARE CENTER				
114	2000 MIDLAND AVE	ELLESMERE YARD - BLDG A				
141	2440 LAWRENCE AVE E	POLICE - BAIL & PAROLE ENFORCEMENT OFFICE				
108 2 HOBSON AVE		CORPORATE PRINTING & MULTI-MEDIA BUILDING				
231	4331 LAWRENCE AVE E	POLICE NO. 43 DIVISION & EMS STATION NO. 26				

TOUCH AND FEEL BOOKLET

TYPICAL DETAILS BOOKLET

NOT FOR CONSTRUCTION

ISSUED FOR TENDER

CITY OF TORONTO



55 John ST. TORONTO, ON M5V 3C6

ISSUES

 No.
 DESCRIPTION
 DATE

 A
 50% SUBMISSION
 2022-01-20

 B
 90% SUBMISSION
 2022-02-22

 C
 ISSUED FOR PERMIT
 2022-03-18

 D
 ISSUED FOR TENDER
 2025-04-11

PRIME CONSULTANT



100 - 175 Galaxy Blvd, Toronto, ON M9W 0C9, Canada tel 416 679 1930 www.arcadis.com

PROJECT NO: 9119- 19- 0162 / Arcadis 30279056

DATE: **2022-12-07**

G03-GAL-G0001

D

ABBREVIATIONS

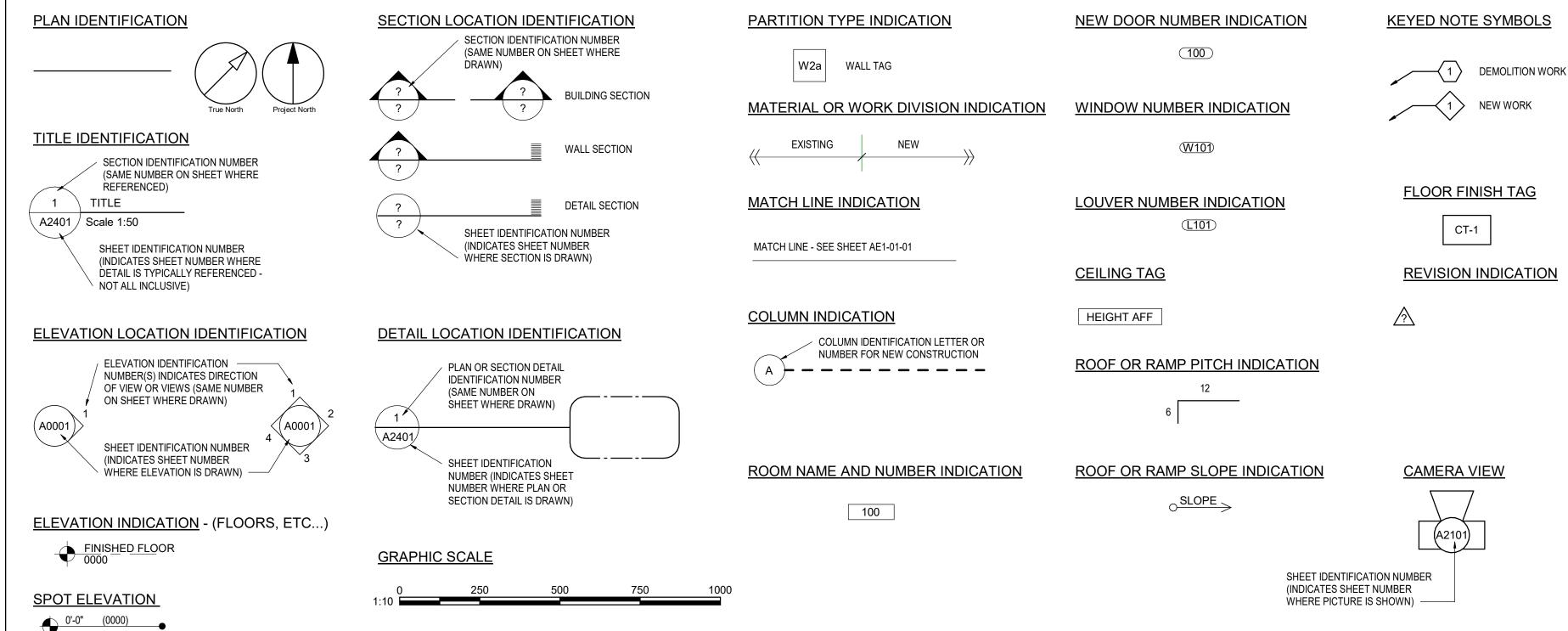
@ A A/C	AT ANGLE AIR CONDITIONER / CONDITIONING	ECB ECS EF	EMERGENCY CALL BUTTON EMERGENCY CALL SIGNAGE EACH FREE	LNS LNT LP	LINOLEUM SHEET LINOLEUM TILE LOW POINT	RS RST RSTR	RUBBER SHEET FLOORING RUBBER STAIR TREADS RUBBER STAIR TREADS & RISEF
ABV	ABOVE	EIFS	EXTERIOR INSULATION AND FINISH	LT	LIGHT	RT	RUBBER TILE
ACCS	ACCESSORIES		SYSTEM	LVR	LOUVER	RWB	RUBBER WALL BASE
ACSDR	ACCESS DOOR	EJ EL	EXPANSION JOINT ELEVATION	LWT	LIGHT WEIGHT	RWD	REDWOOD
ACSFLR ACST/	ACCESS FLOOR ACOUSTICAL	ELEC	ELECTRICAL	MACH	MACHINE	RWL	RAIN WATER LEADER
ACOUS	ACCOUNTAL	ELEV	ELEVATOR	MAINT	MAINTENANCE	S	SOUTH
ACT	ACOUSTICAL CEILING TILE	EMER	EMERGENCY	MAT	ANTI-FATIGUE MATTING	SC	SOLID CORE
ad Ada	AREA DRAIN AMERICANS WITH DISABILITIES ACT	EMF ENCL	ENGINEERED WOOD FLOORING ENCLOSED / ENCLOSURE	MATL	MATERIAL	SCD	SEAT COVER DISPENSER
ADA ADDL	ADDITIONAL	ENG	ENGINEER	MAX MC	MAXIMUM MEDICINE CABINET	SCHED SCN	SCHEDULE SCREEN
ADDM	ADDENDUM	EOD	EDGE OF DECK	ME	MECHANICAL EQUIPMENT	SCT	STAINED CONCRETE
ADJ	ADJUSTABLE / ADJACENT	EOS	EDGE OF SLAB	MECH	MECHANICAL	SD	SOAP DISPENSER / STORM DRA
admin Afc	ADMINISTRATION ABOVE FINISHED COUNTER	EQ EQPT	EQUAL(LY) EQUIPMENT	MEZZ	MEZZANINE	SDC	SEALED CONCRETE
AFF	ABOVE FINISHED COUNTER ABOVE FINISHED FLOOR	EST	ESTIMATE	MFR MH	MANUFACTURE(R) MANHOLE	SECT SF	SECTION SQUARE FEET
AFG	ABOVE FINISHED GRADE	EWC	ELECTRIC WATER COOLER	MIN	MINIMUM	SF SHLF	SHELF
AFS	ABOVE FINISHED SLAB	EXIST	EXISTING	MIR	MIRROR	SHT	SHEET
AGGR	AGGREGATE	EXP	EXPANSION	MISC	MISCELLANEOUS	SHTG	SHEATHING
ahr Ahu	ANCHOR AIR HANDLING UNIT	EXT	EXTERIOR	MLD / MLDG	MOULDING	SHWC	SHOWER CURTAIN AND ROD
AL/	ALUMINUM	FA	FIRE ALARM	MO	MASONRY OPENING	SHWR SHWS	SHOWER SHOUR SEAT
ALUM		FAST	FASTEN(ER)	MR	MOISTURE RESISTANT	SIM	SIMILAR
ALNMT	ALIGNMENT	FCO	FLOOR CLEAN OUT	MTD	MOUNTED	SND	SANITARY NAPKIN DISPENSER
ALT	ALTERNATE	FD	FLOOR DRAIN	MTL	METAL	SNR	SANITARY NAPKIN RECEPTACL
anod Anun	ANODIZED ASSISTANCE REQUIRED	FDN	FOUNDATION	MUL	MULLION	SOG	SLAB ON GRADE
ANOIN	INDICATIOR/ALARM	FE FEC	FIRE EXTINGUISHER FIRE EXTINGUISHER CABINET	MW	MICROWAVE	SPD	SOAP DISPENSER WITH COLLECTOR
AP	ACCESS PANEL		FIRE EXTINGUISHER CABINET,	N	NORTH	SPEC	SPECIFY / SPECIFICATION
APC	ACOUSTICAL PANEL CEILING	. ,	RECESSED	NA OR	NOT AVAILABLE / APPLICABLE	SPK	SPEAKER
	APPROXIMATELY APPROVED	FEC (SR)	FIRE EXTINGUISHER CABINET, SEMI-RECESSED	N/A	CEMININE MADIZIMIAA OTE DU	SQ	SQUARE
	APPROVED DOOR LOCK INDICATOR	FEW	FIRE EXTINGUISHER, WALL	ND NFPA	FEMININE NAPKIN WASTE BIN NATIONAL FIRE PROTECTION	SQFT	SQUARE FEET
ARCH	ARCHITECT(URAL)		MOUNTED	INI F'A	ASSOCIATION	SQIN SS	SQUARE INCH(ES) STAINLESS STEEL
ASPH	ASPHALT	FF	FINISHED FLOOR	NIC	NOT IN CONTRACT	ST	STONE
ASTM	AMERICAN SOCIETY FOR TESTING	FFL	FINISH FLOOR LEVEL	NO/#	NUMBER	STA	STATION
AUTO	MATERIALS AUTOMATIC	FGL FIN	FIBERGLASS FINISH(ED)	NOM NTS	NOMINAL NOT TO SCALE	STC	SOUND TRANSMISSION CLASS
AVG	AVERAGE	FIXT	FIXTURE	61111	NOT TO SOALE	STD	STANDARD
5	AND	FL	FLOOR	OA	OVERALL	STDS STIFF	STUDS STIFFENER
	20122		FLASH(ING)	OBS	OBSCURE	STIFF	STEEL
BD	BOARD		FLUORESCENT	OC	ON CENTER	STN	STAINED
BET BFACT	BETWEEN BARRIER FREE ADULT CHANGE	FOC FOF	FACE OF CONCRETE FACE OF FINISH	OCI	OCCUPIED INDICATOR	STOR	STORAGE
DEACT	TABLE	FOM	FACE OF MASONRY	OD OFCI	OUTSIDE DIAMETER OWNER FURNISHED CONTRACTOR	STRUCT	STRUCTURE / STRUCTURAL
BFAO	BARRIE FREE AUTOMATIC OPENER	FOS	FACE OF STUDS	OI OI	INSTALLED	SUSP SV	SUSPENDED STOVE
BFPB	BARRIER FREE PUSH BUTTON	FOW	FACE OF WALL	OFF	OFFICE	SW	SWITCH
BFWO	BARRIER FREE WAVE TO OPEN BUMPER GUARD	FP	FIREPROOF	OPG / OPNG	OPENING	SYM	SYMMETRICAL
BG BITUM	BITUMINOUS	FPL ED	FIREPLACE FRAME	OPNG	OPPOSITE	SYN	SYNTHETIC
BL	BLACK	FR FRC	FIBER REINFORCED CONCRETE	OZ	OUNCE	SYS	SYSTEM
BLDG	BUILDING	FRG	FIRE RATED GLASS			T&B	TOP AND BOTTOM
BLK	BLOCK	FRGP	FIBER REINFORCED GYPSUM	PART	PARTIAL	T&G	TONGUE AND GROOVE
BLKG BM	BLOCKING BEAM	FRT	PLASTER FIRE RETARDANT TREATED	PAT PB	PATTERN PORCELAIN BASE	TB	TOWEL BAR
BMS	BALANCE MAGNETIC SWITCH	FS	FLOOR SINK	PBD	PARTICLE BOARD	TBD	TO BE DETERMINED
BOS	BOTTOM OF STEEL	FTG	FOOTING		PRECAST CONCRETE	TC	TOP OF CURB
BOT	BOTTOM		FURRING	PED	PEDESTAL	TEL	TELEPHONE
BR	BACKREST	FUT	FUTURE	PER	PERIMETER	TEMP	TEMPORARY / TEMPERATURE
BS	BOTH SIDES	GA	GAUGE	PERF PERP	PERFORATED PERPENDICULAR	TER TGL	TERRAZZO TEMPERED GLASS
CAB	CABINET	GALV	GALVANIZE(D)	PF	PRE-FINISHED	THK	THICK
CAS	CASEWORK	GB	GRAB BAR	PFT	PORCELAINE FLOOR TILE	THRU	THROUGH
CB	CATCH BASIN	GBFD	GRAB BAR FOLD DOWN	PIP	POURED-IN-PLACE	TOC	TOP OF CONCRETE
CEM CER	CEMENT CERAMIC	GC	GENERAL CONTRACTOR	PL	PLATE DI ASTICI AMINATE	TOS	TOP OF SLAB
SER SF	CUBIC FOOT	GL GND	GLASS / GLAZING GROUND	PLAM PLAS	PLASTIC LAMINATE PLASTER	TOW TPD	TOP OF WALL TOILET PAPER DISPENSER
CG	CORNER GUARD	GR	GRADE	PLYWD	PLYWOOD	TPTN	TOILET PARTITION
CH	CEILING HEIGHT	GRV	GRAVEL	PMF	PRESSED METAL FRAMES	TV	TELEVISION
CHAM	CHAMFER	GT	GLASS TILE	POP	POINT OF PRESENCE	TYP	TYPICAL
CHBD	CHALKBOARD	GWB	GYPSUM WALL BOARD	PR	PAIR PRE CAST	110	LINDEDOLIT
CI CI	CAST IRON CONTRACTOR INSTALLED	GWG GYP	GEORGIAN WIRED GLASS GYPSUM	PRCST PREFAR	PRE-CAST PREFABRICATED	UC UG	UNDERCUT UNDERGROUND
CIP	CAST IN PLACE	JIF	OTT OUIVI	PREFAB	PROPERTY	UL	UNDERWRITER'S LABORATORY
CJ	CONTROL JOINT	НВ	HOSE BIB	PRT	PORCELAIN TILE	UNF /	UNFINISHED
CL	CENTER LINE	HC	HOLLOW CORE	PSF	POUNDS PER SQUARE FOOT	UNFIN	LINII EGO OTUERUSE CO
CLG	CEILING	HCP	HANDICAPPED	PSI	POUNDS PER SQUARE INCH	UON UPS	UNLESS OTHERWISE NOTED UNINTERRUPTIBLE POWER SUI
CLO CLR	CLOSET CLEAR	HD HDR	HEAVY DUTY HEADER	PT PTD	PAINT PAPER TOWEL DISPENSER	UPS UR	URINAL
CMU	CONCRETE MASONRY UNIT		HARDWARE		PAPER TOWEL DISPENSER &		
CO	CLEAN/CLEAR OUT	HI	HIGH		WASTE RECEPTACLE	V	VOLT
COL	COLUMN	НМ	HOLLOW METAL	PTDF	PRESSURE TREATED DOUGLAS FIR	VAC	VACUUM VADOD DADDIED
CONC	CONCRETE	HMI	HOLLOW METAL INSULATED	PTLB PTN	PUSH TO LOCK BUTTON PARTITION	VB VCT	VAPOR BARRIER VINYL COMPOSITION TILE
CONST	CONSTRUCTION CONTINUOUS	HNDR HOR/	HAND DRYER HORIZONTAL	PTN PTOB	PARTITION PUSH TO OPEN BUTTON	VENT	VINYL COMPOSITION TILE VENTILATE
CORR	CORRIDOR	HOR /	HOMEONIAL	PTR	PAPER TOWEL RECEPTACLE	VERT	VERTICAL
CP	CONCRETE PAVER	HP	HIGH POINT	PVC	POLYVINYL CHLORIDE	VEST	VESTIBULE
CPR	COPPER	HR	HANDRAIL	•	OLIADT7	VIF	VERIFY IN FIELD
CPT	CARPET(ED)(ING)	HT HVAC	HEIGHT HEATING / VENTILATION / AIR	Q QT	QUARTZ QUARRY TILE	VNR VST	VENEER VINYL STAIR TREADS
CT CTH	CERAMIC TILE COAT HOOK	TIVAC	CONDITIONING	QTY	QUARTY TILE QUANTITY	VSTR	VINTYL STAIR TREADS & RISER
CTR	COUNTER	HW	HARDWARE			VTR	VENT THRU ROOF
		HYD	HYDRANT	R	RISER	VWC	VINYL WALLCOVERING
OBL	DOUBLE	ID	INSIDE DIAMETER	RAD	RADIUS	14/	WEST
DEFS	DIRECT APPLIED EXTERIOR FINISH SYSTEM	ID IN	INCH / INCHES	RB RCP	RUBBER BASE REFLECTED CEILING PLAN	W W/	WEST WITH
DEG	DEGREE	INCL	INCLUDE(D) / INCLUDING	RD RD	ROOF DRAIN	W/O	WITHOUT
DEMO	DEMOLISH	INSUL	INSULATE / INSULATION	REF	REFERENCE	WC	WATER CLOSET
DEP	DEPRESSION	INT	INTERIOR	REFR	REFRIGERATOR	WCV	WALLCOVERING
DET	DETAIL	ITGL	INSULATED TEMPERED GLASS	REG	REGISTER	WD	WOOD
OF NA	DRINKING FOUNTAIN	JAN	JANITOR	REINF	REINFORCE(D)	WF	WIDE FLANGE
DIA DIAG	DIAMETER DIAGONAL	JAN JT	JOINT	REQ RESIL	REQUIRED RESILIENT	WH WI	WALL HOSE / HYDRANT WROUGHT IRON
DIAG DIM	DIMENSION		-	RESS	RESILIENT SHEET	WIN	WINDOW
DISP	DISPENSER	KIT	KITCHEN	REST	RESILIENT TILE	WK	WORK
	DIVISION			RET	RETAINING	WNSCT	WAINSCOT
۷۱۷	DOWN	LAB	LABORATORY	REV	REVISE / REVISION	WP	WATERPROOF(ING)
DN		1 4 5 4	· angunin i Eil II	RFG	ROOFING	WPT	WORK POINT
DN DR	DOOR	LAM LAV	LAMINATE(D) LAVATORY				
DN DR DS	DOOR DOWNSPOUT	LAM LAV LB(S)	LAVATORY POUND(S)	RFL	REFLECTED	WR	WATER RESISTANT
DIV DN DR DS DW DWG	DOOR	LAV	LAVATORY				

LIBRARY

LKR LOCKER

LIB

REFERENCE SYMBOLS



GENERAL NOTES

- 1. PERFORM THE WORK IN ACCORDANCE WITH THE LATEST EDITION OF THE ONTARIO BUILDING CODE, CITY OF TORONTO ACCESSIBILITY DESIGN GUIDELINES OCTOBER 7th 2016 DRAFT AND ANY OTHER APPLICABLE REQUIREMENT OF AUTHORITIES HAVING JURISDICTION AND/OR LEGISLATION, PROVIDED THAT, IN THE CASE OF CONFLICT OR DISCREPANCY.
- 2. THE CONSULTANT IS NOT RESPONSIBLE FOR INFORMATION CONCERNING THE SITE AND SURVEY INFORMATION PREPARED BY OTHERS.
- 3. DRAWINGS ARE TO BE READ IN CONJUNCTION WITH THE SPECIFICATIONS AND THE ASSOCIATED STRUCTURAL, MECHANICAL, ELECTRICAL DRAWINGS AND ALL OTHER RELEVANT CONSULTANT DRAWINGS.
- 4. CONTRACTOR TO SITE VERIFY ALL DIMENSIONS AND REPORT ANY DISCREPANCIES TO CONSULTANT.
- 5. CONTRACTOR SHALL VERIFY THE SITE INFORMATION PRIOR TO PROCEEDING WITH THE WORK. FAILURE TO REPORT ANY DISCREPANCIES SHALL CONSTITUTE ACCEPTANCE OF THE SITE CONDITIONS.
- 6. THE CONTRACTOR SHALL REVIEW THE DRAWINGS FOR SCOPE OF DEMOLITION AND NEW WORK, INCLUDING ALL DISCIPLINES, AND SHALL COORDINATE WITH NEW WORK DRAWINGS FOR EXACT EXTENT OF DEMOLITION.
- 7. SCOPE OF WORK SHALL NOT BE LIMITED TO THAT SHOWN ON THE DRAWINGS AND SHALL INCLUDE WORK REQUIRED TO ELIMINATE ALL EXISTING, ABANDONED OR REDUNDANT COMPONENTS, AND TO FACILITATE PROPER EXECUTION OF THE WORK.
- 8. ALL DIMENSIONS, INCLUDING EXISTING DIMENSIONS AND SETTING-OUT GEOMETRIES, SHALL BE SITE VERIFIED BY THE CONTRACTOR PRIOR TO PROCEEDING WITH THE WORK.
- 9. COORDINATE AND PROVIDE APPROPRIATE CUTS TO ALL PARTITIONS FOR THE INSTALLATION OF DOOR FRAMES AS REQUIRED.
- 10. PROVIDE 16-18 GA SHEET METAL REINFORCEMENT INSTALLED ON THE STUDS PRIOR TO INSTALLING THE GYPSUM BOARD IN THE LOCATIONS REQUIRED TO SUPPORT WALL MOUNTED ITEMS.
- 11. ISOLATE ALL MECHANICAL PIPES DUCTS AND EQUIPMENT FROM INTERIOR PARTITIONS TO AVOID ACOUSTIC NOISE TRANSFER.
- 12. MAINTAIN CONTINUITY OF BUILDING ENVELOPE AIR / VAPOUR BARRIER TRANSITIONS AND PENETRATIONS WITH MEMBRANES LAPPED AND APPROVED SEALANTS COMPATIBLE WITH MEMBRANE PRODUCTS USED.
- 13. REINSTATE INTEGRITY OF FIRE SEPARATION WHEN PATCHING. PROVIDE AND INSTALL FIRE STOPPING AND SMOKE SEALS AT ALL NEW SERVICE PENETRATIONS THROUGH FLOORS, WALLS AND CEILINGS IN ACCORDANCE WITH OBC. LATEST EDITION REQUIREMENTS. REFER TO MECHANICAL DRAWINGS FOR ANY FIRE DAMPER REQUIREMENTS.
- 14. ENSURE THAT FOR ALL FIRE SEPARATIONS INDICATED ON THE DRAWINGS, ALL COMPONENTS OF THE ASSEMBLY SHALL BE OF APPROVED MATERIALS, AND INSTALLATION/FABRICATION PROCEDURES ARE PER DIRECTION OF THE INDICATED "UNDERWRITERS LABORATORIES OF CANADA LTD." LATEST EDITION MANUAL AND OTHERWISE MEETING THE REQUIREMENTS OF THE ONTARIO BUILDING CODE. ALL FIRE SEPARATIONS MUST BE CONTINUOUS, AND ALL JOINTS TO BE SMOKE TIGHT. MAINTAIN CONTINUITY OF ALL FIRE SEPARATIONS AND PENETRATIONS WITH APPROVED U.L.C. LISTED FIRE STOPPING SYSTEMS AND FIRE SEALANTS BOTH SIDES OF PARTITIONS.

15. ULC LISTED FIRE-RATED SEALANT IS TO BE APPLIED TO ALL FIRE-RATED PARTITIONS AND LEFT EXPOSED FOR INSPECTION PURPOSES

- 16. FOR ALL SUPPORTS AND CONNECTIONS OF EQUIPMENT PROVIDE SHOP DRAWINGS DESIGNED AND STAMPED BY A PROFESSIONAL ENGINEER LICENCED IN THE PROVINCE OF ONTARIO.
- 17. WHERE ITEMS NOTED TO BE DEMOLISHED MEET EXISTING WALLS / CEILING AND/OR FLOOR TO REMAIN, PATCH REPAIR AND MAKE GOOD EXISTING SURFACES. PROVIDE NEW INFILL MATERIAL TO MATCH EXISTING AND. MAINTAIN ALL FIRE RATED WALL CONSTRUCTION
- 18. PROVIDE CUTTING, PATCHING AND CORING OF ALL WALLS, CEILING, ROOF AND OTHER SURFACES AS REQUIRED TO PERFORM THE WORK. PRIOR TO CUTTING OR CORING, SCAN THE SLAB/WALL/ROOF AND COORDINATE DRILLING/CUTTING TO AVOID CUTTING REINFORCING, CONDUITS, WIRING AND OTHER HIDDEN ITEMS. OBTAIN WRITTEN VERIFICATION OF PROPOSED DRILLING AND CUTTING LOCATIONS FROM THE STRUCTURAL ENGINEER.
- 19. PATCH REPAIR AND MAKE GOOD EXISTING FLOOR SLAB.. IDENTIFY ON AS-BUILTS ALL LOCATIONS OF PATCH WORK
- 20. BEFORE COMMENCING WORK, ESTABLISH LOCATION AND EXTENT OF EXISTING SERVICE LINES IN AREA OF WORK AND NOTIFY CONSULTANT OF FINDINGS. WHERE UNKNOWN SERVICES ARE ENCOUNTERED, IMMEDIATELY ADVISE AND CONFIRM FINDINGS IN WRITING.
- 21. PROVIDE FOR DEMOLITION OF INCLUDING BUT NOT LIMITED TO, EXISTING WALLS, FLOORS, CEILINGS, ASSOCIATED FINISHES, MECHANICAL AND ELECTRICAL FIXTURES, DEVICES, DUCTS TO ALLOW FOR NEW WORK TO BE INSTALLED. COORDINATE BETWEEN TRADES FOR REMOVAL.
- 22. CONCEAL ALL MECHANICAL AND ELECTRICAL WORK IN WALLS AND CEILINGS, EXCEPT AS INDICATED OTHERWISE OR APPROVED.
- 23. VAPOUR BARRIER TO BE CONTINUOUS UNDER ALL NEW FLOOR SLABS. PATCH ALL CONCRETE CORE TEST AREAS, DEFECTS AND DEMOLITION LOCATIONS.
- 24. ALL SPECIFIED MATERIALS SHALL BE INSTALLED AND FINISHED IN ACCORDANCE WITH MANUFACTURERS WRITTEN INSTRUCTIONS. SHOULD SUCH INSTRUCTIONS DIFFER FROM THE SPECIFICATIONS OR DETAILS, ADVISE CONSULTANT IMMEDIATELY FOR DIRECTION.
- 25. DETAILS MARKED "TYPICAL" SHALL APPLY IN ALL SIMILAR CONDITIONS UNLESS NOTED OR DETAILED OTHERWISE
- 26. BRING ALL OMISSIONS AND DISCREPANCIES, INCLUDING DIMENSIONS, TO THE ATTENTION OF THE CONSULTANT PRIOR TO COMMENCEMENT OF ANY WORK.
- 27. FULLY COORDINATE ALL ADDITIONAL SUPPORT REQUIRED FOR ANCHORAGE OF MECHANICAL EQUIPMENT OR DUCTS AND ELECTRICAL FIXTURES/EQUIPMENT. PROVIDE SEISMIC RESTRAINT DRAWINGS STAMPED BY A THIRD PARTY PROFESSIONAL ENGINEER LICENCED IN THE PROVINCE OF ONTARIO.
- 28. WALL ASSEMBLIES SHALL EXTEND TO UNDERSIDE OF ROOF OR STRUCTURE ABOVE UNLESS NOTED OR DETAILED OTHERWISE
- 29. REFER TO ELECTRICAL DRAWINGS FOR LOCATION OF ALL ELECTRICAL EQUIPMENT, CONDUIT, LIGHTING AND RECEPTACLE LOCATIONS.
- 30. REFER TO MECHANICAL DRAWINGS FOR LOCATION OF ALL MECHANICAL EQUIPMENT AND PROVISIONS.
- 30. REFER TO MECHANICAL DRAWINGS FOR LOCATION OF ALL MECHANICAL EQUIPMENT AND PROVISIONS

 31. REFER TO STRUCTURAL DRAWINGS FOR LOCATION AND SIZING OF ALL STRUCTURAL ELEMENTS
- 32. DIMENSIONS ARE SHOWN IN MILLIMETERS UNLESS OTHERWISE NOTED.
- 33. REMOVAL AND DISPOSAL OF HAZARDOUS MATERIALS SHALL BE IN ACCORDANCE WITH LOCAL REGULATIONS AND AUTHORITIES HAVING JURISDICTION.
- 34. UNLESS NOTED OTHERWISE, MAKE GOOD ALL AREAS DISTURBED BY EXCAVATION AND/OR INSTALLATION OF CIVIL, STRUCTURAL, MECHANICAL AND ELECTRICAL SERVICES. REFER TO CIVIL, STRUCTURAL, MECHANICAL, AND ELECTRICAL DRAWINGS.
- 35. PROPER HOARDING AROUND ALL NEW EXTERIOR WORK LOCATIONS TO BE PROVIDED.



COPYRIGHT

This drawing has been prepared solely for the intended use, thus any reproduction or distribution for any purpose other than authorized by IBI Group is forbidden. Written dimensions shall have precedence over scaled dimensions. Contractors shall verify and be responsible for all dimensions and conditions on the job, and IBI Group shall be informed of any variations from the dimensions and conditions shown on the drawing. Shop drawings shall be submitted to IBI Group for general conformance before proceeding with fabrication.

M5V 3C6

 IBI Group Professional Services (Canada) Inc.

 ISSUES
 ISSUES

 No.
 DESCRIPTION
 DATE

 A
 50% SUBMISSION
 2022-01-20

 B
 90% SUBMISSION
 2022-02-22

 C
 ISSUED FOR PERMIT
 2022-03-18

2025-04-11

D ISSUED FOR TENDER

CONSULTANTS

SEAL

PRIME CONSULTANT

ARCADIS

100 - 175 Galaxy Blvd, Toronto, ON M9W 0C9, Canada tel 416 679 1930 www.arcadis.com

PROJECT TITLE
CITY OF TORONTO

CITY OF TORONTO
ACCESSIBILITY UPGRADES

PROJECT ADDRESS

PROJECT NO: 9119- 19- 0162 / Arcadis 302700

9119- 19- 0162 / Arcadis 30279056

DRAWN BY: CHECKED BY:

A. BOYNARIAN L. BANDIERA

PROJECT MGR: APPROVED BY:

F.BOLOURIAN E. FENUTA

SHEET TITLE

GENERAL NOTES,

ABBREVIATIONS &

REFERENCE SYMBOLS

G03-GAL-G0002 D

EAST

EACH

CONCRETE BLOCK **ASSEMBLY** DESCRIPTION FRR TYPE NO. - 90mm CONCRETE BLOCK NORMAL WEIGHT TO U/S OF DECK/ SLAB ABOVE 1.0 HR - 140mm CONCRETE BLOCK NORMAL WEIGHT TO U/S OF DECK/ SLAB ABOVE OBC SB-2 - 190mm CONCRETE BLOCK 48 NORMAL WEIGHT TO U/S OF DECK/ SLAB ABOVE OBC SB-2 - 240mm CONCRETE BLOCK 49 LIGHT WEIGHT TO U/S OF DECK/ SLAB ABOVE - 305mm CONCRETE BLOCK NORMAL WEIGHT TO U/S OF DECK/ SLAB ABOVE

WALL TYPE NOTES:

- 1. ACOUSTIC BATT INSULATION TO EXTEND FULL HEIGHT OF WALL ASSEMBLIES UNLESS NOTED OTHERWISE.
- 2. PROVIDE MOISTURE RESISTANT GYPSUM BOARD ON ALL WALLS OF WASHROOMS, KITCHEN AREAS AND BEHIND DRINKING FOUNTAINS.
- 3. PROVIDE TILE BACKER BOARD BEHIND ALL CERAMIC TILE APPLICATIONS.
- 4. ANY PENETRATIONS THROUGH FIRE RATED WALLS SHOULD BE PROTECTED WITH ULC LISTED FIRE STOPPING.
- 5. AT FIRE RATED WALLS AND SMOKE BARRIERS ABOVE ACCESSIBLE CEILING, PROVIDE IDENTIFICATION SIGNAGE, SPACED AT NOT MORE THAN 9 METRE MEASURED HORIZONTALLY, INDICATING "FIRE AND/OR SMOKE BARRIER PROTECT OPENINGS AS PER OBC 3.1.9".
- 6. PROVIDE FIRE BLOCKING IN CONCEALED SPACES OF STUD WALLS AND PARTITIONS VERTICALLY AT THE CEILING AND FLOOR LEVELS AND HORIZONTALLY.
- 7. FURRING WALLS AROUND COLUMNS, SHAFTS AND PIPING THAT ARE ALSO DEMISING WALLS BETWEEN ROOMS SHALL GO TO U/S OF DECK/ SLAB ABOVE AND CARRY ACOUSTIC INSULATION CONTINUITY FROM ADJACENT WALLS.

METAL STUD - DRYWALL TYPE NO. **ASSEMBLY DESCRIPTION** FRR STC 16mm FIRE RATED GYPSUM BOARD 1.0 HR 38 92mm METAL STUDS @ 400 O.C. W2 ULC (OBC 16mm FIRE RATED GYPSUM BOARD W407 S4C) - EXTEND WALL TO U/S OF DECK 16mm GYPSUM BOARD W2a 92mm METAL STUDS @ 400 O.C. - 16mm GYPSUM BOARD 16mm FIRE RATED GYPSUM BOARD 1.0 HR 92mm METAL STUDS @ 400 O.C. MAXIMUM W2b 92mm ACOUSTIC / THERMAL NON COMBUSTIBLE BATT INSULATION W407 16mm FIRE RATED GYPSUM BOARD - EXTEND WALL TO U/S OF DECK 16mm GYPSUM BOARD 92mm METAL STUDS @ 400 O.C. - 92mm ACOUSTIC / THERMAL NON COMBUSTIBLE BATT INSULATION 16mm GYPSUM BOARD EXTEND WALL TO U/S OF DECK - 2 LAYERS OF 16mm FIRE RATED GYPSUM BOARD - 92mm METAL STUDS @ 400 O.C. MAXIMUM 2.0 HR - 92mm ACOUSTIC / THERMAL NON COMBUSTIBLE BATT W2d ULC INSULATION W414 - 2 LAYERS OF 16mm FIRE RATED GYPSUM BOARD - EXTEND WALL TO U/S OF DECK 16mm GYPSUM BOARD · 152mm METAL STUDS @ 400 O.C. · 152mm ACOUSTIC / THERMAL NON COMBUSTIBLE BATT (OBC INSULATION S7A) 16mm GYPSUM BOARD - EXTEND WALL TO U/S OF DECK 16mm GYPSUM BOARD · 152mm METAL STUDS @ 400 O.C. 16mm GYPSUM BOARD - 2 LAYERS OF 16MM GYPSUM BOARD - 92mm METAL STUDS @ 400 O.C. W2g (OBC - 92mm ACOUSTIC / THERMAL NON COMBUSTIBLE BATT INSULATION S5B) 16mm GYPSUM BOARD - EXTEND WALL TO U/S OF DECK ELIDDING WALL TYDES INTEDNAL

FURKING WALL TYPES - INTERNAL						
TYPE NO.	ASSEMBLY	DESCRIPTION	FRR			
W3a	<u> </u>	38mm FURRING - TO 150mm ABOV FIN. CEILING - 16mm GYPSUM BOARD - 22mm MIN HAT CHANNEL @ 400 O.C.				
W3b	8	80mm FURRING - TO 150mm ABOV FIN. CEILING - 16mm GYPSUM BOARD - 64mm MIN STEEL STUDS @ 400 O.C.				
W3c	108	108mm FURRING - TO 150mm ABOV FIN. CEILING UNLESS OTHERWISE NOTED - 16mm GYPSUM BOARD - 92mm MIN STEEL STUDS @ 400 O.C.				
W3d	108	108mm FURRING - TO 150mm ABOV FIN. CEILING UNLESS OTHERWISE NOTED - 16mm GYPSUM BOARD - 92mm MIN STEEL STUDS @ 400 O.C 92mm ACOUSTIC NON COMBUSTIBLE BATT INSULATION				

SHAFT WALL TYPES - INTERNAL									
TYPE NO. ASSEMBLY DESCRIPTION									
W4a		-25.4mm FIRE RATED GYPSUM BOARD -102mm "C-H" SHAPED STUD @600 O.C. - 16mm FIRE RATED GYPSUM BOARD TO U/S OF DECK/ SLAB ABOVE	1.0 HR ULC W452						
W4b	25 	-25.4mm FIRE RATED GYPSUM BOARD -102mm "C-H" SHAPED STUD @600 O.C 102mm ACOUSTIC / THERMAL NON COMBUSTIBLE BATT INSULATION - 19.1mm FIRE RATED GYPSUM BOARD TO U/S OF DECK/ SLAB ABOVE	2.0 HR ULC W508	52					



COPYRIGHT

This drawing has been prepared solely for the intended use, thus any reproduction or distribution for any purpose other than authorized by IBI Group is forbidden. Written dimensions shall have precedence over scaled dimensions. Contractors shall verify and be responsible for all dimensions and conditions on the job, and IBI Group shall be informed of any variations from the dimensions and conditions shown on the drawing. Shop drawings shall be submitted to IBI Group for general conformance before proceeding with fabrication.

IBI Group Professional Services (Canada) Inc. is a member of the IBI Group of companies

ISSUL	3	
No.	DESCRIPTION	DATE
Α	50% SUBMISSION	2022-01-20
В	90% SUBMISSION	2022-02-22
С	ISSUED FOR PERMIT	2022-03-18
D	ISSUED FOR TENDER	2025-04-11

CONSULTANTS

SEAL

PRIME CONSULTANT

ARCADIS

100 - 175 Galaxy Blvd, Toronto, ON M9W 0C9, Canada tel 416 679 1930 www.arcadis.com

PROJECT TITLE
CITY OF TORONTO
ACCESSIBILITY UPGRADES

PROJECT ADDRESS

PROJECT NO:

PROJECT NO:
9119- 19- 0162 / Arcadis 30279056

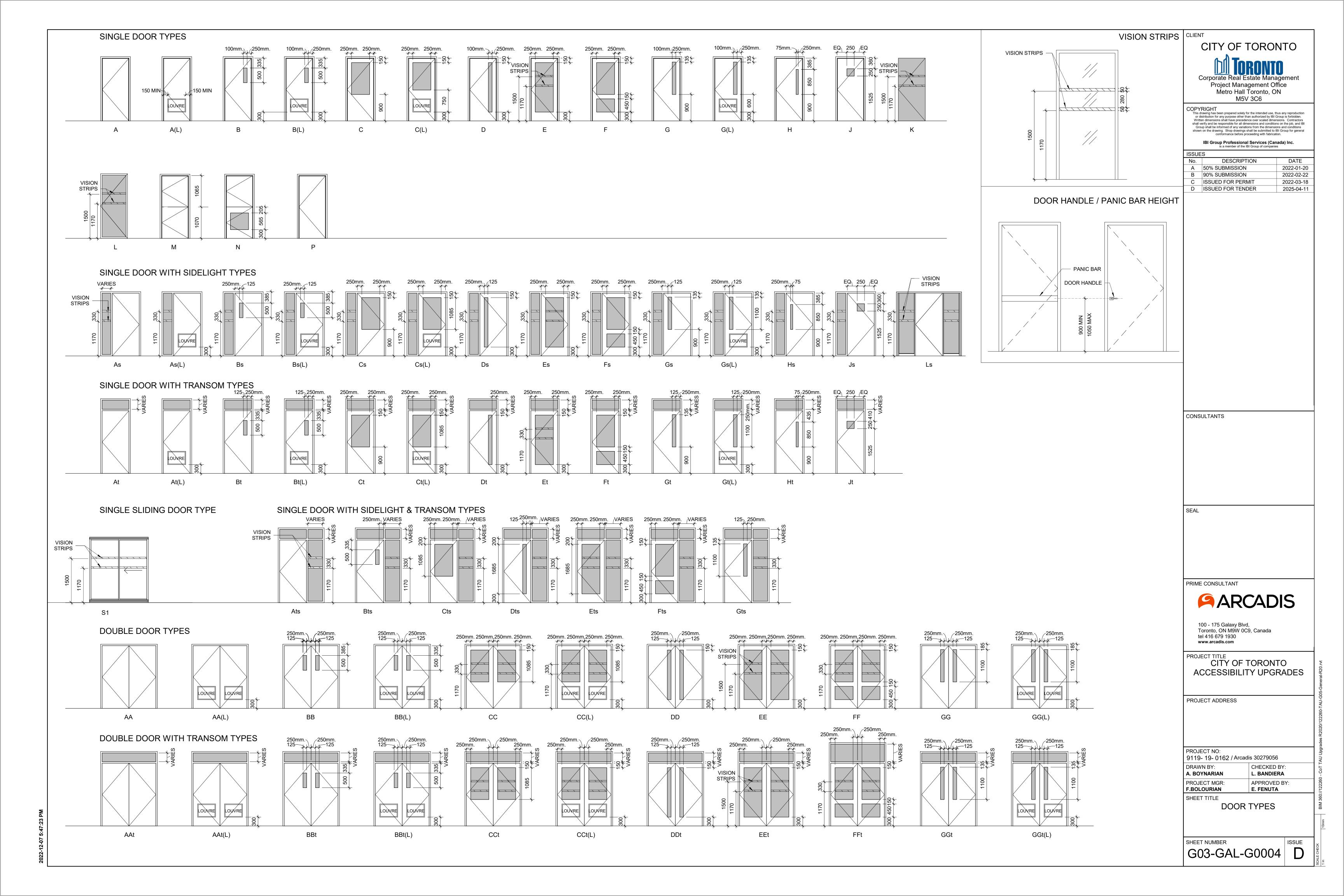
DRAWN BY:
A. BOYNARIAN
CHECKED BY:
L. BANDIERA

PROJECT MGR: APPROVED BY: F.BOLOURIAN E. FENUTA

.E WALL TYPES

SHEET NUMBER ISSUE D

022-12-07 5:47:18 PM



GENERAL:

- 1. DO NOT SCALE THE DRAWINGS.
- 2. THE DRAWINGS ARE TO BE READ IN CONJUNCTION WITH THE SPECIFICATIONS, ALL RELATED ARCHITECTURAL, MECHANICAL, ELECTRICAL, PROCESS & CIVIL DRAWINGS, AND OTHER RELEVANT
- 3. CONTRACTOR SHALL PROVIDE COMPLETE SET OF ARCHITECTURAL, MECHANICAL, ELECTRICAL CIVIL & PROCESS DRAWINGS & APPLICABLE SPECIFICATION SECTIONS TO THE STRUCTURAL STEEL, JOIST & METAL FABRICATIONS CONTRACTORS PRIOR TO SUBMISSION OF ANY RELATED
- 4. THE DESIGN AND CONSTRUCTION OF ALL WORK ON THIS PROJECT IS TO CONFORM TO THE 2012 EDITION OF THE ONTARIO BUILDING CODE (REGULATION 332/12).
- 5. THE CONTRACTOR SHALL FIELD CHECK AND VERIFY ALL DIMENSIONS, ELEVATIONS AND CONDITIONS AT THE SITE AND REPORT TO THE ENGINEER ANY DISCREPANCIES OR UNSATISFACTORY CONDITIONS WHICH MAY ADVERSELY AFFECT THE PROPER COMPLETION, COST, SCHEDULE OR QUALITY OF WORK. COMMENCEMENT OF WORK BY THE CONTRACTOR
- IMPLIES ACCEPTANCE OF THE EXISTING CONDITIONS. 6. THE CONTRACTOR SHALL PROTECT ALL EXISTING STRUCTURES, UNDERGROUND UTILITIES AND OTHER EXISTING SERVICES DURING CONSTRUCTION, AND MAKE GOOD ANY DAMAGE RESULTING
- 7. THE CONTRACTOR SHALL PROVIDE, MAINTAIN AND TAKE RESPONSIBILITY FOR ALL TEMPORARY BRACING AND SHORING.

FROM THE WORK ON THIS PROJECT TO THE SATISFACTION OF THE OWNER AND ENGINEER.

- 8. TYPICAL DETAILS SHOWN ON DRAWINGS SHALL GOVERN THE WORK. IF DETAILS DIFFER ON OTHER DRAWINGS, THE MOST STRINGENT SHALL GOVERN.
- 9. WORK NOT INDICATED ON A PART OF THE DRAWINGS BUT REASONABLY IMPLIED TO BE SIMILAR TO THAT SHOWN AT CORRESPONDING PLACES SHALL BE REPEATED.
- 10. UNLESS NOTED OTHERWISE ON THE STRUCTURAL DRAWINGS, THE CORING OR CUTTING OF OPENINGS AND HOLES SHOWN ON THE STRUCTURAL DRAWINGS THROUGH THE EXISTING STRUCTURE SHALL NOT CUT ANY REINFORCING BARS. THE CONTRACTOR SHALL LOCATE THE LOCATION, SIZE, LENGTH, ORIENTATION AND POSITION OF EXISTING REINFORCING AND PROVIDE IBI WITH HARD COPIES OF SUCH FOR OUR REVIEW IN THE VICINITY OF THE HOLES AND SLEEVES TO BE CUT OR CORED, AND THE HOLES AND SLEEVES SHALL BE LOCATED TO AVOID CUTTING OF REINFORCING BARS.
- 11. NEW OPENINGS OR CORING TO BE CUT THROUGH EXISTING FLOOR SLAB OR WALLS SHALL BE CLEARLY MARKED OUT BY THE CONTRACTOR. THE CONTRACTOR SHALL NOTIFY IBI ONCE THE MARKING OUT HAS BEEN COMPLETED SO THAT IBI CAN REVIEW THE PROPOSED LOCATIONS OF ALL NEW OPENINGS. DO NOT PROCEED WITH CUTTING OF NEW OPENINGS WITHOUT THE APPROVAL OF IBI.
- 12. UNLESS NOTED OTHERWISE ON THE DRAWINGS NEW STRAIGHT SIDED OPENINGS THROUGH EXISTING SLABS AND WALLS SHALL BE SAWCUT WITH NO OVERCUTS. USE CORED HOLES AT THE CORNERS. JACKHAMMERING SHALL NOT BE PERMITTED REFER TO THE DETAILS AND PROCEDURES INDICATED ON THE STRUCTURAL DRAWINGS FOR THE NEW OPENINGS. ALTERNATES TO THE ABOVE PROCEDURE MUST BE REVIEWED BY IBI PRIOR TO THE START OF DEMOLITION OR CONSTRUCTION.

DESIGN CRITERIA:

- 1. STRUCTURE HAS BEEN DESIGNED TO RESIST WIND AND SEISMIC LOADS WHICH ARE IN ACCORDANCE WITH THE USER'S GUIDE - NBC 2015 STRUCTURAL COMMENTARIES (PART 4 OF DIVISION B), FOR THE IMPORTANCE CATEGORY STATED IN NOTE #12, THE WIND AND SEISMIC PARAMETERS FOUND IN NOTE #13, AND FOR SITE CLASS D, $F_a = 1.24$, $F_v = 1.55$, $I_E F_a S_a(0.2) = 0.271$ R_d = 1.5, R_o = 1.3 (CONVENTIONAL CONSTRUCTION OF MOMENT-RESISTING FRAMES AND BRACED FRAMES), AND NO IRREGULARITIES, USING STATIC ANALYSIS IN BOTH DIRECTIONS.
- 2. LATERAL LOADS DUE TO WIND AND SEISMIC FORCES ACT THROUGH THE METAL ROOF DECK DIAPHRAGM, AND ARE RESISTED BY MOMENT-RESISTING FRAMES IN THE NORTH-SOUTH DIRECTION AND BY BRACED FRAMES IN THE EAST-WEST DIRECTION.
- 3. ROOF ELEMENTS SUCH AS JOISTS, JOISTS GIRDERS, METAL DECK, ETC. AND THEIR CONNECTIONS
- ROOF STRUCTURE (INCLUDING JOISTS AND JOIST GIRDERS) IS TO BE DESIGNED FOR PONDING INCLUDING PONDING INSTABILITY. MAXIMUM DESIGN PONDING DEPTH AT ROOF DRAINS TO BE
- 5. AS A MINIMUM, WIND LOADS SHALL BE CALCULATED ON THE BASIS OF OPEN TERRAIN AND BUILDING CATEGORY 3 AS DEFINED IN THE USER'S GUIDE - NBC 2015 STRUCTURAL COMMENTARIES (PART 4 OF DIVISION B). IF OTHER PROVISIONS OF SAID COMMENTARIES RESULT IN HIGHER WIND LOADS AND/OR MORE STRINGENT WIND EFFECTS, THESE LOADS AND EFFECTS SHALL BE CONSIDERED IN THE DESIGN.
- 6. ALL LOADS SHOWN ON DRAWINGS ARE SPECIFIED (NO LOAD FACTOR APPLIED) LOADS UNLESS NOTED OTHERWISE. HOWEVER, (ULS) IMPORTANCE FACTORS ARE APPLIED, UNLESS NOTED
- 7. ALL LOAD EFFECTS (AXIAL FORCES, SHEARS. MOMENTS AND TORSIONS) ARE FACTORED, UNLESS OTHERWISE NOTED.
- 8. DESIGN SPECIFIED (UNFACTORED) DEAD AND LIVE LOADS ARE SHOWN ON THE DRAWINGS.
- 9. STRUCTURES ARE NOT STABLE UNTIL ALL COMPONENTS (INCLUDING BUT NOT LIMITED TO MOMENT CONNECTIONS, BRACING, FLOOR & ROOF DECK AND SHEATHING) ARE CONSTRUCTED.

10. MATE	STRUCTURAL STEEL: COLD-FORMED STEEL:		CAN/CSA-G40.20/G40.21. GRADE 350W FOR W-SECTIONS, GRADE 300W FOR OTHERS.		
			YIELD STRENGTH = 350 MPa MIN.		
	HOLLOW S	STRUCTURAL S (HSS):	CONFORM TO CAN/CSA G40-20/G40.21-M GRADE 350W, CLASS C.		
	WELDING:		E49XX ELECTRODES.		
	BOLTS, NU WASHERS		CONFORM TO ASTM A325.		
	ANCHOR E	BOLTS:	CONFORM TO ASTM F1554 GRADE 36, UNLESS NOTED OTHERWISE		
	PRIMER: REINFORCING STEEL:		SEE SPECIFICATION.		
			DEFORMED CONCRETE REINFORCING BARS CONFORMING TO CAN/CSA-G30.18, GRADE 400R OR 400W, UNLESS NOTED OTHERWISE. WHERE WELDABLE REINFORCING STEEL IS SPECIFIED, IT SHALL BE GRADE 400W, UNLESS NOTED OTHERWISE.		
	WOOD:	LUMBER:	GRADED TO NLGA RULES NO.1/NO.2 S-DRY, UNLESS NOTED OTHERWISE. MSR GRADE FOR TRUSSES AS REQUIRED.		
		GLULAM:	CSA 0122 SP GRADE 20FE BENDING STRESS, UNLESS NOTED OTHERWISE. 12CE COMPRESSION STRESS, UNLESS NOTED OTHERWISE.		

PLYWOOD: CSA 0151 SOFTWOOD EXTERIOR GRADE.

- 12. STRUCTURE HAS BEEN ASSIGNED THE 1 IMPORTANCE CATEGORY, AS DEFINED IN THE APPLICABLE EDITION OF THE ONTARIO BUILDING CODE.
- 13. STRUCTURES HAVE BEEN DESIGNED CONSIDERING THE FOLLOWING CLIMATIC AND SEISMIC DATA:

WIND	SEISMIC	SNOW	RAIN
q 1/50 = 0.47	Sa(0.2) = 0.190 Sa(0.5) = 0.110 Sa(1.0) = 0.068 Sa(2.0) = 0.022 PGA = 0.076	Ss = 1.2 Sr = 0.4	ONE DAY = 92

- 14. THE STRUCTURE HAS BEEN DESIGNED FOR FUTURE EXPANSION AS SHOWN.
- 15. NO STRUCTURES HAVE BEEN DESIGNED FOR FUTURE EXPANSION.

CONCRETE:

- 1. THE DESIGN AND CONSTRUCTION OF ALL WORK ON THIS PROJECT SHALL CONFORM TO THE APPLICABLE EDITION OF THE FOLLOWING CSA STANDARDS: CSA-A23.1 "CONCRETE MATERIALS AND METHODS OF CONCRETE CONSTRUCTION"; CSA-A23.2 "TEST METHODS AND STANDARD PRACTICES FOR CONCRETE"; CSA-A23.3 "DESIGN OF CONCRETE STRUCTURES";
- 2. UNLESS NOTED OTHERWISE, MINIMUM CONCRETE COMPRESSIVE STRENGTH AT 28 DAYS SHALL BE AS FOLLOWS:

CAN/CSA-G30.18 "BILLET-STEEL BARS FOR CONCRETE REINFORCEMENT"

- LEA	AN CONCRETE FILL	15 MPa			
	D SLAB	_	(EXPOSURE	CLASS F	- -1)
	OTINGS				
- PIEI	RS, WALLS & CURBS	35 MPa	(EXPOSURE	CLASS (C-1)
	ABS ON GRADE (INTERIOR)				
- SLA	ABS ON GRADE (EXTERIOR)	35 MPa	(EXPOSURE	CLASS (C-1)
- EXT	TERIOR APRONS	35 MPa	(EXPOSURE	CLASS (D-1)

3. MINIMUM CONCRETE COVER TO REINFORCING BARS:

CONCRETE CLEAR COVER (CSA A23.1							
EXPOSURE CONDITION	E	EXPOSURE CLASS					
ZA GOOKE GOILDINION	N	F-1	C-1				
CAST AGAINST AND PERMANENTLY EXPOSED TO EARTH, INCLUDING FOOTINGS AND PILES	75 mm	75 mm	75 mm				
BEAMS, GIRDERS, COLUMNS AND PILES	30 mm (#1)	40 mm	60 mm				
SLABS, WALLS, JOISTS, SHELLS AND FOLDED PLATES	20 mm (#1)	40 mm	60 mm				
RATIO OF COVER TO NOMIMAL BAR DIAMETER (#2)	1.0 (#1)	1.5	2.0				
RATIO OF COVER TO NOMIMAL MAXIMUM AGGREGATE SIZE	1.0 (#1 & #3)	1.5	2.0				

- #1. THIS REFERS ONLY TO CONCRETE THAT WILL BE CONTINUALLY DRY WITHIN THE CONDITIONED SPACE (i.e., MEMBERS ENTIRELY WITHIN THE VAPOUR BARRIER OF THE BUILDING ENVELOPE).
- #2. THE COVER FOR A BUNDLE OF BARS SHALL BE THE SAME AS THAT FOR A SINGLE BAR WITH AN EQUIVALENT AREA.
- #3. THE SPECIFIED COVER FROM SCREEDED SURFACES SHALL BE AT LEAST 1.5 TIMES THE NOMINAL MAXIMUM AGGREGATE SIZE TO REDUCE INTERFERENCE BETWEEN AGGREGATE AND REINFORCEMENT WHERE VARIATIONS IN BAR PLACEMENT RESULT IN A COVER SMALLER THAN
- 4. DETAIL, BEND, PLACE AND SUPPORT REINFORCING STEEL IN CONFORMANCE WITH THE LATEST RSIC MANUAL OF STANDARD PRACTICE, UNLESS NOTED OTHERWISE.
- 5. ALTERNATE 90° HOOKS OF CROSSTIES END FOR END OVER HEIGHT OF ALL MEMBERS IN WHICH CROSSTIES ARE SPECIFIED.
- 6. ALL LAP SPLICES SHALL BE CLASS B TENSION SPLICES. FOR HORIZONTAL REINFORCEMENT THAT WILL BE PLACED IN SUCH A WAY THAT MORE THAN 300 mm OF FRESH CONCRETE IS CAST IN THE MEMBER BELOW THE SPLICE, BAR LOCATION FACTOR (k/1) EQUAL TO 1.3 SHALL BE APPLIED IN DETERMINING CLASS B TENSION SPLICE LENGTH, IN ACCORDANCE WITH APPLICABLE EDITION OF CSA-A23.3.
- 7. PLAIN (UNREINFORCED) CONCRETE EXPOSED TO DEICING CHEMICALS SHALL MEET EXPOSURE CLASS C-2 IN ACCORDANCE WITH APPLICABLE EDITION OF CSA-A23.1.
- 8. REINFORCED CONCRETE EXPOSED TO CHLORIDES SHALL MEET EXPOSURE CLASSIFICATION C-1 IN ACCORDANCE WITH APPLICABLE EDITION OF CSA-A23.1.
- 9. PROVIDE CORROSION INHIBITOR IN ALL CONCRETE OF EXPOSURE CLASS C-1. REFER TO SPECIFICATIONS FOR CORROSION INHIBITOR DOSAGE RATE.
- 10. USE TYPE GU PORTLAND CEMENT FOR ALL CONCRETE, UNLESS NOTED OTHERWISE.
- 11. ALL HORIZONTAL WALL AND GRADE BEAM REINFORCING SHALL BE CONTINUOUS THROUGH
- PIERS. UNLESS NOTED OTHERWISE, SPLICE TOP BARS AT MID-SPAN AND BOTTOM BARS AT SUPPORTS FOR ALL GRADE BEAMS.
- OR WALLS, PROVIDE ADDITIONAL REINFORCING STEEL EQUAL TO THE REINFORCING STEEL DISPLACED BY THE OPENING UNLESS OTHERWISE SHOWN. DISTRIBUTE REINFORCEMENT EQUALLY ON EACH SIDE OF THE OPENING AND EXTENDING THE FULL SPAN LENGTH. 13. NO SLEEVES, PIPES, HOLES OR NOTCHES SHALL BE PLACED IN OR THROUGH WALLS, COLUMNS,

12. WHEREVER OPENINGS OCCUR, INTERRUPTING ONE OR MORE REINFORCING BARS, IN SLABS

- PIERS, BEAMS, GRADE BEAMS, SLABS, FOOTINGS, OR ANY OTHER CONCRETE MEMBER, EXCEPT AS SHOWN ON THE STRUCTURAL DRAWINGS OR APPROVED BY THE ENGINEER.
- 14. DO NOT PLACE CONCRETE FOOTINGS OR ANY OTHER CONCRETE MEMBER UNTIL ALL DESIGNATED REINFORCING STEEL HAS BEEN PLACED AND INSPECTED AND ANY CONDUITS, PIPING OR OTHER EMBEDDED ITEMS ARE INSTALLED AND VERIFIED.
- 15. MAXIMUM WATER-TO-CEMENTING MATERIALS RATIO (w/cm) SHALL BE 0.55, AND MINIMUM 28-DAY COMPRESSIVE STRENGTH SHALL BE 25 MPa FOR ALL CONCRETE FLOOR SLABS (BOTH SLABS ON GRADE AND SLABS ON DECK).

FOUNDATION:

- 1. ALL INT. FOOTINGS SHALL BEAR ON NATIVE MATERIAL OR ENGINEERED FILL WITH MINIMUM SLS BEARING RESISTANCE OF 150 kPa AND MINIMUM ULS BEARING RESISTANCE OF 200 kPa. NOTED OTHERWISE.
- 2. ALL EXT. FOOTINGS SHALL BEAR ON SUITABLE FOUNDING MATERIAL WITH MINIMUM SLS BEARING RESISTANCE OF 150 kPa, MINIMUM ULS BEARING RESISTANCE OF 200 kPa, FRICTION ANGLE OF AT LEAST 35 ° AND MINIMUM FACTORED SLIDING RESISTANCE OF 150 . MAX. ALLOWABLE TOTAL SETTLEMENT TO BE 25 mm. MAX. ALLOWABLE DIFFERENTIAL SETTLEMENT TO BE 25 mm.
- BEARING VALUES AND GEOTECHNICAL INFORMATION ARE BASED ON GEOTECHNICAL REPORT SEE PER BUILDING NOTES IF APPLICABLE
- 4. THE CONTRACTOR SHALL PROTECT SOIL FROM WATER AND FREEZING ADJACENT TO AND BELOW ALL FOOTINGS, GRADE BEAMS AND OTHER CONCRETE POURS WITH MINIMUM 1200 mm SOIL COVER OR EQUIVALENT.
- 5. ALL EXCAVATIONS AND FOUNDING MATERIAL SHALL BE INSPECTED AND APPROVED BY A QUALIFIED SOILS ENGINEER PRIOR TO CONCRETE PLACEMENT.
- 6. THE CONTRACTOR SHALL PROVIDE ALL SHORING WHERE REQUIRED DURING EXCAVATION TO PREVENT CAVE-IN.
- 7. EXCAVATION SHALL NOT EXTEND BELOW A LINE EXTENDING DOWN AND AWAY FROM ANY FOOTING EDGE OR CORNER AT A RATIO OF 7 VERTICAL TO 10 HORIZONTAL.
- 8. ANY OVER EXCAVATION NECESSITATED BY LOCAL SOFT AREAS OR OTHER DELETERIOUS
- 9. FOUNDATION WALL BACKFILL SHALL BE OPSS TYPE 1 GRANULAR 'B' OR APPROVED FREE-DRAINING, IN-SITU MATERIAL COMPACTED, IN LAYERS NOT TO EXCEED 200 mm, TO 98% STANDARD PROCTOR MAXIMUM DRY DENSITY.

CONDITIONS SHALL BE MADE GOOD WITH 15 MPa LEAN CONCRETE FILL.

- 10. BACKFILL TO PROCEED SIMULTANEOUSLY ON BOTH SIDES OF FOUNDATION WALLS UNLESS TEMPORARY SUPPORT IS PROVIDED. DO NOT BACKFILL UNTIL CONCRETE HAS ATTAINED 75% OF ITS SPECIFIED 28-DAY COMPRESSIVE STRENGTH.
- 11. CONSTRUCTION JOINTS AND CONTROL JOINTS IN REINFORCED FOUNDATION WALLS SHALL BE LOCATED AT THE EDGE OF PIERS (WHERE PIERS ARE PRESENT). MAXIMUM SPACING OF CONSTRUCTION JOINTS SHALL BE AS REQUIRED, BUT NOT GREATER THAN 20 m. UNLESS NOTED OTHERWISE. MAXIMUM SPACING OF CONTROL JOINTS SHALL BE 6 m, AND 3 m FROM CORNERS.
- 12. FOUNDATIONS SHALL BE CONSTRUCTED AS SHOWN ON THE DRAWINGS. CONTRACTOR SHALL INCLUDE IN THEIR WORK ALL PROVISIONS, INCLUDING BUT NOT LIMITED TO EXCAVATION AND FORMING, AS REQUIRED TO CONSTRUCT FOUNDATIONS THUS.

SLAB ON GRADE & PAD:

- SEE PLAN FOR SLAB ON GRADE & PAD THICKNESS.
- 2. PLACE SLAB ON GRADE ON MIN. 200 mm OPSS GRANULAR 'A' COMPACTED TO 100% STANDARD PROCTOR MAXIMUM DRY DENSITY.
- 3. PRIOR TO PLACING GRANULAR FILL MATERIALS, PROOF-ROLL EXISTING SUB-GRADE TO IDENTIFY INCONSISTENCIES OR SOFT AREAS. PROCEED WITH GRANULAR PLACEMENT ONLY AFTER THESE AREAS HAVE BEEN REWORKED AND COMPACTED TO THE SATISFACTION OF THE SOILS ENGINEER.
- 4. DO NOT PLACE CONCRETE UNTIL ALL ELECTRICAL, MECHANICAL AND PROCESS CONDUITS. PIPING OR OTHER EMBEDDED SERVICES ARE INSTALLED AND VERIFIED.
- AGREE ON LOCATION OF CONSTRUCTION JOINTS WITH ENGINEER PRIOR TO CONSTRUCTION.
- 6. PROVIDE SAWCUT CONTROL JOINTS AS SHOWN ON PLANS.
- 7. PROVIDE EXTERIOR COLUMN ISOLATION JOINTS AND SAWCUTTING AS PER DETAILS SHOWN.
- 8. PERFORM SAWCUTTING FOR CONTROL JOINTS USING DRY METHOD (SOFF-CUT SAW) AS SOON AS POSSIBLE AFTER CONCRETE PLACEMENT WITHOUT LEAVING TREAD MARKS. DISLODGING AGGREGATE AND BEFORE UNCONTROLLED SHRINKAGE OCCURS. FILL CONTROL JOINTS, AS SPECIFIED, NO SOONER THAN 120 DAYS AFTER CONCRETE PLACEMENT.
- FLOOR FINISH: SEE SPECIFICATIONS.

METAL DECK:

- ALL METAL DECK SHALL BE NEW AND SHALL BE DESIGNED. FABRICATED AND INSTALLED TO CONFORM TO THE REQUIREMENTS OF THE APPLICABLE EDITION OF CAN/CSA-S136 "NORTH AMERICAN SPECIFICATIONS FOR THE DESIGN OF COLD FORMED STEEL STRUCTURAL MEMBERS (USING THE APPENDIX B PROVISIONS APPLICABLE TO CANADA)" AND THE REQUIREMENTS OF THE CANADIAN SHEET STEEL BUILDING INSTITUTE.
- ALL ROOF AND FLOOR DECK SHALL BE DESIGNED AND DETAILED BY A PROFESSIONAL ENGINEER LICENSED TO PRACTICE IN THE PROVINCE OF ONTARIO, AND SHALL BE OF THICKNESS REQUIRED TO SUPPORT ALL LOADS AND EFFECTS SHOWN ON DRAWINGS BUT SHALL NOT BE LESS THAN THAT SHOWN ON DRAWINGS. AFOREMENTIONED DESIGN SHALL INCLUDE APPLICABLE SEISMIC LOADS & EFFECTS. REFER TO SPECIFICATION FOR COATING.
- SPAN DECK UNITS OVER FOUR OR MORE STRUCTURAL SUPPORTS (MINIMUM 3 CONTINUOUS SPANS) FOR INCREASED RIGIDITY.
- 4. DESIGN AND CONNECT METAL EDGE AND CLOSURE STRIPS TO SAFELY RESIST CONSTRUCTION LOADS AND PREVENT THE LOSS OF CONCRETE/GROUT WHEN DECK IS CONCRETED.
- 5. PLACE DECK IN ACCORDANCE WITH MANUFACTURER'S SHOP DRAWINGS. END LAPS SHALL ALWAYS OCCUR OVER SUPPORTS. SIDE LAPS SHALL BE ON HALF CORRUGATION. MINIMUM ROOF DECK END LAP IS 50 mm FOR WELDED ATTACHMENT
- 6. ALL CONNECTIONS OF ROOF DECK TO SUPPORTING STRUCTURE SHALL BE DESIGNED BY A PROFESSIONAL ENGINEER LICENSED TO PRACTICE IN THE PROVINCE OF ONTARIO TO RESIST ALL LOADS AND EFFECTS SHOWN ON DRAWINGS, BUT SHALL NOT BE LESS THAN THAT SHOWN ON DRAWINGS.
- 7. ATTACH DECK UNITS TO TOP OF SUPPORTS BY FUSION WELDS WITH A MINIMUM EFFECTIVE DIAMETER OF 19 mm. MAXIMUM SPACING OF FUSION WELDS AND SIDE LAP BUTTON CLINCH SHALL BE AS FOLLOWS:
- WELDS AT 150 C/C (EACH FLUTE) TRANSVERSE TO SPAN OF DECK AND AROUND PERIMETER.
- LONGITUDINAL WELDS @ 600 C/C - SIDE LAP BUTTON CLINCH @ 300 C/C
- FIELD CUTTING OF DECK UNITS SHALL BE DONE IN WORKMANLIKE MANNER. CUT OPENINGS AND REINFORCE EDGES AS REQUIRED FOR PIPES, DUCTS, ETC. THE MAXIMUM SIZE OF AN UNREINFORCED OPENING IS 150 mm SQUARE OR IN DIAMETER. ROOF OPENINGS LARGER THAN 450 mm WIDE AND FLOOR OPENINGS LARGER THAN 300 mm WIDE SHALL BE SUPPORTED BY STEEL FRAMING.
- 9. DESIGN METAL ROOF DECK FOR MAXIMUM LIVE, SNOW AND RAIN LOAD DEFLECTIONS OF L/360.

MASONRY:

- 1. THE DESIGN AND CONSTRUCTION OF ALL WORK ON THIS PROJECT IS TO CONFORM TO APPLICABLE EDITION OF CSA STANDARDS CSA-S304.1, CSA-A370, CSA-A371, CSA-A179 AND CAN/CSA-G30.18. PROVIDE TYPE S MORTAR IN ACCORDANCE WITH APPLICABLE EDITION OF CSA STANDARD CSA-A179.
- 2. PROVIDE STANDARD, HOLLOW 15 MPa CONCRETE BLOCK UNITS UNLESS NOTED OTHERWISE. AT LOCATIONS WHERE VERTICALLY-REINFORCED MASONRY IS SPECIFIED, PROVIDE ONE ADDITIONAL VERTICAL BAR OF SIZE EQUAL TO DISTRIBUTED VERTICAL REINFORCING, FULL HEIGHT AT EACH SIDE OF CONTROL JOINTS, AND AT CORNERS, INTERSECTIONS, ENDS OF WALLS AND TO EACH SIDE OF ALL OPENINGS. UNLESS NOTED OTHERWISE, PROVIDE 2 ADDITIONAL BARS WHERE OPENING WIDTH IS GREATER THAN 1200 mm. PROVIDE MATCHING DOWELS TO FOOTING, SLAB THICKENING, SLAB ON DECK OR OTHER SUPPORTING STRUCTURE, FOR ALL VERTICAL WALL REINF. (TYP. U/N).
- 3. FOR HIGH-LIFT GROUTING, PROVIDE CLEAN-OUT HOLES IN BOTTOM COURSE AND MINIMUM SLUMP OF 200 mm.
- 4. MASONRY GROUT SHALL BE FINE GROUT, AND SHALL BE PROPORTIONED ACCORDING TO, AND MEET ALL REQUIREMENTS OF APPLICABLE EDITION OF CSA-A179.
- 5. PROVIDE CONTINUOUS, HORIZONTAL, STANDARD LADDER-TYPE HORIZONTAL JOINT REINFORCEMENT @ 400 mm C/C, IN BOTTOM TWO BED JOINTS, TOP TWO BED JOINTS AND FIRST BED JOINT ABOVE AND BELOW ALL WALL OPENINGS. ALL SUCH REINF. SHALL BE SPLICED USING CLASS B TENSION LAP SPLICES (AS DEFINED IN APPLICABLE EDITION OF CSA-S304.1). PREFABRICATED CORNER AND INTERSECTION JOINT REINFORCING PIECES SHALL BE USED. MINIMUM WIRE DIAMETER TO BE 3.65 mm.
- 6. REFER TO ARCHITECTURAL DRAWINGS FOR LOCATION OF ALL MASONRY WALLS.
- 7. PROVIDE VERTICAL REINFORCING IN ALL MASONRY WALLS AS PER TABLE ON SPECIFIC BLD. DRAWING ALL REINFORCED CORES SHALL BE GROUTED SOLID FOR FULL HEIGHT OF WALLS. VERTICALLY-CANTILEVERED WALLS SHALL BE CONSTRUCTED OF SOLID-GROUTED MASONRY.
- PROVIDE VERTICAL REINFORCING AT EACH LATERAL SUPPORT LOCATION (SEE BLD. SPECIFIC DRW.)
- 9. LAP ALL 15M BARS 675 mm MINIMUM. LAP ALL 20M BARS 850 mm MINIMUM.
- 10. UNLESS NOTED OTHERWISE, MINIMUM CLEARANCE OF XX mm SHALL BE PROVIDED BETWEEN MASONRY WALLS AND STEEL COLUMNS, BEAMS, GIRDERS, JOIST AND GIRTS. THIS REQUIREMENT DOES NOT APPLY WHERE MASONRY IS INTENDED (BY DESIGN) TO BEAR ON STEEL MEMBER.
- 11. WHERE POST-INSTALLED ANCHORS ARE INSTALLED IN MASONRY ELEMENTS/MEMBERS, EXISTING REINFORCING STEEL (INCLUDING HORIZONTAL BED JOINT REINFORCING), CAST-INS AND EMBEDDED ITEMS SHALL BE ACCURATELY LOCATED, AND EDGE OF ANCHOR HOLES SHALL BE LOCATED A DISTANCE AWAY FROM EXISTING REINFORCING STEEL (INCLUDING HORIZONTAL BED JOINT REINFORCING), CAST-INS END EMBEDDED ITEM SUCH THAT AT LEAST MINIMUM CONCRETE COVER REQUIREMENTS (SEE MASONRY NOTE #1) ARE MET. EXISTING REINFORCING STEEL (INCLUDING HORIZONTAL BED JOINT REINFORCING), CAST-INS AND EMBEDDED ITEMS SHALL NOT BE DAMAGED ANCHORING ACTIVITIES, INCLUDING DRILLING.
- 12. MORTAR SHALL BE TYPE :S: PREPARED BY PROPORTION SPECIFICATION IN ACCORDANCE WITH CAN/CSA-A179.
- 13. HOLLOW CONCRETE BLOCK MASONRY WITH MORTAR TYPE "S" SHALL HAVE A MINIMUM ULTIMATE COMPRESSIVE STRENGTH OF 12.5 MPa - f'm.
- 14. ALL INTERSECTING MASONRY WALLS TO HAVE MASONRY BOND OR HEAVY DUTY (BLOCK-LOCK) OR EQUIVALENT AT 200mm VERTICALLY MAXIMUM.
- 15. A MINIMUM 50 mm WIDE ISOLATION JOINT SHALL BE PROVIDED AT ALL LOCATIONS WHERE MASONRY WALLS INTERSECT VERTICAL FACES OF CONCRETE STRUCTURE. NO POSITIVE CONNECTION BETWEEN MASONRY MASONRY WALLS AND VERTICAL FACES OF CONCRETE STRUCTURE SHALL BE MADE.
- 16. CONCRETE AND STEEL BEAMS BEARING ON MASONRY WALLS SHALL HAVE A MINIMUM BEARING OF 200mm UNLESS OTHERWISE NOTED ON PLAN.
- 17. PROVIDE 15M DOWELS WITH 150 mm MIN. EMBEDMENT TO THE EXISTING SLAB TO MATCH ALL VERTICAL REINFORCING, UNLESS NOTED OTHERWISE. SCAN EXISTING SLAB PRIOR TO DOWEL INSTALLATION.
- 18. PROVIDE LINTELS OVER ALL OPENINGS AND RECESSES FOR MECHANICAL AND ELECTRICAL TRADES AS SPECIFIED ON PLANS. SEE ARCHITECTURAL AND MECHANICAL DRAWINGS FOR LOCATIONS AND SIZES OF OPENINGS AND RECESSES.
- 19. PROVIDE VERTICAL REINFORCEMENT IN ALL NON-LOAD BEARING CMU WALLS AS FOLLOWS IN ADDITION TO THAT NOTED IN (2):

WALL THK. MAX HEIGHT. REINFORCEMENT. 140mm 4200mm 15M@600 5500mm 15M@600 190mm 6000mm 15M@600 240mm

CLIENT CITY OF TORONTO Corporate Real Estate Management Project Management Office Metro Hall Toronto, ON M5V 3C6

COPYRIGHT This drawing has been prepared solely for the intended use, thus any reproduction or distribution for any purpose other than authorized by Arcadis is forbidden. Written dimensions shall have precedence over scaled dimensions. Contractors shall verify and be responsible for all dimensions and conditions on the job, and Arcadis shall be informed of any variations from the dimensions and conditions shown on the drawing. Shop drawings shall be submitted to Arcadis for general conformance before proceeding with fabrication.

Arcadis Professional Services (Canada) Inc.

ISSUES						
No.	DESCRIPTION	DATE				
Α	50% SUBMISSION	2022-04-27				
В	90% SUBMISSION	2022-07-29				
С	ISSUED FOR PERMIT	2022-07-29				
D	ISSUED FOR TENDER	2022-12-09				
Е	ISSUED FOR TENDER	2025-04-11				

CONSULTANTS

SEAL

PRIME CONSULTANT



100 - 175 Galaxy Blvd, Toronto, ON M9W 0C9, Canada tel 416 679 1930 www.arcadis.com

PROJECT TITLE CITY OF TORONTO **ACCESSIBILITY UPGRADES**

PROJECT ADDRESS

DRAWN BY:

PROJECT NO: 9119- 19- 0162 / Arcadis 30279056

G. POULOU M. FAYAZI PROJECT MGR APPROVED BY: N. FRISCIC K. ANGER SHEET TITLE

STRUCTURAL - GENERAL NOTES

CHECKED BY:

SHEET NUMBER G03-GAL-G2000

REINFORCING STEEL

- 1 ALL REINFORCING STEEL SHALL CONFORM TO CAN/CSA-G30.18-M-2009 (R2014), GRADE
- 2 MINIMUM CLEAR SPACING BETWEEN PARALLEL REINFORCING BARS SHALL BE 1.4 TIMES THE BAR DIAMETER, 1.4 TIMES THE MAX. AGGREGATE SIZE OR 30mm WHICHEVER IS GREATER. PROVIDE 75mm MINIMUM LAPPED REBAR CLEARANCE FOR CONCRETE VIBRATOR ACCESS.
- DEVELOPMENT LENGTHS AND LAP SPLICES SHALL BE IN ACCORDANCE WITH THE REINFORCING STEEL INSTITUTE OF CANADA, MANUAL OF STANDARD PRACTICE UNLESS INDICATED OTHERWISE. ALL LAP SPLICES SHALL BE CLASS 'B' TENSION LAP SPLICES AND CLASS 'B' TENSION LAP SPLICES SHALL BE PROVIDED FOR ALL SHRINKAGE AND TEMPERATURE BARS. WHERE TWO BARS OF DIFFERENT DIAMETERS ARE LAPPED, PROVIDE CLASS 'B' TENSION LAP LENGTH CORRESPONDING TO THE SMALLER BAR BUT NO LESS THAN FULL TENSION DEVELOPMENT LENGTH OF THE LARGER BAR.
- 4 PROVIDE EMBEDMENT LENGTH FOR FULL TENSION DEVELOPMENT IN ACCORDANCE WITH CSA A23.3
- 5 DEVELOPMENT LENGTH AND SPLICE LENGTH FOR FY = 400MPa AND F'C=35MPa TO BE AS PER TABLE BELOW, UNLESS OTHERWISE SHOWN ON DRAWINGS.

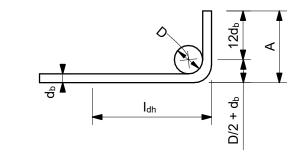
	fc' = 35MF	Pa	fy = 400M	Pa			
		TENSIO	COMPRESSION STEEL				
BAR SIZE	HORIZONTAL TO	P BARS*	ALL OTHER E	BARS**	COMPRESSION STEEL		
	DEVELOPMENT	SPLICES	DEVELOPMENT	SPLICES	DEVELOPMENT	LAP SPLICES	
(mm)							
()	(mm)	(mm)	(mm)	(mm)	(mm)	(mm)	
10	360	470	280	370	200	330	
15	510	670	390	510	290	470	
20	620	810	480	630	350	590	
25	1000	1300	770	1010	450	740	
30	1190	1550	910	1190	530	880	
35	1420	1850	1090	1420	630	1050	
45	-	-	-	-	800	-	

REFERENCE: CAN/CSA A23.3-14

- db= MAX. OF NORMAL AND ACTUAL BAR DIAMETER
- * HORIZONTAL TOP BARS WITH MORE THAN 300mm OF FRESH CONCRETE POURED BELOW
- THE BARS. AND WALL HORIZONTAL REINFORCEMENT. ** HORIZONTAL BARS WITH NOT MORE THAN 300mm OF FRESH CONCRETE POURED BELOW
- THE BARS, VERTICAL BARS.
- 6 STANDARD 90° HOOK TO CONFORM TO A23.3 AND THE FOLLOWING TABLE, WHICHEVER IS MORE STRINGENT, UNLESS OTHERWISE SHOWN ON DRAWINGS.

STANDARD 90° HOOK DIMENSION

fc' = 35	MРа	fy = 400MPa		
BAR SIZE	D***	Α	I _{dh} ****	
d _b				
(mm)	(mm)	(mm)	(mm)	
10M	70	190	150	
15M	100	260	190	
20M	120	320	240	
25M	150	410	300	
30M	250	520	360	
35M	300	620	430	



- 90° HOOK SEE A23.3
- *** SEE A23.1, TABLE 16 **** SEE A23.3, §12.5.1, §12.5.3 (b) = $0.7x100d_b$ / fc^{0.5} > 150 OR 8 d_b.

STRUCTURAL STEEL:

- 1. THE DESIGN AND CONSTRUCTION OF ALL WORK IN THIS PROJECT SHALL CONFORM TO THE APPLICABLE EDITION OF CAN/CSA-S16.
- 2. ALL SHOP CONNECTIONS SHALL BE WELDED. ALL FIELD CONNECTIONS SHALL BE WELDED OR BOLTED USING HIGH TENSILE-STRENGTH BOLTS, BEARING TYPE. WHERE APPLICABLE, AND UNLESS NOTED OTHERWISE, CONNECTIONS SHALL BE CISC DOUBLE ANGLE BEAM CONNECTIONS FOR A325 BOLTS AND E49XX FILLET WELDS, MINIMUM SIZE OF BOLTS - M20 DIAMETER.
- 3. ALL WELDING SHALL BE CARRIED OUT IN ACCORDANCE WITH APPLICABLE EDITION OF FOLLOWING CSA STANDARDS:
- W47.1 FOR QUALIFICATIONS OF WELDERS
- W48.1 TO W48.7 FOR ELECTRODES - W59 FOR DESIGN AND WORKMANSHIP
- 4. ALL COLUMN ENDS SHALL BE SAWCUT AND WELDED TO BASE/CAP PLATES.
- 5. ALL COLUMNS TO HAVE ANGLES AT TOP TO SUPPORT STEEL DECK WHERE REQUIRED.
- 6. BRACING MEMBERS SHALL BE CONNECTED FOR THE FOLLOWING (WHICHEVER IS LARGER): - 50% OF THE NOMINAL TENSION CAPACITY OF THE MEMBER BASED ON GROSS AREA
- FORCES AS SHOWN ON THE DRAWINGS - A MINIMUM OF TWO BOLTS
- 7. FOR DOUBLE-ANGLE BRACING (E.G. CROSS-BRACING), ANGLES SHALL HAVE INTERCONNECTING BATTENS AND/OR SPACERS SUCH THAT SLENDERNESS RATIO OF INDIVIDUAL ANGLES (BASED ON LEAST RADIUS OF GYRATION OF INDIVIDUAL ANGLES) DOES NOT EXCEED SLENDERNESS RATIO OF BUILT-UP (DOUBLE-ANGLE) MEMBER.
- 8. THE CONTRACTOR SHALL SUPPLY, INSTALL, MAINTAIN AND REMOVE ANY TEMPORARY BRACING REQUIRED DURING CONSTRUCTION.
- 9. FORCES ARE DESIGNATED BY (+) FOR TENSION AND (-) FOR COMPRESSION.
- 10. CONNECTIONS FOR BEAMS, GIRDERS AND JOISTS SUBJECT TO AXIAL FORCES SHALL BE DESIGNED FOR THE AXIAL FORCES IN ADDITION TO THE SHEAR FORCES, MOMENT FORCES/EFFECTS AND TORSION FORCES/EFFECTS. FORCES INDICATED ARE FACTORED AND IN kN. MOMENTS AND TORSIONS INDICATED ARE FACTORED AND IN kN-m.
- 11. ALL EXTERIOR STEEL, AND STEEL THAT IS NOT IN A TEMPERATURE AND HUMIDITY CONTROLLED ENVIRONMENT, SHALL BE HOT-DIPPED GALVANIZED (BOTH STRUCTURAL STEEL AND MISCELLANEOUS STEEL). THIS SHALL INCLUDE NUTS, BOLTS, WASHERS, BASE PLATES, LEVELING PLATES, ANCHOR BOLTS AND ANCHORS.
- 12. FILLER BEAMS AND JOISTS SHALL BE PLACED EQUALLY BETWEEN ESTABLISHED DIMENSIONS, UNLESS NOTED OTHERWISE.
- 13. PROVIDE WELDED STIFFENER PLATES ON BOTH SIDES OF THE WEB OF BEAMS AND GIRDERS AT POINTS OF CONCENTRATED LOAD, INCLUDING BEAMS AND GIRDERS SUPPORTING COLUMNS OR RUNNING OVER TOPS OF COLUMNS. MINIMUM STIFFENER PLATE THICKNESS SHALL BE 10 mm OR FLANGE THICKNESS OF COLUMNS ABOVE OR BELOW, WHICHEVER IS GREATER. MINIMUM SIZE OF WELD SHALL BE 5 mm DOUBLE FILLET WELD, OR SHALL BE SUFFICIENT TO DEVELOP THE FULL STRENGTH OF THE STIFFENER, WHICHEVER IS GREATER.
- 14. FOR LOCATIONS OF DOOR FRAMES, WALL OPENINGS, ROOF AND FLOOR OPENINGS, ETC., AND RELATED DETAILS, SEE ARCHITECTURAL, MECHANICAL, ELECTRICAL, PROCESS & CIVIL DRAWINGS.
- SHOWN ON PLANS DENOTES AXIAL LOADS ALONG BEAMS AND GIRDERS DUE TO WIND OR EARTHQUAKE LOADS. DESIGN BEAM-TO-BEAM, BEAM-TO-GIRDER AND GIRDER-TO-GIRDER CONNECTIONS, AS WELL AS BEAM-TO-COLUMN AND GIRDER-TO-COLUMN CONNECTIONS FOR THESE LOADS IN COMBINATION WITH APPLICABLE GRAVITY LOADS.
- 16. PERIMETER ROOF ANGLE SHALL BE CONTINUOUS AND BUTT WELDED TOGETHER AT JOINTS. ENSURE CONNECTION OF PERIMETER ANGLE TO SUPPORTING STRUCTURE IS SUFFICIENT TO RESIST MAXIMUM UNIT SHEAR FROM DECK DIAPHRAGM. REFER TO ROOF-DIAPHRAGM SHEAR DIAGRAM ON DRAWINGS
- 17. ALL WELDABLE REINFORCING STEEL ANCHORS SHALL BE WELDED TO BASE PLATES/BEARING PLATES TO FULLY DEVELOP BARS IN TENSION.
- 18. REFER TO SPECIFICATIONS FOR BEAM AND GIRDER CAMBER REQUIREMENTS.

ABBREVIATIONS:

ABBREVIATIONS.						
2L	two angles	HP	high point			
AB	anchor bolt	HS	high strength			
ADD	addendum	ID	inside diameter			
ADJ	adjacent	l iE	invert elevation			
AFF	above finished floor	iF	inside face			
AHU	air handling unit	IN	inches			
ALT	alternate	INCL	include			
ANC	anchor	INFO	information			
APPROX	approximate	JT	joint			
ARCH	architectural	kN	kilonewton			
ASTM	American Society	kNm	kilonewton meter			
D /D	for Testing and Materials	kPa	kilopascal			
B/B	back to back	L	length			
BC BET	bottom chord between	LB LG	pound long			
BLDG	building	LG	live load			
BLK	block	LLBB	long legs back-to-back			
BM	beam	LLH	long leg horizontal			
BOF	bottom of footing	LLV	long leg vertical			
BOS	bottom of steel	LO	louver opening			
BOT	bottom	LP	low point			
BRCG	bracing	LS	louver sill			
BRG	bearing	m	metre			
BRKT	bracket	MACH	machine			
BSMT	basement	MAX	maximum			
CA	column above	MECH	mechanical			
CB C/C	column below center to center	MEZZ MFR	mezzanine manufacturer			
CERT	center to center certified	MIN	manufacturer minimum			
CHKD PL	checkered plate	MISC	miscellaneous			
CIP	cast in place	mm	millimetre			
CJ	construction joint	MT	metric ton			
CL	centerline	NIC	not in contract			
CLJ	control joint	NO	number			
CLR	clear	NTS	not to scale			
COL	column	0/0	out to out			
CONC	concrete	OPNG	opening 			
CONN CONSTR	connection	OPP PC	opposite			
CONSTR	construction continuous)	PEN	piece penetration			
CONTR	contractor	PL	plate			
CSA	Canadian Standards Association	PROJ	projection			
CT	cooling tower	PSF	pounds per square foot			
CTR	center	PSI	pounds per square inch			
C/W	complete with	R	radius			
DET DIA	detail diameter	RCB REF	reinforced concrete beam reference			
DIAG	diagonal	REINF	reinforcement			
DIM	dimension	REMV	removable			
DL	dead load	REQD	required			
DO	door opening	RR	railroad			
DWG	drawing	R/W	reinforced with			
DWL	dowel	SCH	schedule			
EA	each	SECT	section			
EF	each face	SIM	similar			
EL ELEC	elevation electrical	SOG SP	slab on grade			
EMB	embedment	SPEC	space specifications			
EQ	equal	SQ	square			
EQPT	equipment	SSC	structural steel contract			
EW	each way	STAGG	staggered			
EXP	expansion	STD	standard			
EX	existing	STIFF	stiffener			
EXT	exterior	STL	steel			
FDNC	foundation	STRU	structural			
FDNC FIN	foundation contract finish	SYM t	symmetrical thickness			
FL	floor		tread			
FLG	flange	T&B	top and bottom			
FT	feet	TC	top chord			
FTG	footing	TEMP	temperature			
FUT	future	THK	thick			
GA	gauge	TL	total load			
GC	general contract	TOF	top of footing			
GALV	galvanized	TOS	top of steel			
GENL GOL	general gauge outstanding leg	TYP UON	typical unless otherwise noted			
GR	grade	VERT	vertical			
GRT	grating	VIF	vertical vertical inside face			
Н	high	VOF	vertical outside face			
HEF	horizontal each face	W	width (wide)			
HGR	hanger	W/	with			
HGT	height	W/O	without			
HH	hooked-hooked	WP WPL	working point			
HIF HOF	horizontal inside face horizontal outside face	WPL WS	wall plate water stop			
HORIZ	horizontal	WT	water stop weight			
		WWF	welded wire fabric			

CLIENT CITY OF TORONTO Project Management Office Metro Hall Toronto, ON

COPYRIGHT This drawing has been prepared solely for the intended use, thus any reproduction or distribution for any purpose other than authorized by Arcadis is forbidden.

Written dimensions shall have precedence over scaled dimensions. Contractors shall verify and be responsible for all dimensions and conditions on the job, and Arcadis shall be informed of any variations from the dimensions and conditions shown on the drawing. Shop drawings shall be submitted to Arcadis for general conformance before proceeding with fabrication.

M5V 3C6

Arcadis Professional Services (Canada) Inc.

ISSUES DESCRIPTION DATE A 50% SUBMISSION 2022-04-27 B 90% SUBMISSION 2022-07-29 C ISSUED FOR PERMIT 2022-07-29 2022-12-09 D ISSUED FOR TENDER E ISSUED FOR TENDER 2025-04-11

CONSULTANTS

PRIME CONSULTANT



100 - 175 Galaxy Blvd, Toronto, ON M9W 0C9, Canada tel 416 679 1930

PROJECT TITLE CITY OF TORONTO **ACCESSIBILITY UPGRADES**

PROJECT ADDRESS

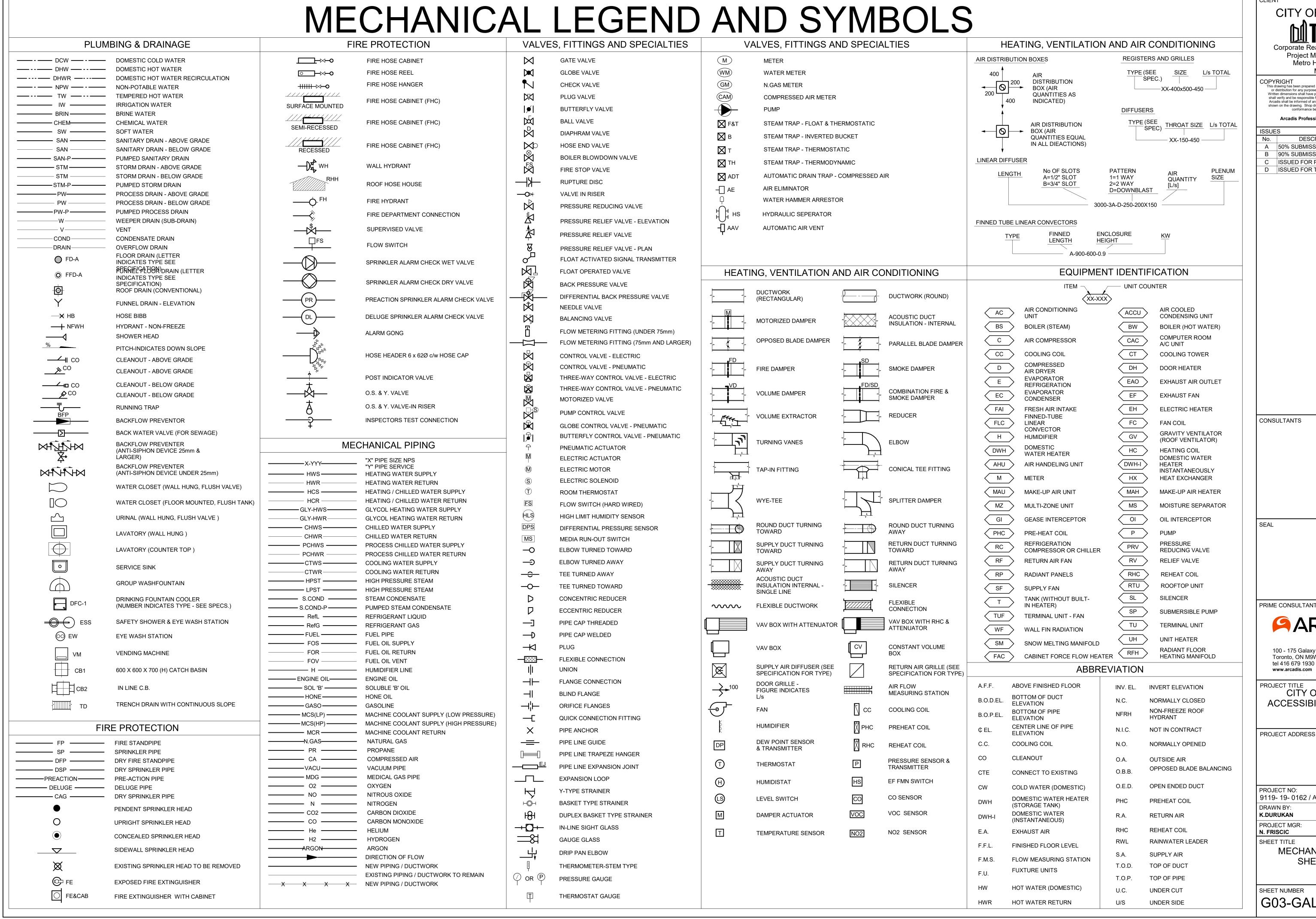
www.arcadis.com

PROJECT NO: 9119- 19- 0162 / Arcadis 30279056 DRAWN BY: CHECKED BY: G. POULOU M. FAYAZI

PROJECT MGR APPROVED BY: N. FRISCIC K. ANGER SHEET TITLE STRUCTURAL - GENERAL NOTES, SYMBOLS &

ABBREVIATIONS

SHEET NUMBER G03-GAL-G2002 E



CITY OF TORONTO Corporate Real Estate Management Project Management Office Metro Hall Toronto, ON M5V 3C6 COPYRIGHT This drawing has been prepared solely for the intended use, thus any reproduction or distribution for any purpose other than authorized by Arcadis is forbidden. Arcadis shall be informed of any variations from the dimensions and conditions shown on the drawing. Shop drawings shall be submitted to Arcadis for general

DESCRIPTION A 50% SUBMISSION 2022-04-27 2022-07-29 B 90% SUBMISSION ISSUED FOR PERMIT 2022-07-29 D ISSUED FOR TENDER 2025-04-11

Arcadis Professional Services (Canada) Inc.

PRIME CONSULTANT ARCADIS 100 - 175 Galaxy Blvd, Toronto, ON M9W 0C9, Canada

CITY OF TORONTO ACCESSIBILITY UPGRADES

PROJECT ADDRESS

PROJECT NO:

9119- 19- 0162 / Arcadis 30279056 DRAWN BY: **K.DURUKAN** PROJECT MGR N. FRISCIC S. LIU

MECHANICAL LEGEND SHEET 1 OF 2

CHECKED BY:

APPROVED BY:

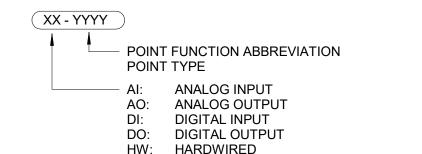
B.LIAO

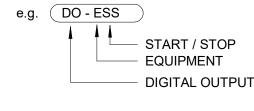
SHEET NUMBER G03-GAL-G3001 D

CONTROLS POINT FUNCTION ABBREVIATION

	FIRST LETTER		SECOND LETTER		THIRD LETTER		FOURTH LETTER
Α	AIR	А	H-O-A STATUS	Н	HIGH	Н	HIGH
С	COMPRESSED GAD	С	CLOSE	L	LOW	L	LOW
D	DAMPER	E	VOLTAGE	X	TRASMITTER		
E	EQUIPMENT	F	FIRE (ALARM) SMOKE	Z	INDICATING TRANSMITTER		
G	NATURAL GAS	FL	FLOW	D	DIFFERENTIAL		
L	LIQUID	Н	HUMIDITY				
S	STEAM	I	CURRENT				
V	VALVE	L	LEVEL				
М	MISCELLANEOUS	0	OPEN				
		OL	OVERLOAD				
		OR	OVERRIDE				
		Р	PRESSURE				
		SS	START / STOP				
		ST	STATUS				
		Т	TEMPERATURE				
		V	VELOCITY / SPEED				
		WT	WINDING TEMPERATURE				
		X	POSITION				
		Y	SERIAL COMM'S				

BMS POINT NOTE: IF AN INSTRUMENT IS NOT DESIGNATED AS A TRANSMITTER "X" OR AN INDICATING TRANSMITTER "Z", IT IS A SENSOR OR SWITCH, DEPENDING ON POINT TYPE.





GENERAL NOTES

FOR ROOF OPENING AND ROOF CURB DETAILS SEE ARCHITECTURAL DRAWINGS.

SC: SERIAL COMMINICATION

- ALL FRESH AIR OR EXHAUST AIR LOUVRES IN BUILDING WALLS BY GENERAL TRADES UNLESS OTHERWISE NOTED. FOR DETAILS SEE ARCHITECTURAL DRAWINGS.
- ALL STORM COLLAR FLASHINGS BY MECHANICAL FOR DETAILS OF FLASHINGS SEE ARCHITECTURAL DRAWINGS.
- THE CONTRACTOR SHALL VERIFY ALL CONDITIONS AND MEASUREMENTS AT THE SITE AND REPORT TO THE OWNER'S REPRESENTATIVE ANY DISCREPANCIES OR UNSATISFACTORY CONDITIONS WHICH MAY ADVERSELY AFFECT THE PROPER COMPLETION OF THE WORK.
- DIMENSIONS SHOWN ARE FOR PREFERRED LOCATION AND GENERAL ARRANGEMENT OF MECHANICAL SYSTEMS. IT SHALL REMAIN THE CONTRACTORS RESPONSIBILITY TO ENSURE OVERALL COORDINATION OF HIS WORK WITH OTHER TRADES. SHOULD DEVIATION FROM LOCATIONS SHOWN ON DRAWINGS BECOME NECESSARY DUE TO CONFLICTS WITH OTHER
- TRADES OR LOCAL PROBLEMS THEY MUST BE BROUGHT TO THE ATTENTION OF THE OWNER'S REPRESENTATIVE FOR APPROVAL PRIOR TO PROCEEDING WITH WORK. THIS IS THE STANDARD SHEET FORM NOT ALL ITEMS ARE ASSOCIATED WITH THIS PROJECT.
- ALL EXISTING SERVICES TO REMAIN UNLESS NOTED OTHERWISE.
- ALL SYSTEMS TO REMAIN FUNCTIONAL UNLESS PERMISSION FOR SHUTDOWN IS GRANTED BY THE OWNER.

GENERAL NOTES: PLUMBING & DRAINAGE

- ALL SANITARY DRAINS NPS 4 SIZE & LARGER SHALL SLOPE AT 1.0%, ALL SANITARY DRAINS NPS 3 & SMALLER SHALL SLOPE AT 2%.
- ALL PLUMBING, DRAINAGE & VENTING SHALL BE IN CONFORMANCE WITH PART 7 OF THE O.B.C. AND IS THE RESPONSIBILITY OF THE PLUMBING CONTRACTOR.
- ALL VENTING AND TRAP SEAL PRIMER NOT SHOWN BUT REQUIRED, SHALL BE BY PLUMBING CONTRACTOR. ALL DOMESTIC COLD AND HOT WATER PIPING SHALL BE THERMALLY INSULATED.
- ALL ABOVE GROUND HORIZONTAL RAIN WATER LEADER AND STORM DRAIN SHALL BE THERMALLY INSULATED.

GENERAL NOTES: FIRE PROTECTION

- ALL MATERIAL SHALL BE UNDERWRITER'S LABORATORIES OF CANADA (ULC) LISTED AND SHALL COMPLY WITH THE OWNER'S INSURER'S STANDARDS AND REQUIREMENTS AND LOCAL
- FIRE PROTECTION CONTRACTOR TO COORDINATE ON SITE WITH OTHER TRADES BEFORE ANY WORK IS DONE. ANY SERVICE RELOCATION DUE TO INSUFFICIENT COORDINATION TO BE DONE AT NO
- EXTRA COST TO THE OWNER. BEFORE PROCEEDING WITH WORK, DUCTWORK, PIPING AND ELECTRICAL DRAWINGS TO BE STUDIED BY FIRE PROTECTION CONTRACTOR. SHOP DRAWINGS TO REFLECT COORDINATED ELEVATIONS. REFER TO MECHANICAL AND ELECTRICAL DRAWINGS FOR SIZE AND LOCATION OF DUCTWORK, PIPING, AND LIGHTING FIXTURES, ETC.
- DETAILED FIRE PROTECTION DESIGN SHOP DRAWINGS TO BE STAMPED BY PROFESSIONAL ENGINEER LICENSED IN ONTARIO AND TO BE SUBMITTED TO CONSULTANT AND AUTHORITY HAVING
- JURISDICTION FOR REVIEW.
- PROVIDE TYPE ABC FIRE EXTINGUISHERS AS PER ONTARIO FIRE CODE. FINAL LOCATION TO BE COORDINATED ON FIELD. FIRE PROTECTION CONTRACTOR TO PROVIDE PIPE HANGERS AS PER NFPA 13.
- FIRE PROTECTION SYSTEM SHALL BE SUPPLIED AND INSTALLED IN ACCORDANCE WITH THE LATEST EDITION OF NFPA 13.
- CONTRACTOR TO CONDUCT FLOW TEST AND USE THE RESULTS FOR HYDRAULIC CALCULATIONS. HYDRAULIC CALCULATION SHALL START AT FIRE MAIN BUILDING CONNECTION. MAXIMUM SYSTEM PRESSURE TO BE 35KPA (5 PSI) LESS THAN THE PRESSURE TEST RESULT AT REQUIRED FLOW
- RATE, TO ACCOUNT FOR FUTURE FLUCTUATION IN WATER SUPPLY PRESSURE. PIPE DIMENSIONS TO BE DETERMINED BY THE RESULTS OF HYDRAULIC CALCULATION.
- SPRINKLER SYSTEMS TO BE HYDRAULICALLY DESIGNED TO DELIVER THE DENSITIES OVER THE MOST REMOTE AREA AS LISTED IN THE SCHEDULE
- SPRINKLER COVERAGES INDICATED ARE TO BE CONFIRMED BY FIRE PROTECTION CONTRACTOR. PROVIDE SPRINKLER PROTECTION UNDER ALL PLATFORMS INCLUDING BUT NOT LIMITED TO CONVEYORS, STAIRS, CATWALKS, SHELVING PLATFORMS, OVERHEAD DOORS, MEZZANINES, DUCTS OR
- ANY OBSTRUCTIONS WIDER THAN 1200MM. SPRINKLER SHOWN ARE FOR COORDINATION PURPOSE ONLY. FINAL LOCATION OF THE SPRINKLERS TO BE DETERMINED BY FIRE PROTECTION CONTRACTOR BASED ON HYDRAULIC CALCULATIONS.
- USE UPRIGHT SPRINKLER IN SPACE WITHOUT CEILING.
- LOCATE SPRINKLER HEADS IN THE CENTRE OF CEILING TILES.
- SPRINKLER HEAD LOCATION TO BE COORDINATED WITH ARCHITECT PRIOR TO SHOP DRAWING PRODUCTION. PIPING AND SPRINKLER HEADS MARKED FOR DEMOLITION TO BE REMOVED AND DISPOSED OF FROM SITE UNLESS OTHERWISE NOTED.
- REFER TO EXISTING SHOP DRAWINGS. ALL EXISTING SPRINKLERS TO BE ADJUSTED TO SUIT NEW BUILDING LAYOUT IN ACCORDANCE WITH NFPA 13.
- PROVIDE FIRE WATCH DURING SHUT DOWN.

GENERAL NOTES: HVAC

- ALL DUCTWORK TO BE INSTALLED TO LOW-PRESSURE DUCTWORK TO S.M.A.C.N.A. STANDARDS.
- DUCTWORK: FABRICATED OF PRIME QUALITY GALVANIZED STEEL SHEETS WITH Z275 (G90) DESIGNATION ZINC COATING TO ASTM A653/A653M ALL DUCTWORK C/W SEAL CLASS 'A' AS PER S.M.A.C.N.A. STANDARDS.
- ALL EXHAUST DUCTWORK SHALL BE THERMALLY INSULATED FOR 1500mm BEFORE EXITING THE BUILDING ENVELOPE.
- ALL FLEXIBLE DUCT TO BE MAXIMUM 3000MM LONG AND INSULATED. ALL SUPPLY AIR DUCTWORK INSIDE CEILING SPACE SHALL BE THERMALLY INSULATED.
- ALL REFRIGERANT LINES SHALL BE THERMALLY INSULATED. ALL CONDENSATE DRAIN SHALL BE THERMALLY INSULATED.
- ALL CONTROL WIRING SHALL BE FT-6 RATED.

CLIENT CITY OF TORONTO Corporate Real Estate Management Project Management Office Metro Hall Toronto, ON M5V 3C6

COPYRIGHT This drawing has been prepared solely for the intended use, thus any reproduction or distribution for any purpose other than authorized by Arcadis is forbidden. Written dimensions shall have precedence over scaled dimensions. Contractors shall verify and be responsible for all dimensions and conditions on the job, and Arcadis shall be informed of any variations from the dimensions and conditions shown on the drawing. Shop drawings shall be submitted to Arcadis for general conformance before proceeding with fabrication.

Arcadis Professional Services (Canada) Inc.

ISSUES					
No.	DESCRIPTION	DATE			
Α	50% SUBMISSION	2022-04-27			
В	90% SUBMISSION	2022-07-29			
С	ISSUED FOR PERMIT	2022-07-29			
D	ISSUED FOR TENDER	2025-04-11			
	•				

CONSULTANTS

SEAL

PRIME CONSULTANT



100 - 175 Galaxy Blvd, Toronto, ON M9W 0C9, Canada tel 416 679 1930 www.arcadis.com

PROJECT TITLE CITY OF TORONTO ACCESSIBILITY UPGRADES

PROJECT ADDRESS

PROJECT NO: 9119- 19- 0162 / Arcadis 30279056 DRAWN BY: CHECKED BY: K.DURUKAN **B.LIAO**

PROJECT MGR: N. FRISCIC SHEET TITLE

MECHANICAL LEGEND SHEET 2 OF 2

APPROVED BY:

S. LIU

SHEET NUMBER G03-GAL-G3002 D

SYMBOL	DESCRIPTION	SYMBOL	DESCRIPTION	SYMBOL	DESCRIPTION	SYMBOL	DESCRIPTION	SYMBOL	DESCRIPTION
	GENERAL				HEAT TRACING				
	NORTH ARROW		COMBINATION MAGNETIC STARTER		DIRECT CONNECTION TO HEAT TRACING:		CCTV		PUBLIC ADDRESS & INTERCOM
	ARROW INDICATES PROJECT NORTH		MAGNETIC STARTER	HT-STORM	I — HEAT TERACING II — PIPE SYSTEM ID STORM		INDOOR PTZ CAMERA	p K	INTERCOM
		□ \$M	MANUAL STARTER HORSEPOWER RATED MOTOR TOGGLE SWITCH		SANITARY TPL: TRAP SEAL PRIMER	→	INDOOR FIXED CAMERA		C — AUDIO E — EMERGENCY CALL H — HANDSET
N# E-###	NOTE REFERENCE TAG N# — DENOTES NOTE NUMBER E-### — DENOTES DRAWING NUMBER	\$HOA	HORSEPOWER RATED MOTOR HAND/OFF/AUTO SWITCH		DCW: DOMESTIC COLD WATER		OUTDOOR/WALL/ROOF MOUNTED PTZ CAMERA		P — PANEL S — SERVER
	BURIED GROUNDING CONDUCTOR		DISCONNECT SWITCH - NON-FUSIBLE	T _{HT}	HEAT TRACING THERMOSTAT	→	OUTDOOR/WALL/ROOF MOUNTED FIXED CAMERA		V - VIDEO
	LIGHTNING GROUND CONDUCTOR	E	FUSED DISCONNECT SWITCH		HEAT TRACING IN LINE TEMPERATURE SENSOR	→	OUTDOOR FIXED CAMERA POLE MOUNTED		A — AUDIO SIREN & STROBE D — WITH IMAGE DISPLAY E — ELEVATOR
©	GROUND ROD C/W INSPECTION CAN	MD	MOTORIZED DAMPER				OUTDOOR PTZ CAMERA POLE MOUNTED		F — FURNITURE MTD M — MAINTENANCE
■ ×	GROUNDING CONDUCTOR CONNECTION	СР	CONTROL PANEL		<u>LIGHTING</u>		COTDOOK 1 12 CAMILINA TOLL MICONTED	S	S — COMMUNICATION STATUS INDICATOR PA SPEAKER
	AIR TERMINAL (LIGHTNING ROD)	0	JUNCTION BOX	L01	TYPICAL LUMINAIRE NOMENCLATURE: LO1 — DENOTES LUMINAIRE TYPE L2B1—28.1 — DENOTES CIRCUIT NUMBER	⊗ _{6m,A}	STEEL POLE BASE MOUNTED		HORN/CONE SPEAKER
	CONDUCTOR DOWN TO BUILDING GROUND LOOP	M	MOTOR	L2B1-28.1	L2B1 — DENOTES PANELBOARD (REFER TO POWER AND CONTROL)	0111,74	6m — DENOTES POLE HEIGHT A — DENOTES POLE BASE TYPE	P ZA	ZA — DENOTES ZONE A
	DIRECT BURIED CONDUIT(S) OR CABLE(S)	0	BLANK JUNCTION BOX		28 — DENOTES CIRCUIT NUMBER .1 — DENOTES CONTROL NUMBER		A — 900mm HIGH CONCRETE BASE, NOT HINGED B — 300mm HIGH CONCRETE BASE, HINGED	A	AMPLIFIER STATES
	CONCRETE ENCASED CONDUIT(S)	TBS	TERMINAL BOX WITH TERMINAL STRIPS	0	CEILING OR PENDANT MOUNTED LUMINAIRE	RP2	REMOTE PANEL RP2 DENOTES REMOTE PANEL NO.2	ED	END OF LINE DEVICE
	EXPOSED CONDUIT OR CABLE		BASEBOARD HEATING UNIT	오	WALL MOUNTED LUMINAIRE	VD 2	CLOSED CIRCUIT TELEVISION VIDEO DISPLAY 2 DENOTES MONITOR TYPE		FIRE ALARM
o	CONDUIT OR CABLE TURNING UP	СН	ELECTRIC CONVECTION HEATER	O P01	POLE MOUNTED LUMINAIRE PO1—LUMINAIRE TYPE		2 DENOTES MONITOR THE		FIRE ALARM CONTROL PANEL
	CONDUIT OR CABLE TURNING DOWN	FF	ELECTRIC FORCE—FLOW HEATER				<u>SECURITY</u>	ANN	REMOTE ANNUNCIATOR PANEL
>	SLOPE — ARROW INDICATES DOWNWARD SLOPE		DOOR CONTROL PANEL	OR 🔲	CEILING, PENDANT OR WALL MOUNTED LUMINAIRE		SECURITY CONTROL PANEL	AZ-##	FIRE ALARM ZONE NUMBER
МН	MANHOLE		DOCK LEVELER	\$	LIGHT SWITCH DESIGNATIONS FOR LIGHT SWITCHES			A	CO2 ABORT STATION ACTIVE FIELD DEVICE —
	HAND HOLE				3 - 3-WAY 4 - 4-WAY	<u>G</u> S	GLASS BREAK DETECTOR	(CS)	COMBINATION CONTROL AND MONITOR MODULE COMBINATION HEAT AND SMOKE DETECTOR
	CONCRETE PULL BOX (MINIMUM INTERNAL DIMENSIONS: 900x610x900)	Ф	SINGLE RECEPTACLE		D — DIMMER MC — MOMENTARY CONTACT P — PILOT LIGHT	F	KEY PAD		CO2 DUMP STATION
	PULL BOX	Ф д	DUPLEX RECEPTACLE		K — KEY OPERATED LV — LOW VOLTAGE		CARD READER	DH	MAGNETIC DOOR HOLDER DEVICE
$\begin{array}{c} \\ \\ \end{array}$	UTILITY POLE	0	TWO DUPLEX RECEPTACLES WITH BARRIER	ZZZZZ OR Z	LUMINAIRE ON LIFE SAFETY CIRCUIT	Ms	DOOR MONITOR SWITCH	E E	EMERGENCY POWER OFF STATION
	POWER AND CONTROL		GFCI DUPLEX RECEPTACLE	OR Ø			DATA IN	FS	SPRINKLER SYSTEM FLOW ALARM SWITCH
_		Ш	COMBINATION DUPLEX RECEPTACLE/TELECOMMUNICATION OUTLET (DUPLICATED ON COMMS DRAWINGS)		OCCUPANCY SENSOR			H	COMBINATION RATE OF RISE AND FIXED TEMPERATURE HEAT DETECTOR
PP-EBA1	POWER AND/OR DISTRIBUTION PANELBOARD — SURFACE MOUNTED	Ü	COMBINATION TWO DUPLEX RECEPTACLES/TELECOMMUNICATION OUTLET (DUPLICATED ON COMMS DRAWINGS AS COMBINATION DUPLEX RCT)	PE O	PHOTO-ELECTRIC CONTROL	<u> </u>	DATA OUT	(ID)	DUCT SMOKE DETECTOR
TX	PAD MOUNT TRANSFORMER	 	WITH BARRIER BETWEEN RECEPTACLES COMBINATION MULTI-RECEPTACLE/TELECOMMUNICATION FLOOR BOX	\otimes	EXIT SIGN — CEILING MOUNTED ARROW DENOTES DIRECTION CHEVRON		DOOR BY-PASS KEYED SWITCH	IL	ISOLATOR MODULE
<u> </u>	SUSPENDED TRANSFORMER	│ 	(DUPLICATED ON COMMS DRAWINGS)	$ \otimes $	EXIT SIGN — WALL MOUNTED	Ps	ELECTRIC DOOR STRIKE	IR	INFRA RED DETECTOR
PP-EBA1 L ₁	DENOTES PANEL DENOTES SEQUENTIAL IDENTIFIER (1,2,3,)		LINE DENOTES ABOVE COUNTER HEIGHT OUTLET 1200 AFF OR 300 ABOVE COUNTER, UNLESS OTHERWISE NOTED	420	EMERGENCY LIGHTING BATTERY WITH 2 HEADS		MAGNETIC DOOR LOCK	M	ALARM MONITOR CONTACT
	DENOTES REDUNDANCY IDENTIFIER (A,B)		<u>DESIGNATIONS FOR RECEPTACLE TYPES</u> A RACK RECEPTACLE L—20R		AND SINGLE RECEPTACLE EMERGENCY LIGHTING BATTERY FOR REMOTE HEADS		ELEVATOR HALL CALL BUTTON	P	POST INDICATOR VALVE
│	DENOTES FLOOR (B,1,2,3)		B L21-20R C CEILING D DEPRESSED WITH FLOOR SLAB/ACCESS FLOOR		AND SINGLE RECEPTACLE			PS	PRESSURE SWITCH
	*UPS PANELS DENOTÉ PDU SOURCE		E ENCLOSURE F FURNITURE MTD		DOUBLE REMOTE EMERGENCY LIGHTING HEADS	<u>%</u>	ELEVATOR CARD CALL BUTTON	R	FIRE ALARM RELAY
LS	DENOTES NON—LIFE SAFETY DENOTES LIFE SAFETY DENOTES LIGHTING		GFCI GROUND FAULT CIRCUIT INTERRUPTER H 5-30R S MTD ON SURFACE OF FLOOR	#	SPACE TYPE FOR LIGHTING CONTROL. REFER TO SCHEDULE IN SPECIFICATION SECTION 16590	К	MAGNETIC LOCK RELEASE/RESET KEY	\$ A	AREA SMOKE DETECTOR A DENOTES ASPIRATION TYPE U DENOTES BELOW RAISED FLOOR
U*	DENOTES LIGHTING DENOTES UNINTERRUPTIBLE POWER SUPPLY *U2A1 DENOTES FROM PDU-U2A		U UNDERFLOOR		<u>COMMUNICATIONS</u>	PE	PUSH TO EXIT	(s)—D	AREA SMOKE DETECTOR COMPLETE WITH REMOTE ALARM LIGHT
DP	DISTRIBUTION PANEL		DIRECT CONNECTION TO EQUIPMENT		COMMUNICATION OUTLET:	TZ		\Diamond	SPRINKLER SYSTEM SUPERVISED VALVE
PP RP	POWER PANEL RECEPTACLE PANEL		THERMOSTAT	igwedge	SOLID DENOTES COPPER CONDUCTORSOPEN DENOTES OPTICAL FIBRE CONDUCTORS		TRANSOM REQUEST TO EXIT	V	AIR SAMPLING SMOKE DETECTOR
LP SW	LIGHTING PANEL SWITCHBOARD	Ŷ	SWITCH HEATER/BLOWER		- BOXED DENOTES INDUSTRIAL OUTLET		AUDIBLE ANNUNCIATOR	O F	FIRE ALARM BELL
T PDU	TRANSFORMER POWER DISTRIBUTION UNIT	T	HIGH/LOW TEMPERATURE THERMOSTAT	lacksquare	FLUSH WITH SURFACE COMMUNICATIONS PASS TROUGH		POWER ASSIST	F	FIRE ALARM HORN
EF	MECHANICAL OR ELECTRICAL EQUIPMENT	•	WEATHERPROOF PUSHBUTTON FOR POWER OPERATED DOOR		FURNITURE FEED F — DENOTES FLOOR MOUNTED		POWER ASSIST CONNECTION	F	FIRE ALARM MINI HORN C/W STROBE LIGHT
1	TAG NUMBER AC — AIR CONDITIONING UNIT	\bigcirc	FURNITURE FEED — POWER	фф	COMBINATION DUPLEX RECEPTACLE(S)/TELECOMMUNICATION OUTLET/FLOOR BOX (DUPLICATED ON POWER DRAWINGS)		DOOR RELEASE		STROBE LIGHT
	ACC — AIR COOLED CONDENSER UNIT C — COMPRESSOR		MISCELLANEOUS		TELECOMMUNICATIONS ENCLOSURE		DOOR RELEASE	R	WARNING LIGHT
	CH — CABINET UNIT HEATER CU — CONDENSER UNIT DH — DOOR HEATER	l Wa	DYNAMIC GLASS WINDOW CONTROLLER		DESIGNATIONS FOR COMMUNICATION OUTLETS	•	PUSH BUTTON REMOTE RELEASE		FIRE ALARM MANUAL PULL STATION (RED)
	EF — EXHAUST FAN ETU — EXHAUST TERMINAL UNIT EW — EYE WASH	wc zc	DYNAMIC GLASS ZONE CONTROLLER	▼ XXX #	XXX CABLE TERMINATION # QUANTITY M MOUNTING STYLE		PUSH BUTTON DURESS		MANUAL RELEASE PULL STATION (BLUE)
	H — HUMIDIFIER HV — HEATING AND VENTILATING UNIT HW — HOT WATER HEATER		CLOCK	M	M MOUNTING STYLE S — SURFACE MTD P — PENDANT		PUSH BAR BOLT RETRACT		ABORT PUSH BUTTON
	MD — MOTORIZED DAMPER P — PUMP		NETWORK ATTACHED POE CLOCK WITH NETWORK CONNECTION 'C' — CEILING/PENDANT 'W' — WALL/SURFACE MOUNT		F — FENDANT F — FURNITURE R — RACK MOUNT PATCH PANEL		PUSH BAR ELECTRIC BOLT RETRACT	ED E	END OF LINE DEVICE FIREMAN'S TELEPHONE HANDSET
	RAF — RETURN AIR FAN SF — SUPPLY FAN UH — UNIT HEATER		'S' — SINGLE SIDE 'D' — DOUBLE SIDE 2.5'' 2.5''(64MM) DIGIT DISPLAY		W - FLUSH WITH SURFACE WALL MOUNTED D - DEPRESSED WITH FLOOR SLAB/ACCESS FLOOR	IR	PASSIVE INFRARED MOTION DETECTOR	A	TIIVEMAN 2 TELLITONE HANDSET
	V — VENTILATING UNIT		4" (100MM) DIGIT DISPLAY		C — CEILING O — OVERHEAD				
SYMBOLS AN	D LEGEND AS APPLICABLE	SYMBOLS A	ND LEGEND AS APPLICABLE	SYMBOLS AN	D LEGEND AS APPLICABLE	SYMBOLS AI	ND LEGEND AS APPLICABLE	SYMBOLS A	AND LEGEND AS APPLICABLE

CLIENT CITY OF TORONTO Corporate Real Estate Management Project Management Office Metro Hall Toronto, ON M5V 3C6 COPYRIGHT

This drawing has been prepared solely for the intended use, thus any reproduction or distribution for any purpose other than authorized by Arcadis is forbidden. Written dimensions shall have precedence over scaled dimensions. Contractors shall verify and be responsible for all dimensions and conditions on the job, and Arcadis shall be informed of any variations from the dimensions and conditions shown on the drawing. Shop drawings shall be submitted to Arcadis for general conformance before proceeding with fabrication. Arcadis Professional Services (Canada) Inc. ISSUES DATE DESCRIPTION A 50% SUBMISSION 2022-01-20 B 90% SUBMISSION 2022-02-22 C ISSUED FOR PERMIT 2022-03-18 D ISSUED FOR TENDER 2025-04-11 CONSULTANTS SEAL

PRIME CONSULTANT

ARCADIS

100 - 175 Galaxy Blvd, Toronto, ON M9W 0C9, Canada tel 416 679 1930 www.arcadis.com

PROJECT TITLE
CITY OF TORONTO
ACCESSIBILITY UPGRADES

PROJECT ADDRESS

ROJECT NO:

PROJECT NO:
9119- 19- 0162 / Arcadis 30279056

DRAWN BY: CHECKED BY:
V. MAC M. BOJIC

PROJECT MGR: APPROVED BY: F.BOLOURIAN P. WILLIAMS

SHEET TITLE

ELECTRICAL LEGEND 1

sheet number G03-G4001

34001 D

SYMBOL	DESCRIPTION	SYMBOL	DESCRIPTION	SYMBOL	DESCRIPTION		ABBREVIATIONS		ABBREVIATIONS
	SINGLE LINE				METERING AND PROTECTION DEVICES	AFF	ABOVE FINISHED FLOOR	MCC	MOTOR CONTROL CENTRE
	POWER TRANSFORMER	6)	DRAWOUT LOW VOLTAGE CIRCUIT BREAKER		CONTROL TRANSFORMER	BIX	BIX TYPE PUNCH DOWN IDC TERMINATION	MCOV	MAXIMUM CIRCUIT OPERATING VOLTAGE
\overline{m}		γ/				BKR	CIRCUIT BREAKER	MECH	MECHANICAL
m m	TRANSFORMER			3	CURRENT TRANSFORMER, NUMBERS DENOTE	BLDG	BUILDING	mm	MILLIMETER
				100:5	QUANTITY AND RATIO	BLR	BOILER	mmC	TRADE SIZE CONDUIT IN MILLIMETERS
		600AF	LOW VOLTAGE CIRCUIT BREAKER WITH SOLID STATE TRIP UNIT			ВОТ	BOTTOM OF TRAY	MO	MANUALLY OPERATED
	LOW VOLTAGE DISCONNECT SWITCH (NUMBER DENOTES AMPERE RATING)	LSIG	AF- BREAKER FRAME UNIT AT - TRIP RATING		ZERO SEQUENCE CURRENT TRANSFORMER	BR	BRIDGE	M/W	MICROWAVE
	(NOMBER DENOTED ANNI ERE IVITAG)		MO - MANUALLY OPERATED EO - ELECTRICALLY OPERATED			CC	CONCENTRATOR COMPLEX	MTD	MOUNTED
			L - LONG TIME TRIP FUNCTION S - SHORT TIME TRIP FUNCTION		FIXED FUSE AND FIXED POTENTIAL TRANSFORMER (PT)	CD	CANDELA	NC	NORMALLY CLOSED
/201		\bigvee	I - INSTANTANEOUS A - GROUND FAULT ALARM	2	NUMBER DENOTES QUANTITY	СР	CONTROL PANEL	NGR	NEUTRAL GROUNDING RESISTOR
/30A	LOW VOLTAGE FUSED DISCONNECT SWITCH (NUMBER DENOTES AMPERE RATING)		G - GROUND FAULT TRIP FUNCTION			CTL	CONTROL	NIC	NOT IN CONTRACT
15A		<u></u>	CONTACTOR, NUMBER DENOTES SIZE OR RATING	十 早		C/W	COMPLETE WITH	NO	NORMALLY OPEN
l		'	RATING			CAT6	CATEGORY 6 CABLE	O/H	OVER HEAD
		Y	GENERATOR		WITHDRAWABLE FUSE AND WITHDRAWABLE POTENTIAL TRANSFORMER (PT) NUMBER DENOTES QUANTITY	COMMS	COMMUNICATIONS	OC	ON CENTRE
15A	FUSE (NUMBER DENOTES AMPERE RATING)			2		СР	CONTROL PANEL	OESC	ONTARIO ELECTRICAL SAFETY CODE
l			POWER FACTOR CORRECTION CAPACITOR			DISC	DISCONNECT	OVP	OVER VOLTAGE PROTECTION
°)	CIRCUIT BREAKER					DIV	DIVISION	PLATF	PLATFORM
07		(A) L-O (L-O	KEY INTERLOCKS			DSP	GROUND FAULT PROTECTION SYSTEM	PPT	PATCH PANEL TERMINATION
	NORMALLY OPEN CONTACTS					DSP-CA	CABLE ADAPTER MODULE	R	REMOVE
	NORMALLY CLOSED CONTACTS	(20)	MOTOR - NUMBER DENOTES SIZE (HP)		WITHDRAWABLE FUSE AND FIXED POTENTIAL TRANSFORMER (PT) NUMBER DENOTES QUANTITY	DSP-CAS	CABLE ADAPTER MODULE	RCT	RECEPTACLE
		\Diamond	NEON LIGHT VOLTAGE INDICATOR		(FI)NOMBER BENOTED GOVINTITY	DSP-DFM	DSP FEEDER MODULE	RJ	U/UTP RJ45 CONNECTION
(c)-	RELAY COIL			2		E	EXISTING TO REMAIN	RM	ROOM
		M				EL	ELEVATION	RR	REMOVE AND RELOCATE
	DRAMOUT OR BUILD IN COMMENTION	l T	MANUAL MOTOR OTARTER	OFF		ELEV	ELEVATOR	SC	SHORT CIRCUIT
	DRAWOUT OR PLUG-IN CONNECTION		MANUAL MOTOR STARTER	HAND AUTO	SELECTOR SWITCH - HAND-OFF-AUTO	EMS	ENERGY MANAGEMENT SYSTEM	SLD	SINGLE LINE DIAGRAM
						EO	ELECTRICALLY OPERATED BREAKER	SP	SPARE
	MEDIUM VOLTAGE LOAD INTERRUPTER SWITCH - NUMBER DENOTES SWITCH RATING	<u> </u>		0 0		ETSP	ELECTRONIC TRAP SEAL PRIMER	SRP	SUPPRESSION RELEASE PERIPHERAL
/600A		Ţ	MAGNETIC MOTOR STARTER	مله	STOP	EX	EXISTING	ST	SHUNT TRIP
		8				FB#1	FEEDER CIRCUIT BREAKER (#1 DENOTES NUMBER)	STN	STATION
│	GROUND CONNECTION			0 0	START	FEPO	FIREMAN EMERGENCY POWER OFF	STP	SHIELDED TWISTED PAIR CABLE
•		SF F			PILOT LIGHT	GFR	GROUND FAULT RELAY	STS	STATIC TRANSFER SWITCH
) o	LIGHTNING ARRESTER OR SURGE DIVERTER	ا لے ل	TWO-SPEED MAGNETIC MOTOR STARTER			GND	GROUND	SW	SWITCH
	NUMBER DENOTES QUANTITY				OVERLOAD	нт	HEAT TRACING	SWBD	SWITCH BOARD
_						HTR	HEATER	SWGR	SWITCH GEAR
	STRESS CONE		SURGE SUPRESSOR	СМ	DIGITAL CIRCUIT MONITOR	НОА	HAND-OFF-AUTO	ТВ	TIE CIRCUIT BREAKER
	DELTA MANYE TO ANICEODIA ED CONNECTION MATERIA					HVAC	HEATING - VENTILATION AND AIR CONDITIONING	TVSS	TRANSIENT VOLTAGE SURGE SUPPRESSOR
\ \ }	DELTA/WYE TRANSFORMER CONNECTION WITH WYE POINT RESISTANCE GROUNDED			₹	VARIABLE FREQUENCY DRIVE	IAM	INDIVIDUAL ADDRESSABLE MODULE	TYP	TYPICAL
Ž						LAV	LAVATORY	U/G	UNDER GROUND
						LCD	LIQUID CRYSTAL DISPLAY	UON	UNLESS OTHERWISE NOTED
	DELTA/WYE TRANSFORMER CONNECTION WITH WYE POINT GROUNDED					LED	LIGHT EMITTING DIODE	VFD	VARIABLE FREQUENCY DRIVE
4 						LSIA	LONG TIME TRIP; SHORT TIME TRIP; INSTANTANEOUS TRIP;	WP	WEATHER PROOF
	WYE/WYE TRANSFORMER CONNECTION					1.010	GROUND FAULT ALARM	XP	EXPLOSION PROOF
	DELTA/DELTA TRANSFORMER CONNECTION					LSIG	LONG TIME TRIP; SHORT TIME TRIP; INSTANTANEOUS TRIP; GROUND FAULT TRIP	*	REFER TO A-002 FOR ABBREVIATIONS NOT INCLUDED IN THIS LIST
						LVL	LEVEL		
d 6 ATS	AUTOMATIC TRANSFER SWITCH					LVR	LAYOVER		
						МВ	MAIN CIRCUIT BREAKER		
						MBPS	UPS - MAINTENANCE BY-PASS SWITCH - EXTERNAL		
SYMBOLS A	ND LEGEND AS APPLICABLE	SYMBOLS A	ND LEGEND AS APPLICABLE	SYMBOLS /	AND LEGEND AS APPLICABLE	SYMBOLS	AND LEGEND AS APPLICABLE	SYMBOLS	S AND LEGEND AS APPLICABLE

CLIENT CITY OF TORONTO Corporate Real Estate Management Project Management Office Metro Hall Toronto, ON M5V 3C6 COPYRIGHT

This drawing has been prepared solely for the intended use, thus any reproduction or distribution for any purpose other than authorized by Arcadis is forbidden. Written dimensions shall have precedence over scaled dimensions. Contractors shall verify and be responsible for all dimensions and conditions on the job, and Arcadis shall be informed of any variations from the dimensions and conditions shown on the drawing. Shop drawings shall be submitted to Arcadis for general conformance before proceeding with fabrication. Arcadis Professional Services (Canada) Inc. ISSUES DESCRIPTION A 50% SUBMISSION B 90% SUBMISSION C ISSUED FOR PERMIT D ISSUED FOR TENDER CONSULTANTS SEAL PRIME CONSULTANT

DATE

2022-01-20

2022-02-22

2022-03-18

2025-04-11

ARCADIS

100 - 175 Galaxy Blvd, Toronto, ON M9W 0C9, Canada tel 416 679 1930 www.arcadis.com

PROJECT TITLE
CITY OF TORONTO ACCESSIBILITY UPGRADES

PROJECT ADDRESS

PROJECT NO: 9119- 19- 0162 / Arcadis 30279056 DRAWN BY: CHECKED BY: V. MAC M. BOJIC PROJECT MGR:

APPROVED BY: **P. WILLIAMS** F.BOLOURIAN SHEET TITLE ELECTRICAL LEGEND 2

SHEET NUMBER G03-G4002

MOUNTING HEIGHTS SCHEDULE					
MOUNTING HEIGHTS TO TOP OF DEVICE. ALL DIMENSIONS ARE ABOVE FINISHED FLOO	R (AFF) UNLESS NOTED OTHERWISE.				
MOUNTING HEIGHTS TO TOP OF DEVICE. ALL DIMENSIONS ARE ABOVE FINISHED FLOO LIGHT SWITCH — — — — — — — — — — — — — — — — — — —	R (AFF) UNLESS NOTED OTHERWISE.				
MOUNTING HEIGHTS A	S APPLICABLE				

GENERAL NOTES:

- 1. PROVIDE 1-#6 GND WIRE FOR ALL UNDERGROUND EMPTY CONDUITS AND COMMUNICATIONS CONDUITS WITHOUT METAL WIRING/CABLES TO FACILITATE FUTURE DETECTION.
- 2. NO SPLICES ARE ALLOWED FOR COMMUNICATION CABLES.
- 3. NO SPLICES ARE ALLOWED BELOW GRADE FOR POWER WIRE AND CABLE.
- 4. THERE MUST BE A BREAK IN ALL UNDERGROUND CONDUITS OUTSIDE THE BUILDING/TOWERS/ELECTRICAL/COMMUNICATIONS/BOILER ROOM TO ALLOW DRAINAGE OF RACEWAY BEFORE ENTERING THE ROOMS.
- 5. PROVIDE LAYOUT (WITH DIMENSIONS) OF ALL UNDERGROUND PULL POINTS INCLUDING HAND HOLES, MAN HOLES AND CONCRETE PULL BOXES TO THE CONSULTANT FOR APPROVAL PRIOR TO INSTALLATION.
- 6. INSTALL HAND HOLES AWAY FROM MAJOR TRAFFIC AREAS (TYPICAL).
- 7. PROVIDE HEAT TRACING PROTECTION FOR WATER PIPES, STORM PIPES AND SANITARY PIPES AS SHOWN ON ELECTRICAL DRAWINGS. REFER TO MECHANICAL DRAWINGS FOR PIPING LAYOUT. HEAT TRACING SHALL BE RAYCHEM MODEL #8XL-TRACE, 208V, 1PH, SELF REGULATING TRACING CABLE OR APPROVED EQUIVALENT, C/W POWER SUPPLY MODULE, THERMOSTAT AND ALL ACCESSORIES FOR A COMPLETE AND FUNCTIONING SYSTEM. STARTUP TEMPERATURE -29°C (-20°F).
- 8. WHERE CONDUITS ARE INSTALLED ACROSS EXPANSION JOINTS, PROVIDE CONDUITS WITH EXPANSION/CONTRACTION FITTINGS.
- 9. <u>ELEVATOR FIRE ALARM AUTOMATIC RECALL:</u>

ELEVATOR LOBBY MOUNTED FIRE DETECTORS AND SECURITY PANEL TO RECALL ELEVATORS TO DESIGNATED LEVEL UPON FIRE ALARM. SHOULD DETECTOR AT DESIGNATED LEVEL ELEVATOR LOBBY INDICATE FIRE, ELEVATOR TO BE DIRECTED TO ALTERNATE LEVEL. REFER TO ELEVATOR AUTOMATIC FIRE RECAL SCHEDULE. ELEVATOR CONTRACTOR TO COORDINATE WITH TSSA AND CONFIRM DESIGNATED/ALTERNATE LEVELS.

- 10. SMOKE DETECTOR AT TOP OF ELEVATOR SHAFT TO BE AIR SAMPLING SMOKE DETECTOR TYPE. INSTALL CONTROL UNIT IN A TAMPER PROOF ENCLOSURE (NEMA 4X) OUTSIDE OF ELEVATOR CLOSET. AIR SAMPLING SMOKE DETECTOR TO BE EST READY SET BY EDWARDS OR APPROVED EQUAL.
- 11. SITE PLAN DRAWINGS INDICATE UNDERGROUND POWER CONDUITS AND CORRESPONDING PULL POINTS (CONCRETE PULL BOXES, HAND HOLES OR MAN HOLES). WHERE OEC REQUIRES ADDITIONAL PULL POINTS FOR WIRING SEPARATION, PROVIDE ADDITIONAL CONCRETE PULL BOX (OR HAND HOLE) AS REQUIRED. IF AN ADDITIONAL MAN HOLE IS REQUIRED, IT IS PREFERRED TO PROVIDE AN ADDITIONAL HAND HOLE OR CONCRETE PULL BOX IF POSSIBLE.

CLIENT

CITY OF TORONTO

TORONTO

Corporate Real Estate Management
Project Management Office
Metro Hall Toronto, ON

COPYRIGHT

This drawing has been prepared solely for the intended use, thus any reproduction or distribution for any purpose other than authorized by Arcadis is forbidden. Written dimensions shall have precedence over scaled dimensions. Contractors shall verify and be responsible for all dimensions and conditions on the job, and Arcadis shall be informed of any variations from the dimensions and conditions shown on the drawing. Shop drawings shall be submitted to Arcadis for general conformance before proceeding with fabrication.

M5V 3C6

Arcadis Professional Services (Canada) Inc.

ISSUES					
No.	DESCRIPTION	DATE			
Α	50% SUBMISSION	2022-01-20			
В	90% SUBMISSION	2022-02-22			
С	ISSUED FOR PERMIT	2022-03-18			
D	ISSUED FOR TENDER	2025-04-11			
		•			

CONSULTANTS

SEA

PRIME CONSULTANT



100 - 175 Galaxy Blvd, Toronto, ON M9W 0C9, Canada tel 416 679 1930 www.arcadis.com

PROJECT TITLE
CITY OF TORONTO
ACCESSIBILITY UPGRADES

PROJECT ADDRESS

PROJECT NO: 9119- 19- 0162 / Arcadis 30279056

 DRAWN BY:
 CHECKED BY:

 V. MAC
 M. BOJIC

 PROJECT MGR:
 APPROVED BY:

F.BOLOURIAN
SHEET TITLE

ELECTRICAL GENERAL NOTES

P. WILLIAMS

SHEET NUMBER
G03-G4002

D

2023-02-07 12:34:06 PM

CITY OF TORONTO ACCESSIBILITY UPGRADES TYPICAL DETAILS BOOKLET

9119-19-0162 / Arcadis 30279056

	ARCHITECTURAL TYPICAL DETAILS INDEX
SHEET#	SHEET TITLE
D1000	COVER PAGE & TYPICAL DETAIL LIST
D1001	ACCESSIBILITY DESIGN STANDARDS AND DOOR CLEARANCES
D1002	DOOR ENLARGEMENT
D1201	ACCESSIBLE WASHROOM, SHOWER & ACCESSORIES DETAILS
D1202	UNIVERSAL WASHROOM & SHOWER PLANS
D1203	UNIVERSAL WASHROOM ELEVATIONS
D1204	MULTI-STALL WASHROOM PLANS
D1205	UW - EMERGENCY CALL SYSTEM
D1301	KITCHEN MILLWORK PLANS & ELEVATIONS
D1302	KITCHEN MILLWORK DETAIL SECTIONS
D1303	KITCHEN HOOD VENT DETAIL
D1305	RECEPTION DESK MILLWORK PLANS & ELEVATIONS
D1306	RECEPTION DESK WITH TEMPERED GLASS DETAIL SECTIONS
D1401	STAIR DETAILS - 01
D1402	STAIR DETAILS - 02
D1403	RAMP DETAILS - 01
D1404	RAMP DETAILS - 02
D1405	TACTILE DETAILS
D1501	MISCELLANEOUS DETAILS - 01
D1502	MISCELLANEOUS DETAILS - 02
D1601	ELEVATOR DETAILS
D1602	ELEVATOR CONTROL & INTERIOR CABIN DETAILS
D1701	ACCESSIBLE PARKING AND SITE MARKING DETAILS
D1702	CURB DETAILS
D1801	PHASING / HOARDING DETAILS

	STRUCTURAL TYPICAL DETAILS INDEX	MECHANICAL TYPICAL DETAILS INDEX			
SHEET#	SHEET TITLE	SHEET#	SHEET TITLE		
D2100	CONCRETE - TYPICAL DETAIL	D3201	PLUMBING DETAILS		
D2200	STRUCTURAL STEEL DETAILS - 1	D3301	DRAINAGE DETAILS		
D2201	STRUCTURAL STEEL DETAILS - 2	D3401	FIRE PROTECTION DETAILS		
D2300	MASONRY DETAILS	D3501	HVAC DETAILS		
		D3601	PIPING DETAILS SHEET 1 OF 2		
		D3602	PIPING DETAILS SHEET 2 OF 2		

ELECTRICAL TYPICAL DETAILS INDEX			
SHEET#	SHEET TITLE		
D4001	ELECTRICAL DETAILS 1		

CITY OF TORONTO



55 John ST. TORONTO, ON

ISSUES

No.DESCRIPTIONDATEAISSUED FOR TENDER2025-04-11



100 - 175 Galaxy Blvd, Toronto, ON M9W 0C9, Canada tel 416 679 1930 www.arcadis.com

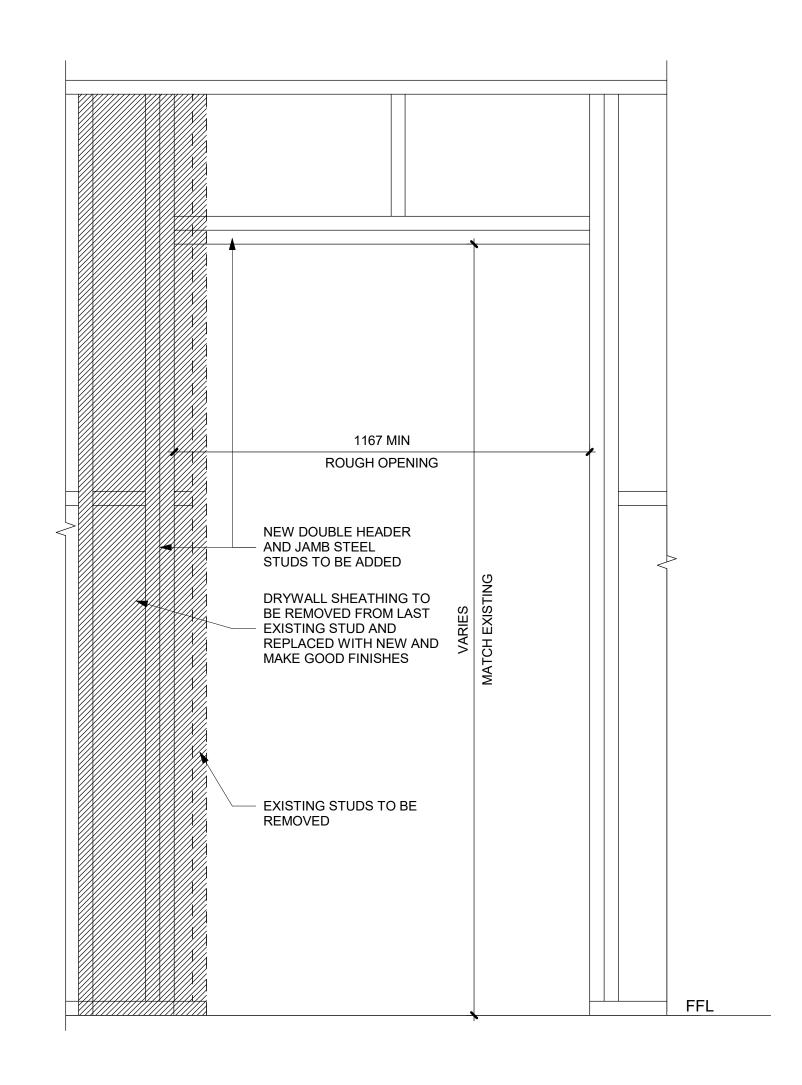
9119- 19- 0162 / Arcadis 30279056

DATE:
2025-04-11

SHEET NUMBER

000





PROPOSED SEQUENCE OF WORK

D1002 Scale: 1:20

CREATE NEW 150x150mm HOLES @ 400mm INTO EXISTING MASONRY WALL AND SHORE THE WALL ABOVE, SEE DETAIL 1.

OR SHORE THE WALL ABOVE BY USING 2 CHANNELS BACK TO BACK AND THROUGH BOLTS @350mm, SEE DETAIL 2

DEMOLISH THE EXISTING LINTEL, THE VOID FOR NEW BEAM AND THE WALL FROM EACH SIDE OF THE NEW OPENING

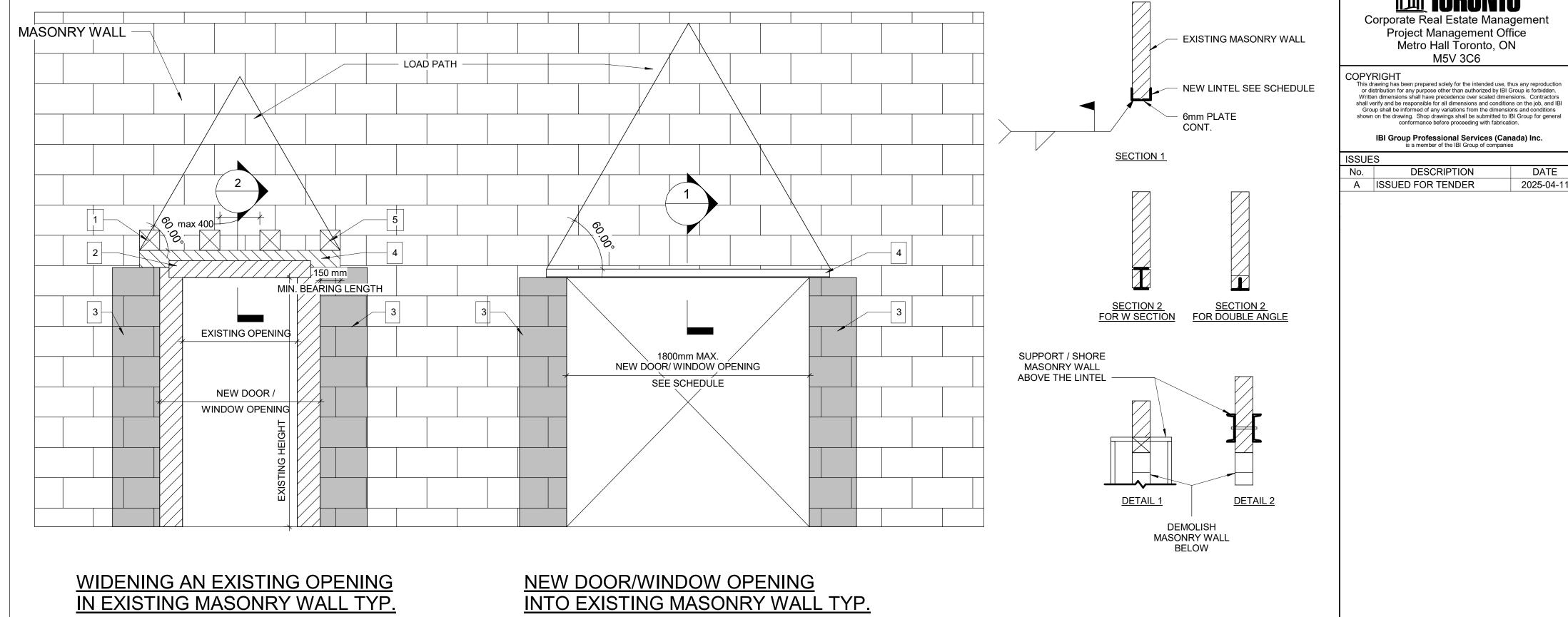
AND BOTTOM OF EACH CORE, INJECT GROUT, CLOSE HOLES WITH MORTAR AND MAKE GOOD SURFACE)

INSTALL NEW LINTEL. SEE LINTEL SCHEDULE FOR LINTEL SIZE

5 ADD MASONRY FACES AT LINTEL AND REPAIR MASONRY COURSE

WIDENING WALL OPENING

FILL TWO CORES MIN. OF EXISTING MASONRY WALL WITH GROUT EACH SIDE OF THE NEW OPENING, (DRILL HOLES TOP



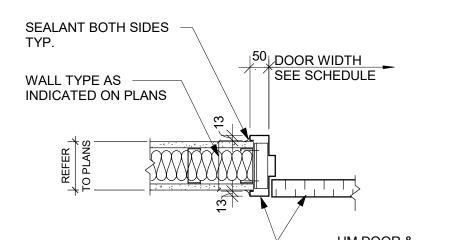
LINTEL:

	- .					
CLEAR SPAN mm (ft-in)	140 (6") WALL	190 (8") WALL	240 (10") WALL	290 (12") WALL	350 WALL	430 WALL
UP TO 1200 (4'-0")	L127x127x7.9	2-L89x89x7.9 +170x6mm PL	L89x89x7.9 +L127x89x7.9 LLV +220x6mm PL	3-L89x89x7.9 +270x6mm PL	3-L127X89X7.9 (LLV)	3-L127X127X7.9 +410X6mm PL
1201 TO 1800 (4'0 - 6'-)	2-L89x64x6.4LLV	2-L127x89x7.9LLV	L127x89x7.9LLV +L127x127x7.9	3-L127x89x7.9LLV		
1801 TO 3100 (6'- 10')	2-L89x64x9.5LLV	2-L152x89x9.5LLV	2-L152x89x9.5LLV	3-L152x89x9.5LLV		

OVER ALL OPENINGS IN MASONRY WALLS PROVIDE THE FOLLOWING LINTELS. UNLESS OTHERWISE SHOWN.

CLEAR SPAN mm (ft-in)	140 (6") WALL	190 (8") WALL	240 (10") WALL	290 (12") WALL	350 WALL	430 WALL
UP TO 1200 (4'-0")	L127x127x7.9	2-L89x89x7.9 +170x6mm PL	L89x89x7.9 +L127x89x7.9 LLV +220x6mm PL	3-L89x89x7.9 +270x6mm PL	3-L127X89X7.9 (LLV)	3-L127X127X7 +410X6mm P
1201 TO 1800 (4'0 - 6'-)	2-L89x64x6.4LLV	2-L127x89x7.9LLV	L127x89x7.9LLV +L127x127x7.9	3-L127x89x7.9LLV		
1801 TO 3100 (6'- 10')	2-L89x64x9.5LLV	2-L152x89x9.5LLV	2-L152x89x9.5LLV	3-L152x89x9.5LLV		

1 DRYWALL - DOOR CUTOUT DETAIL D1002 Scale: 1:10



PRIME CONSULTANT **ARCADIS**

CONSULTANTS

SEAL

CLIENT

CITY OF TORONTO

Corporate Real Estate Management

Project Management Office Metro Hall Toronto, ON

M5V 3C6

IBI Group Professional Services (Canada) Inc. is a member of the IBI Group of companies

2025-04-11

DESCRIPTION

A ISSUED FOR TENDER

100 - 175 Galaxy Blvd, Toronto, ON M9W 0C9, Canada tel 416 679 1930 www.arcadis.com

PROJECT TITLE CITY OF TORONTO ACCESSIBILITY UPGRADES

PROJECT ADDRESS

PROJECT NO: 9119- 19- 0162 / Arcadis 30279056 DRAWN BY: CHECKED BY:

A. BOYNARIAN K. TILAHUN APPROVED BY: **E. FENUTA** PROJECT MGR: F.BOLOURIAN SHEET TITLE

DRYWALL CUT OUT

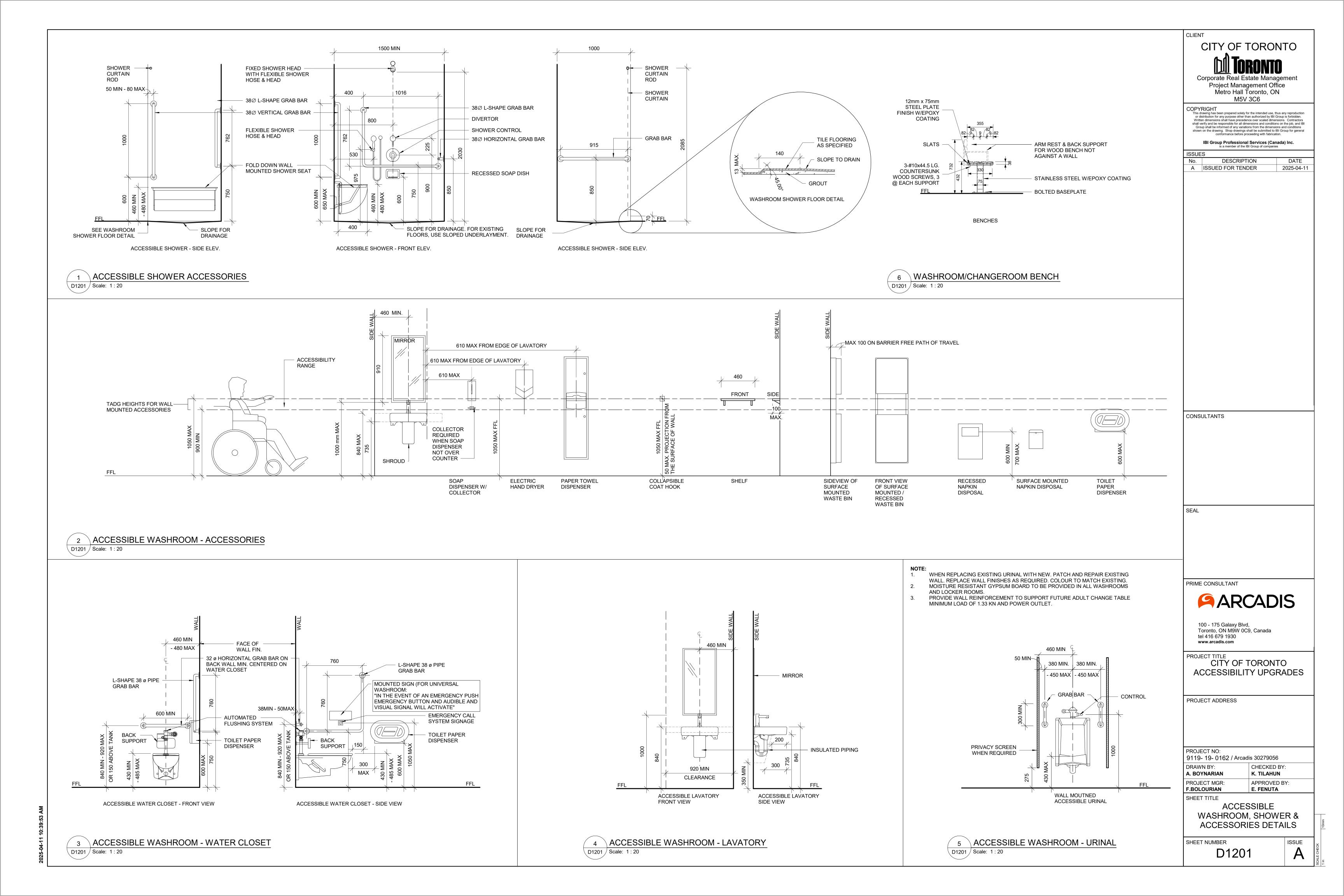
SHEET NUMBER


D1002

NOTE: FOR MASONRY WALL CUT OUT, REFER TO STRUCTURAL DETAIL

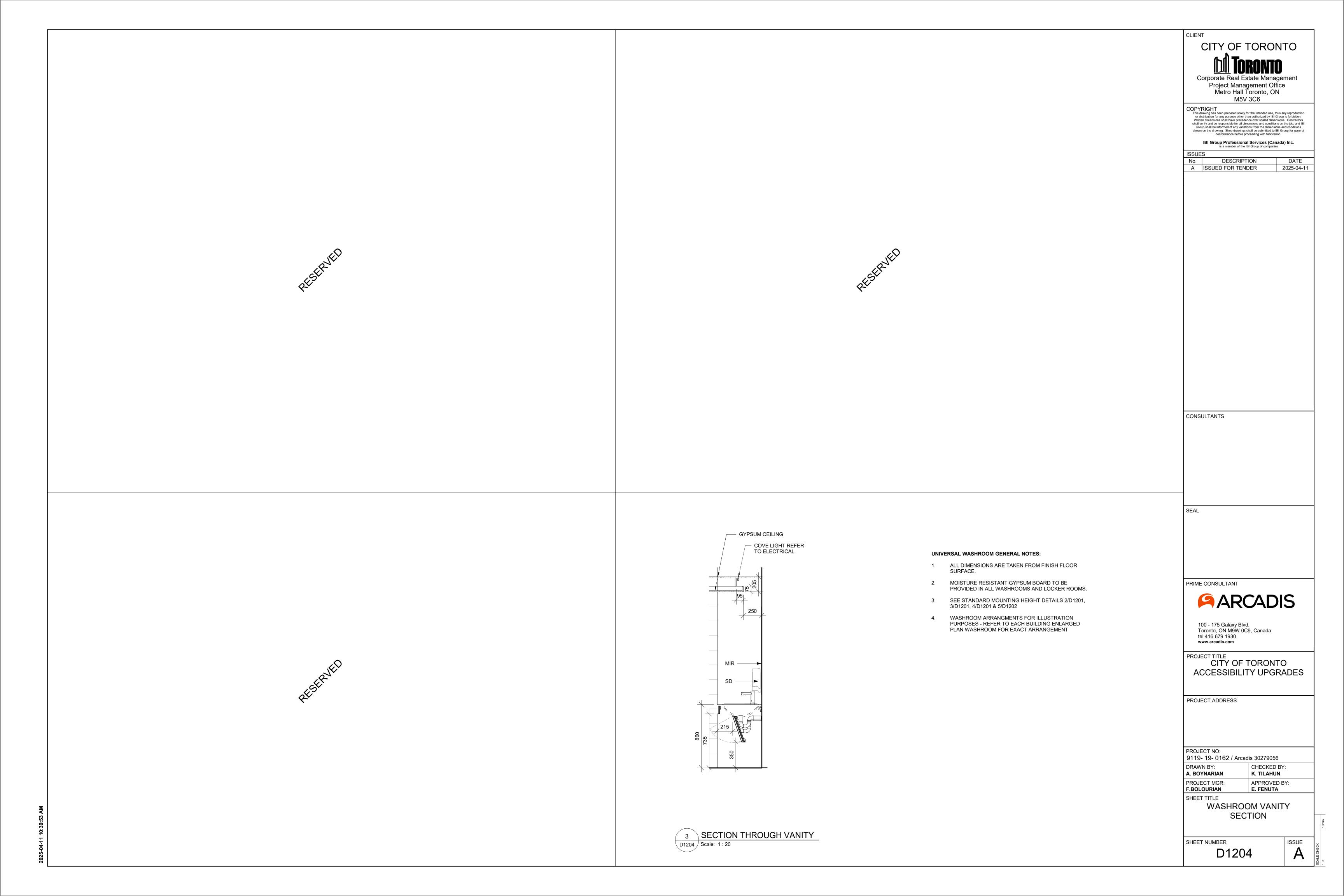
A

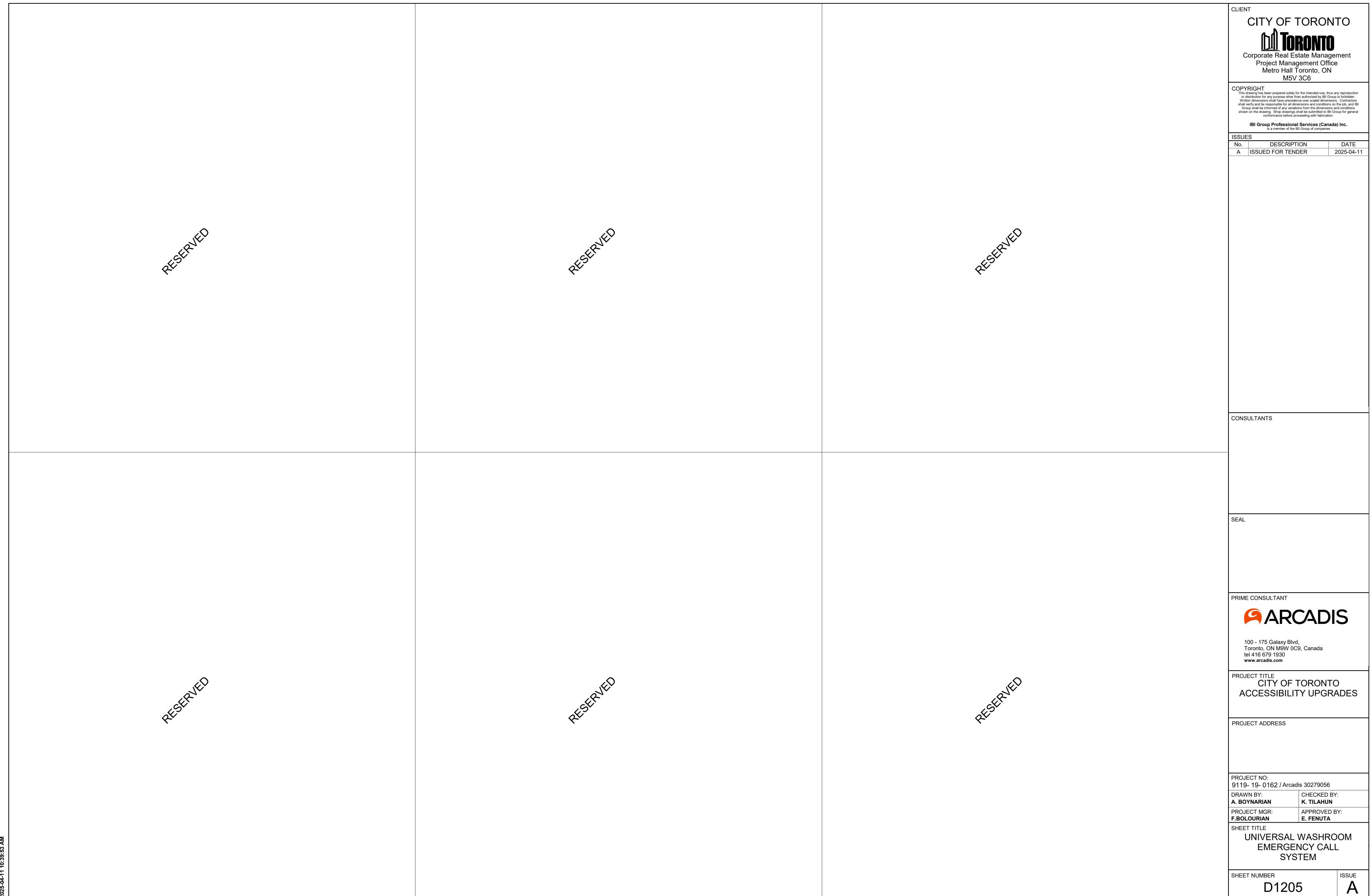
2 DRYWALL - DOOR JAMB SECTION DETAIL D1002 Scale: 1:10



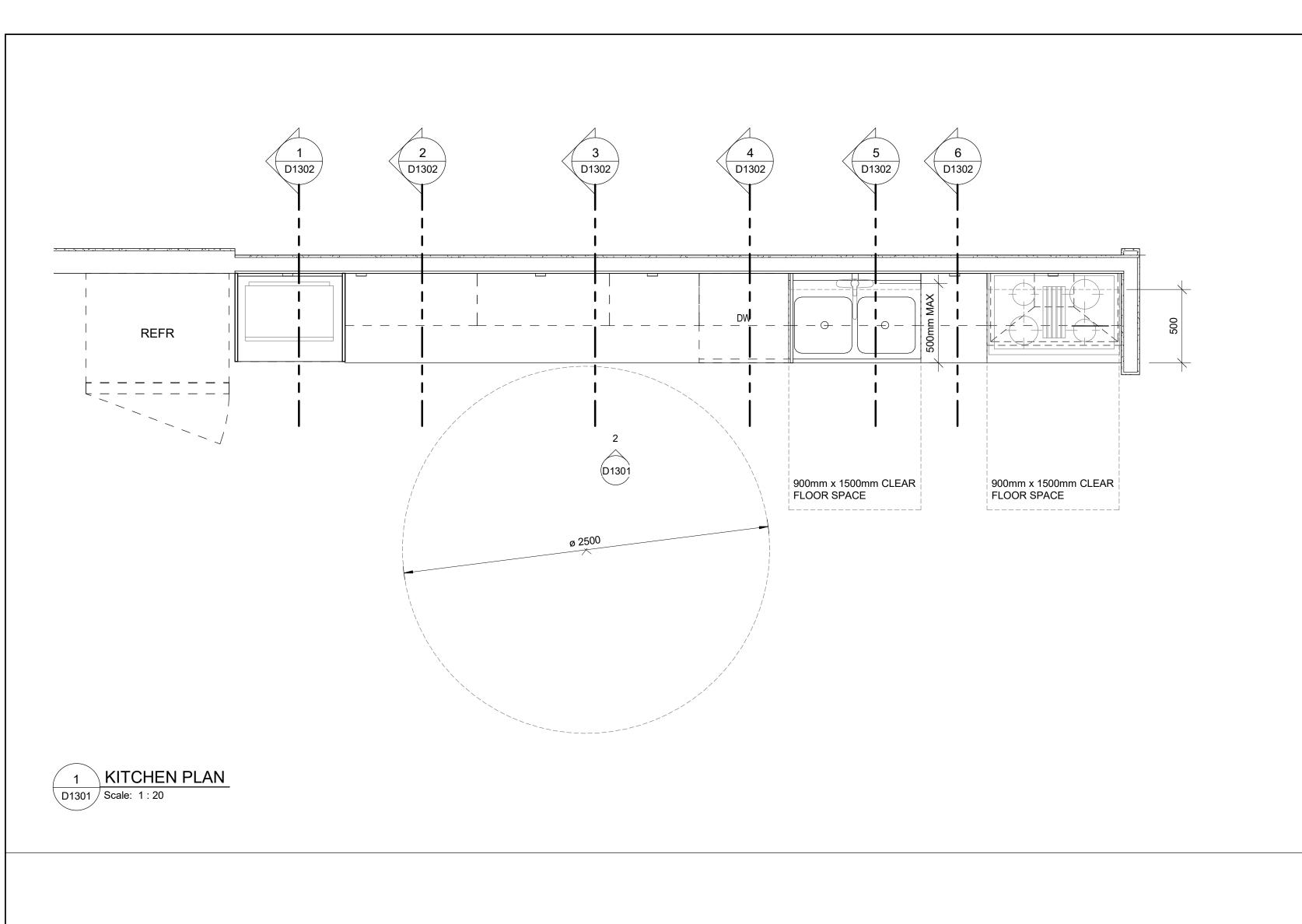


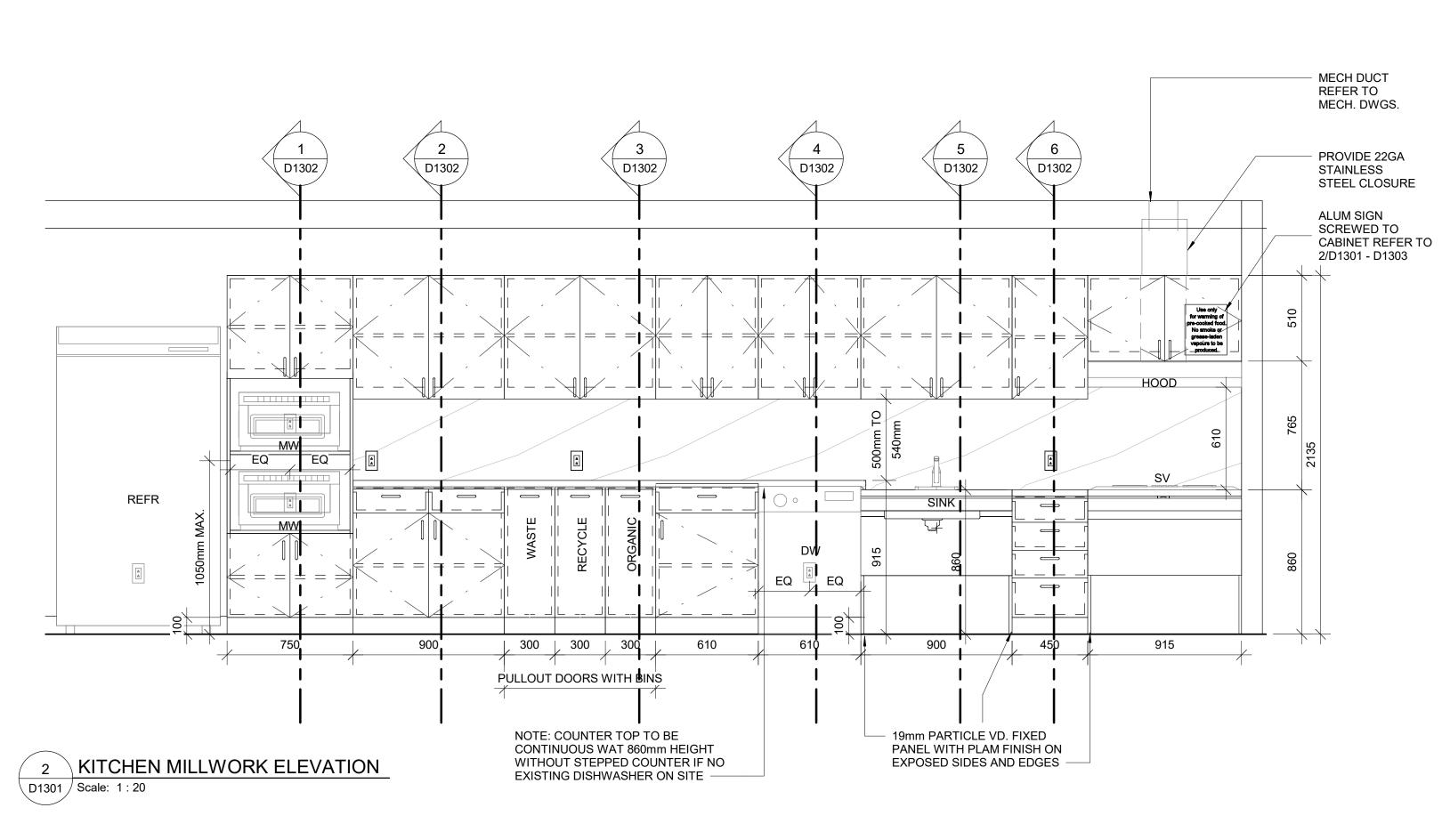
RESERVED.	ak strain and a st	RESERVED	CITY OF TORONTO Corporate Real Estate Management Project Management Office Metro Hall Toronto, ON M5V 3C6 COPYRIGHT This drawing has been prepared solely for the intended use, thus any reproduction of statistication for any purpose other than authorized by 181 Croup is of bribden. In adhalt verify and be responsible for all dismensions and conditions on the job, and 181 Group shall be informed of 181 Corpor for general distributions before proceeding with Indirections. IBI Group Professional Services (Canada) Inc. is a member of the 181 Group of companies ISSUES No. DESCRIPTION DATE A ISSUED FOR TENDER 2025-04-11
RESERVED.	at strain and a st	RESERVED	CONSULTANTS
WESTERMEN	RESERVED	RESERVED	PRIME CONSULTANT PROJECT NO: 9119- 19- 0162 / Arcadis 30279056 DRAWN BY: A. BOYNARIAN PROJECT MGR: F.BOLOURIAN SHEET TITLE UNIVERSAL WASHROOM ELEVATIONS PROJECT NO: 911203 A 100 - 175 Galaxy Blvd, Toronto, ON M9W 0C9, Canada tel 416 679 1930 www.arcadis.com PROJECT TITLE CITY OF TORONTO ACCESSIBILITY UPGRADES PROJECT ADDRESS PROJECT NO: 9119- 19- 0162 / Arcadis 30279056 DRAWN BY: A. BOYNARIAN K. TILAHUN PROJECT MGR: E. FENUTA SHEET TITLE UNIVERSAL WASHROOM ELEVATIONS

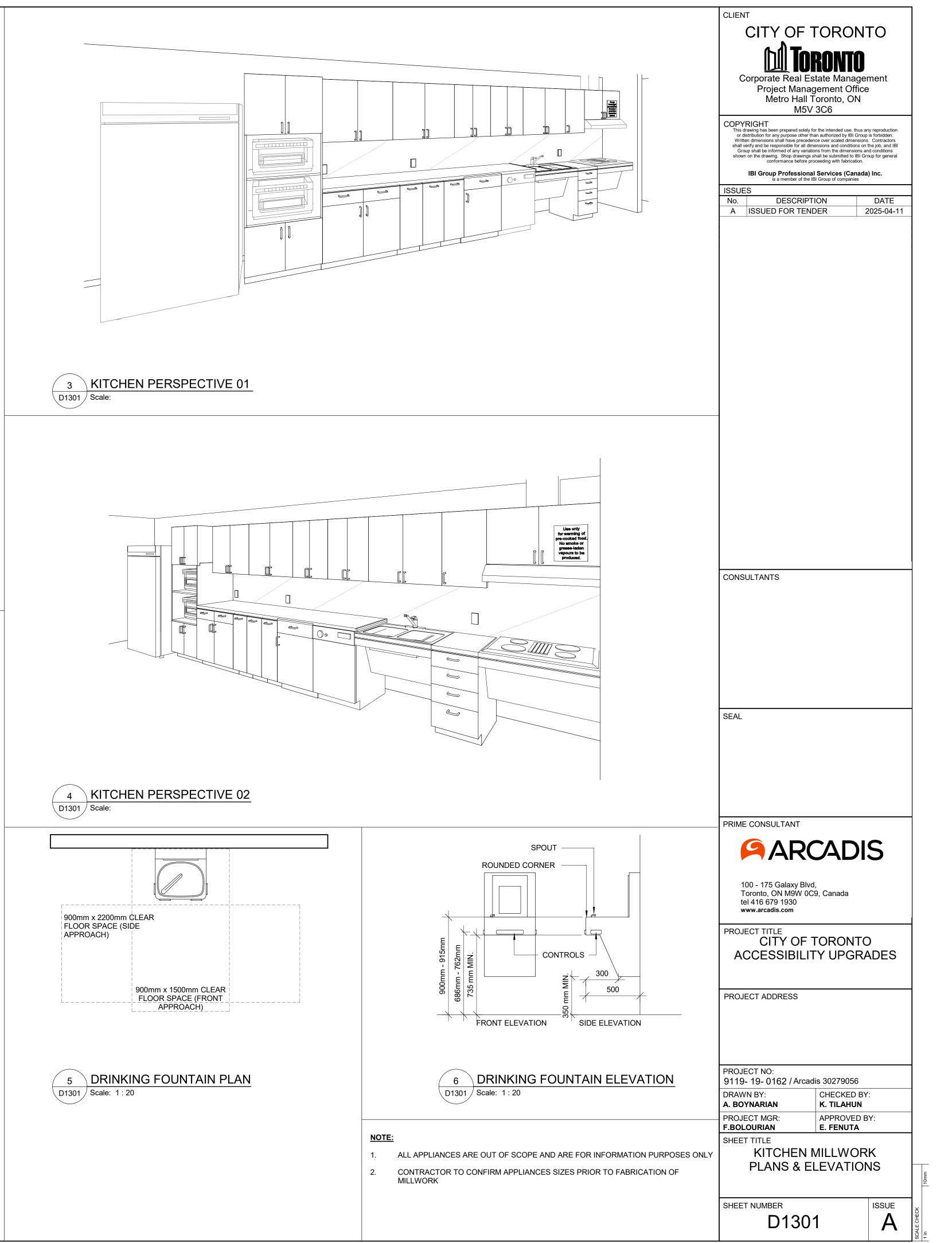




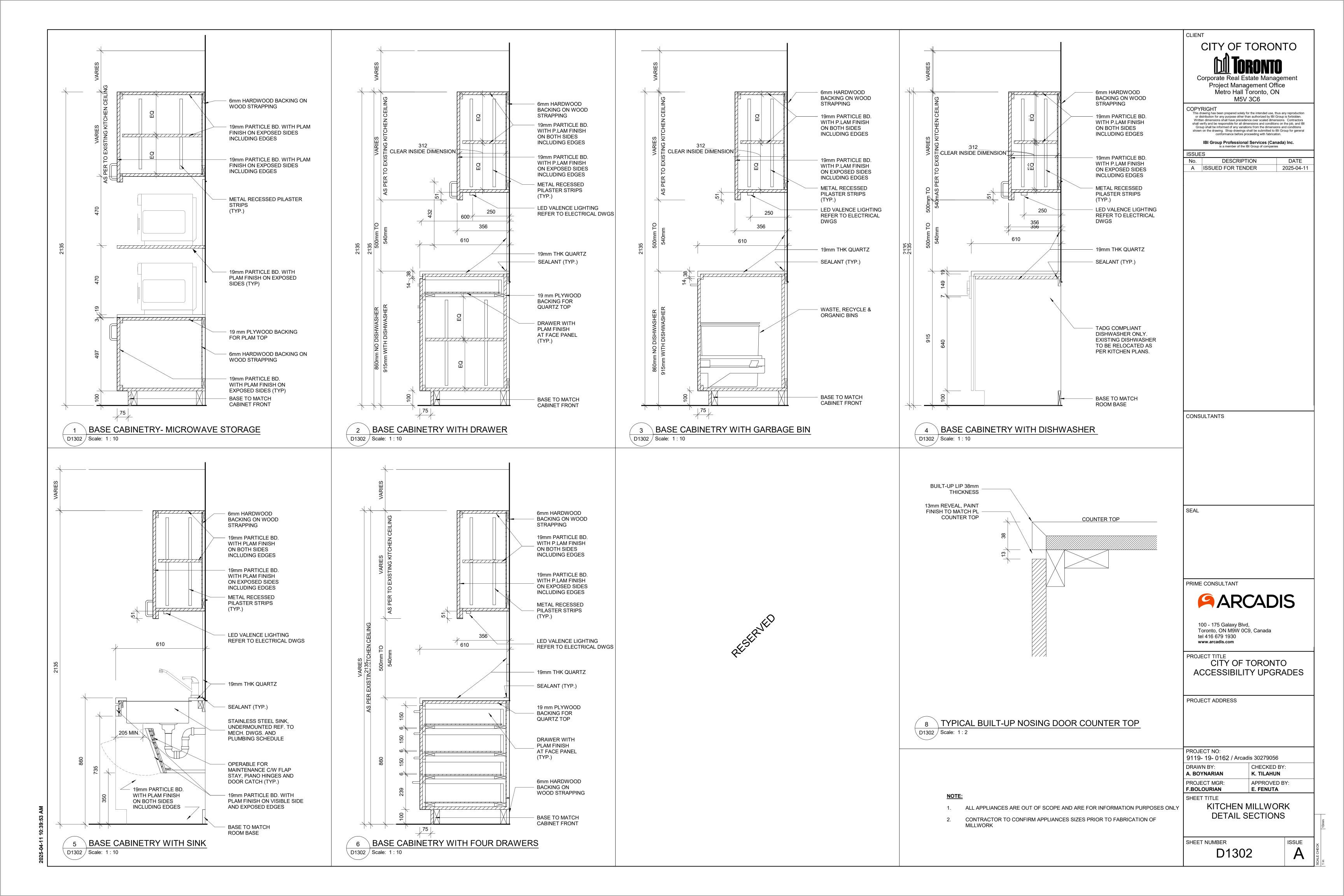
XX 10mm

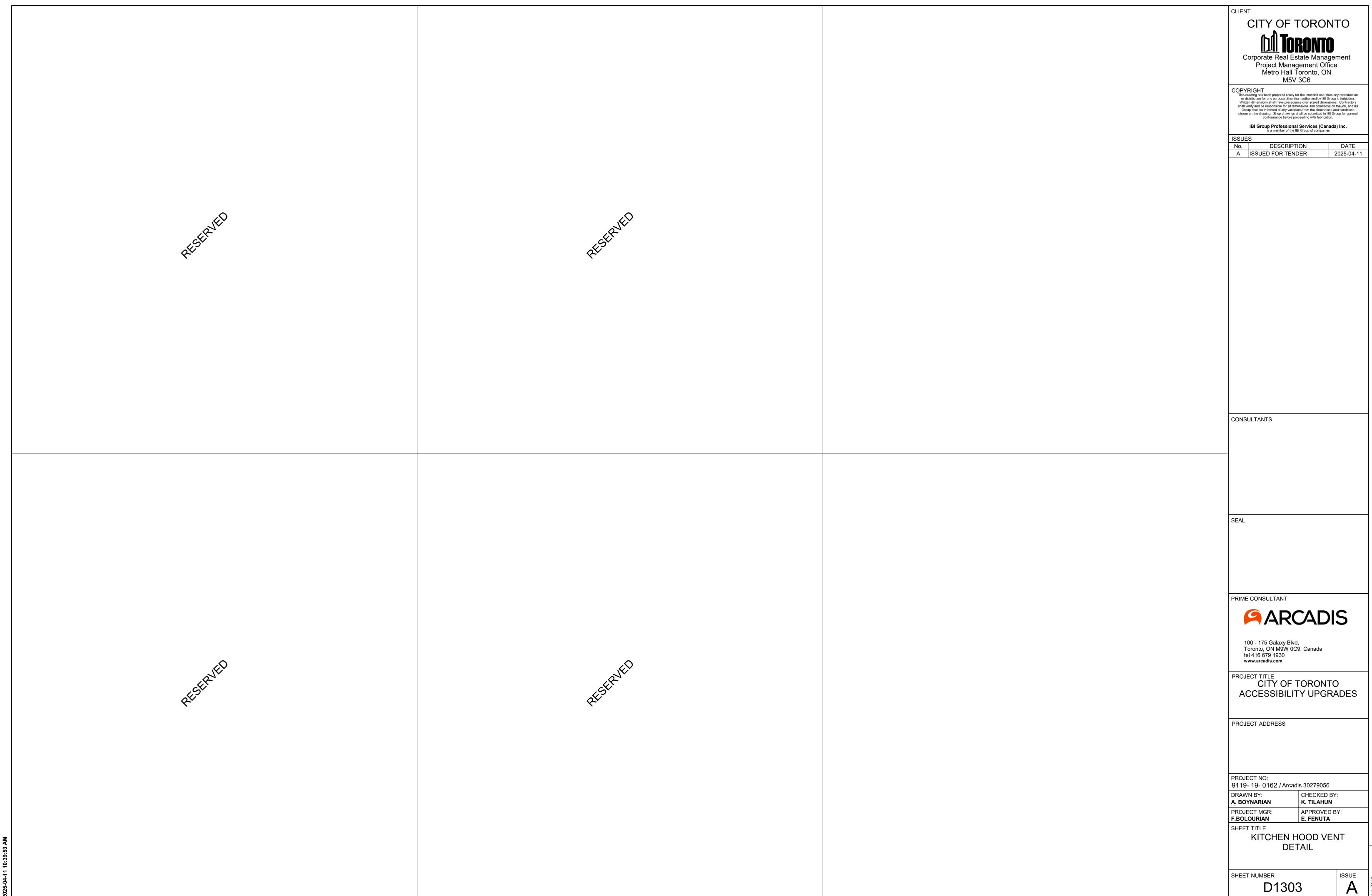







5-04-11 10:39:53 /

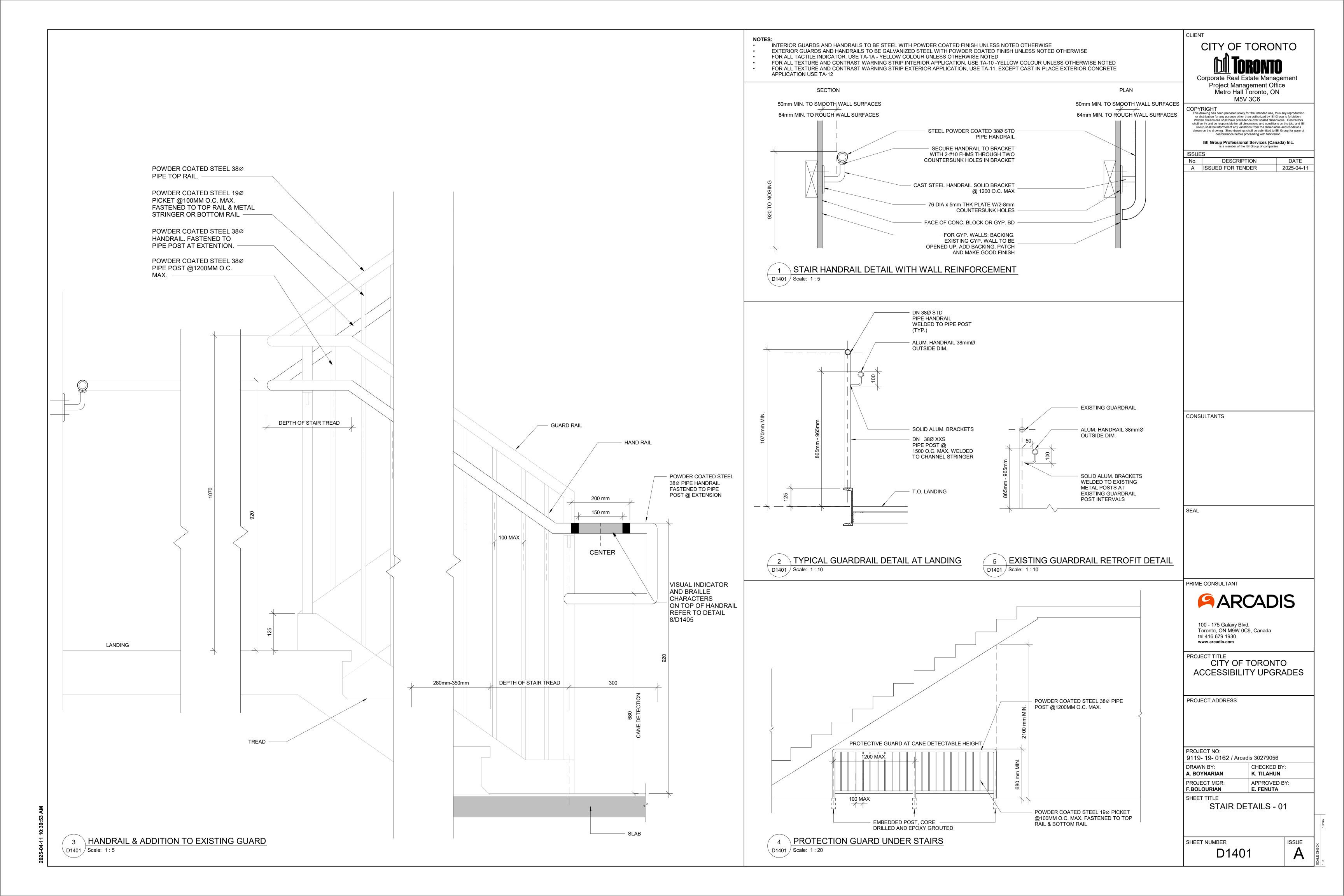


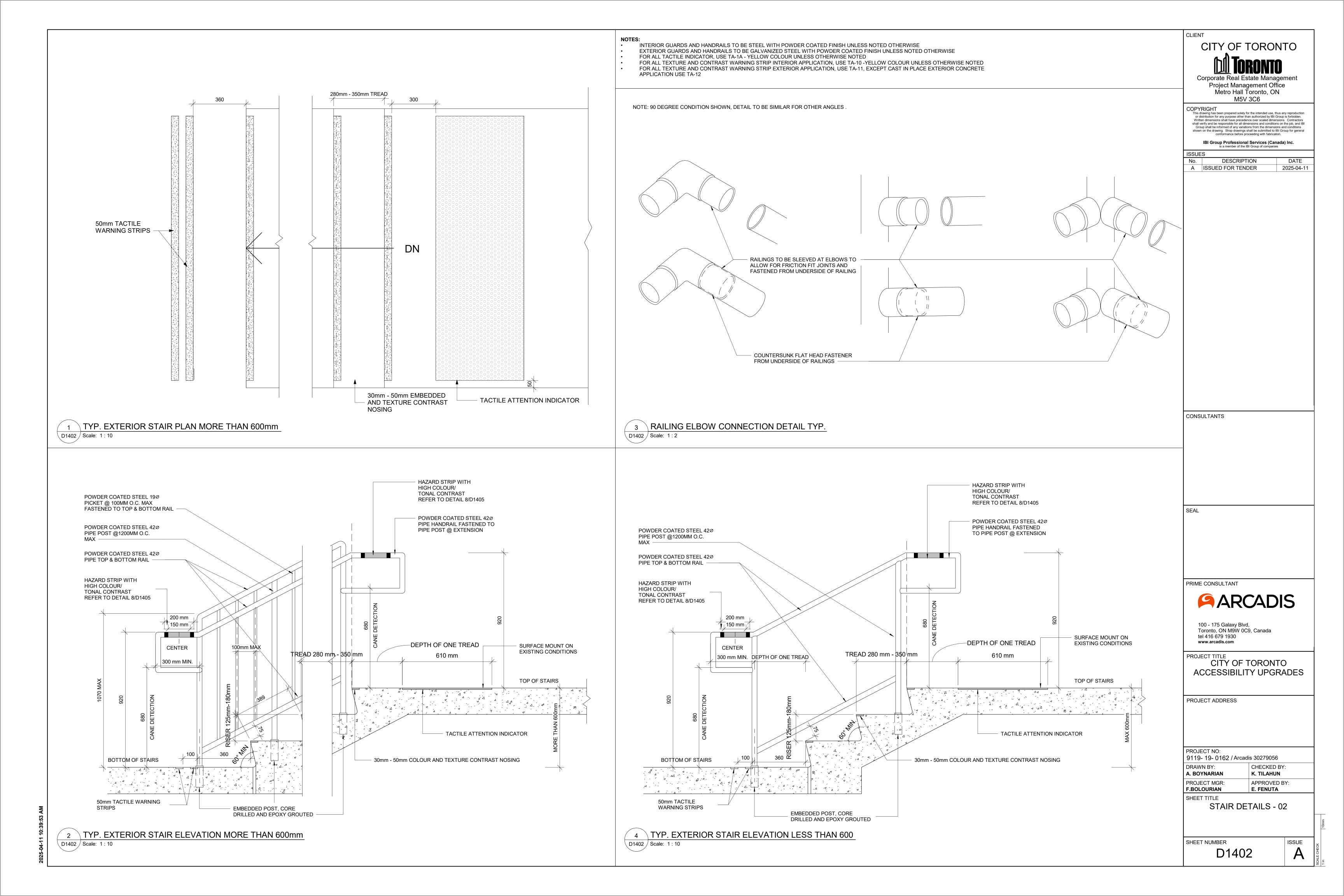


	RESCRIED	RESERVED.	COPY This or Wri shall Gi show	CITY OF TORONTO Corporate Real Estate Management Project Management Office Metro Hall Toronto, ON M5V 3C6 PYRIGHT Is drawing has been prepared solely for the intended use, thus any reproduction or distribution for any purpose other than authorized by IBI Group is forbidden. If then dimensions shall have precedence over scaled dimensions. Contractors all verify and be responsible for all dimensions and conditions on the job, and IBI Group shall be informed of any variations from the dimensions and conditions own on the drawing. Shop drawings shall be submitted to IBI Group for general conformance before proceeding with fabrication. IBI Group Professional Services (Canada) Inc. is a member of the IBI Group of companies
	RESTRUCTO	RESERVED.	SEAL	ISULTANTS L ME CONSULTANT
2025-04-11 10:39:53 AM	RESTRUCTO	at Stanted	PRO. PRO. PRO. 9115 DRAW A. BC PRO. F.BO SHEE	DECT NO: 9- 19- 0162 / Arcadis 30279056 WN BY: OYNARIAN DECT MGR: DLOURIAN ET TITLE RECEPTION DESK WITH TEMPERED GLASS MILLWORK ET NUMBER D1305 ARCADIS 100 - 175 Galaxy Blvd, Toronto, ON M9W 0C9, Canada tel 416 679 1930 www.arcadis.com DJECT TITLE CITY OF TORONTO ACCESSIBILITY UPGRADES DJECT ADDRESS DJECT NO: 9- 19- 0162 / Arcadis 30279056 WN BY: CHECKED BY: K. TILAHUN DECT MGR: APPROVED BY: E. FENUTA ET TITLE RECEPTION DESK WITH TEMPERED GLASS MILLWORK ET NUMBER D1305 A D1305



A





NOTES:

INTERIOR GUARDS AND HANDRAILS TO BE STEEL WITH POWDER COATED FINISH UNLESS NOTED OTHERWISE

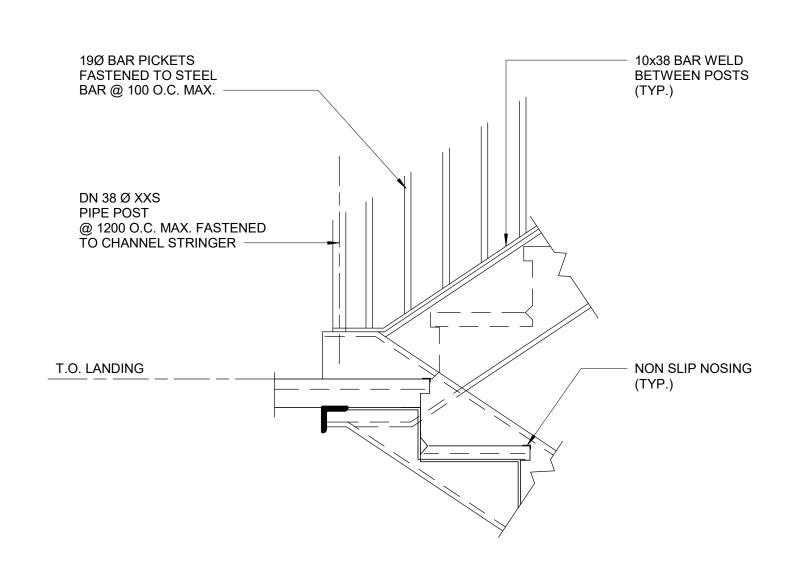
EXTERIOR GUARDS AND HANDRAILS TO BE GALVANIZED STEEL WITH POWDER COATED FINISH UNLESS NOTED OTHERWISE

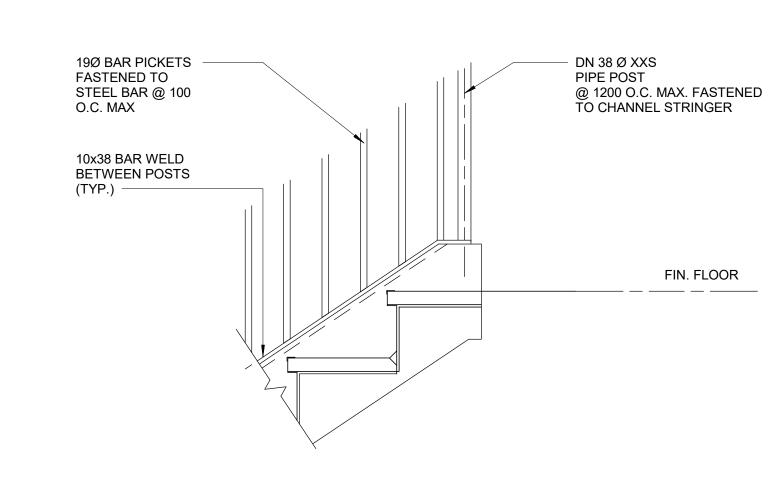
FOR ALL TACTILE INDICATOR, USE TA-1A - YELLOW COLOUR UNLESS OTHERWISE NOTED

FOR ALL TEXTURE AND CONTRAST WARNING STRIP INTERIOR APPLICATION, USE TA-10 -YELLOW COLOUR UNLESS OTHERWISE NOTED FOR ALL TEXTURE AND CONTRAST WARNING STRIP EXTERIOR APPLICATION, USE TA-11, EXCEPT CAST IN PLACE EXTERIOR CONCRETE

APPLICATION USE TA-12

10x38 BAR FASTENED 19Ø BAR PICKETS FASTENED TO BETWEEN POSTS STEEL BAR @ 100 O.C. MAX NON SLIP NOSING (TYP.) DN 38 Ø XXS PIPE POST @ 1200 O.C. MAX. FASTENED TO CHANNEL STRINGER





CONSULTANTS

CLIENT

CITY OF TORONTO

Corporate Real Estate Management

Project Management Office Metro Hall Toronto, ON M5V 3C6

COPYRIGHT

This drawing has been prepared solely for the intended use, thus any reproduction or distribution for any purpose other than authorized by IBI Group is forbidden. Written dimensions shall have precedence over scaled dimensions. Contractors shall verify and be responsible for all dimensions and conditions on the job, and IBI Group shall be informed of any variations from the dimensions and conditions shown on the drawing. Shop drawings shall be submitted to IBI Group for general conformance before proceeding with fabrication.

IBI Group Professional Services (Canada) Inc. is a member of the IBI Group of companies

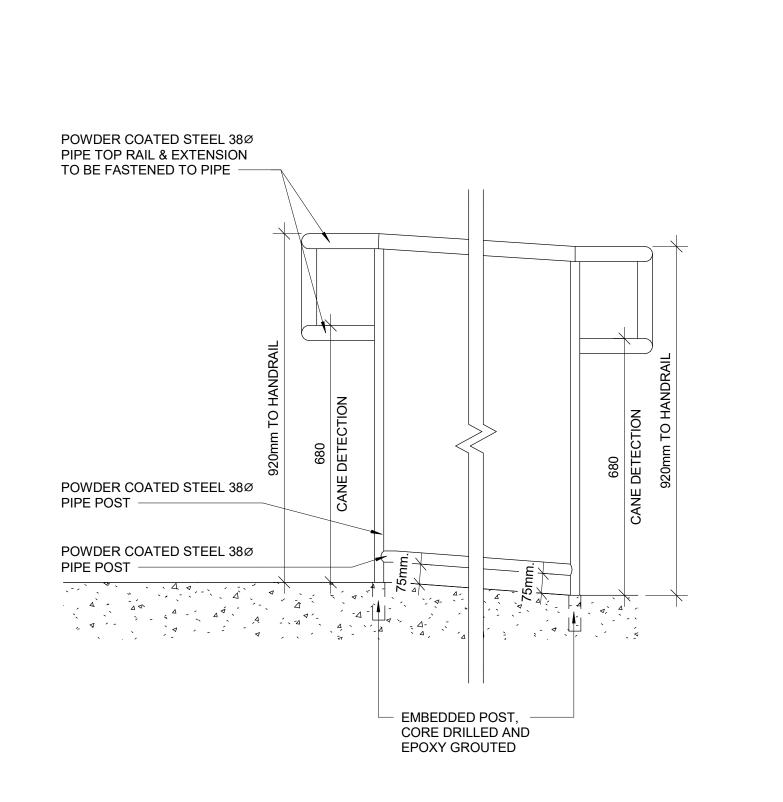
DESCRIPTION

A ISSUED FOR TENDER

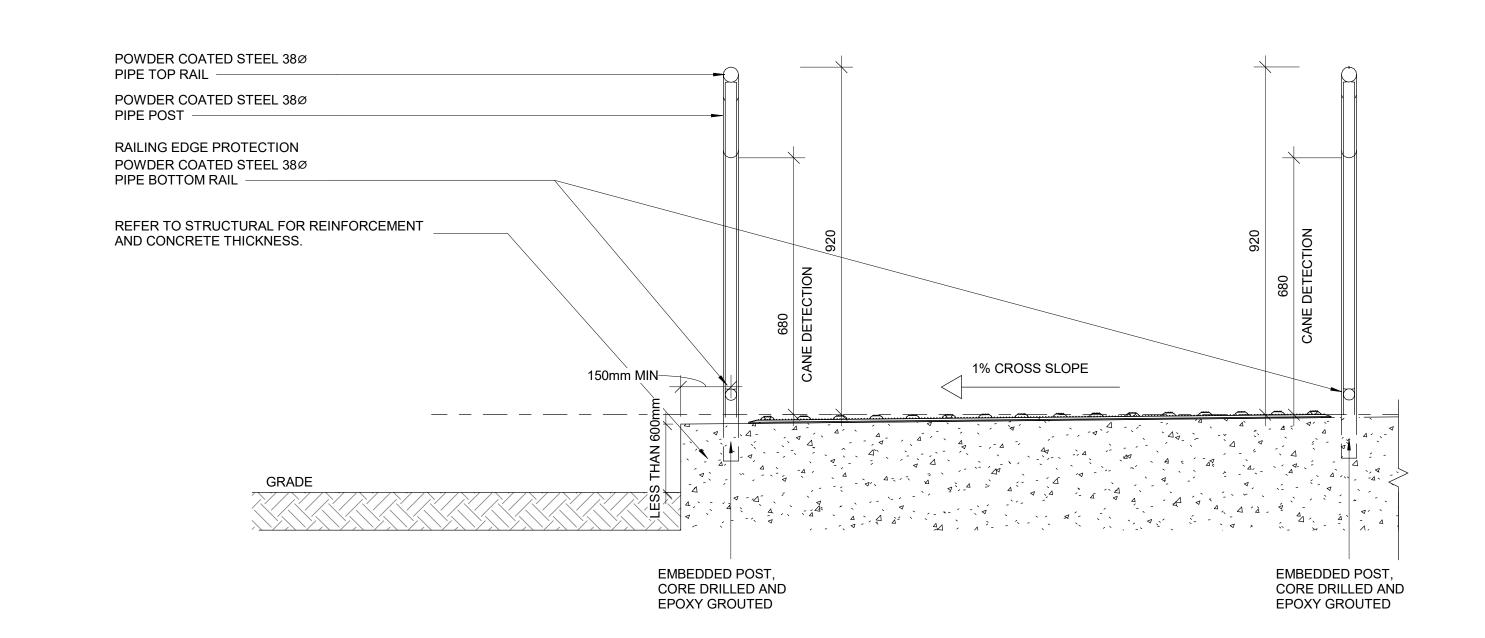
DATE

2025-04-11

✓ 1 TYP. GUARDRAIL CONNECTION DETAIL AT STEEL STRINGER D1403 Scale: 1:10



2 ELEVATION OF GUARDRAIL FOR RAMP AT GRADE DIFFERENCE LESS THAN 600 MM D1403 / Scale: 1:10



3 SECTION OF GUARDRAIL FOR RAMP AT GRADE DIFFERENCE LESS THAN 600 MM D1403 Scale: 1:10

SEAL

PRIME CONSULTANT



100 - 175 Galaxy Blvd, Toronto, ON M9W 0C9, Canada tel 416 679 1930 www.arcadis.com

PROJECT TITLE CITY OF TORONTO ACCESSIBILITY UPGRADES

PROJECT ADDRESS

PROJECT NO:

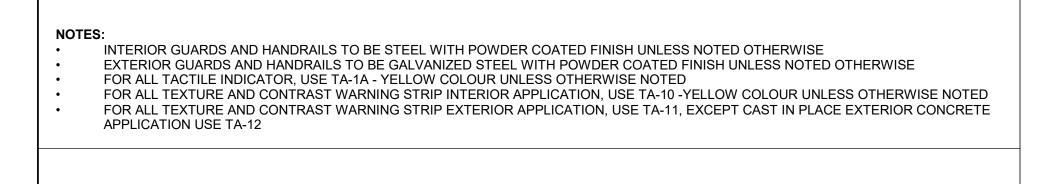
9119- 19- 0162 / Arcadis 30279056 DRAWN BY: CHECKED BY: A. BOYNARIAN K. TILAHUN

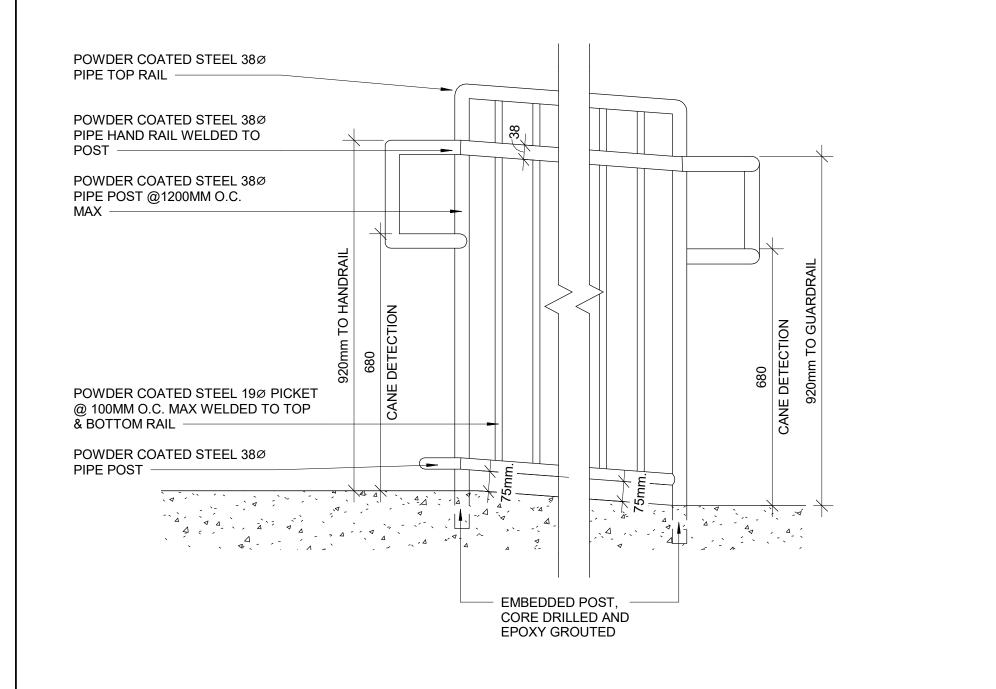
PROJECT MGR APPROVED BY: E. FENUTA F.BOLOURIAN SHEET TITLE

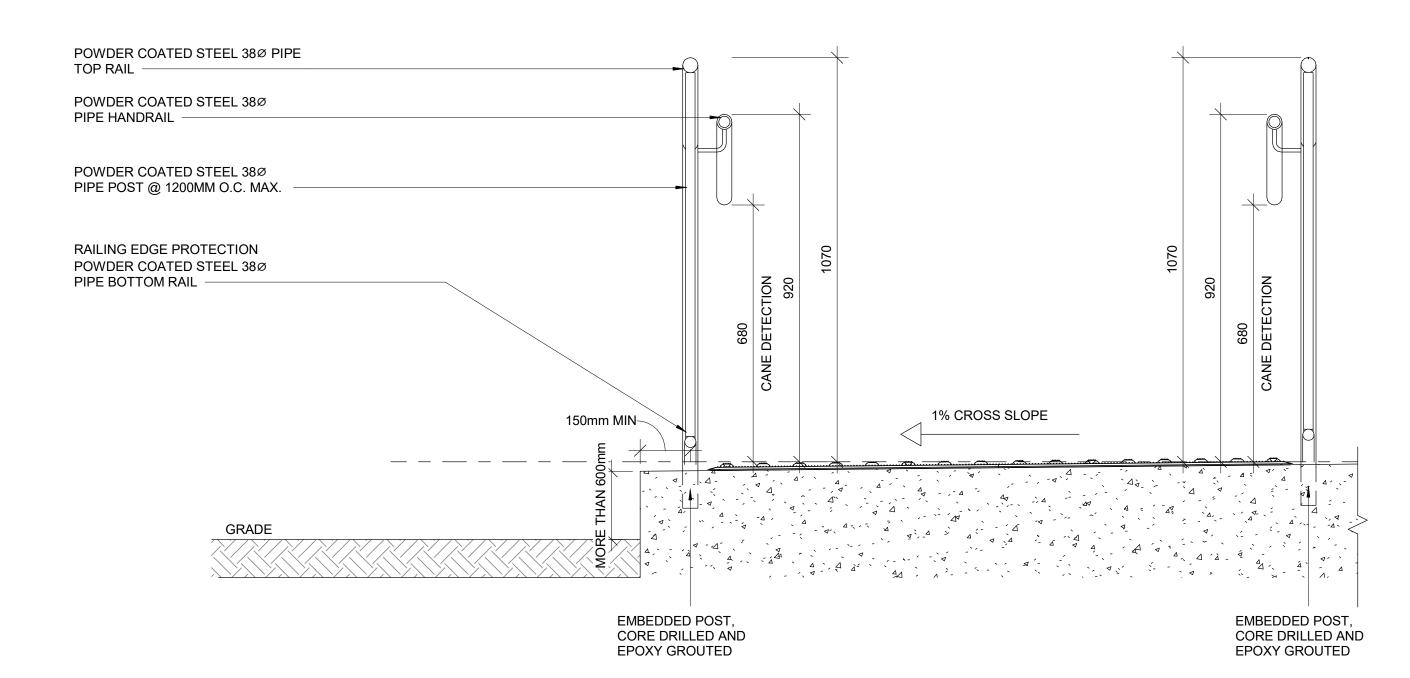
RAMP DETAILS - 01

SHEET NUMBER

D1403







1 ELEVATION OF GUARDRAIL FOR RAMP AT GRADE DIFFERENCE MORE THAN 600 MM D1404 Scale: 1:10

2 SECTION OF GUARDRAIL FOR RAMP AT GRADE DIFFERENCE MORE THAN 600 MM D1404 | Scale: 1:10

CLIENT CITY OF TORONTO Corporate Real Estate Management Project Management Office Metro Hall Toronto, ON

COPYRIGHT

This drawing has been prepared solely for the intended use, thus any reproduction or distribution for any purpose other than authorized by IBI Group is forbidden. Written dimensions shall have precedence over scaled dimensions. Contractors shall verify and be responsible for all dimensions and conditions on the job, and IBI Group shall be informed of any variations from the dimensions and conditions shown on the drawing. Shop drawings shall be submitted to IBI Group for general conformance before proceeding with fabrication.

IBI Group Professional Services (Canada) Inc. is a member of the IBI Group of companies

M5V 3C6

DESCRIPTION DATE A ISSUED FOR TENDER 2025-04-11

SEAL

CONSULTANTS

PRIME CONSULTANT

ARCADIS

100 - 175 Galaxy Blvd, Toronto, ON M9W 0C9, Canada tel 416 679 1930 www.arcadis.com

PROJECT TITLE CITY OF TORONTO ACCESSIBILITY UPGRADES

PROJECT ADDRESS

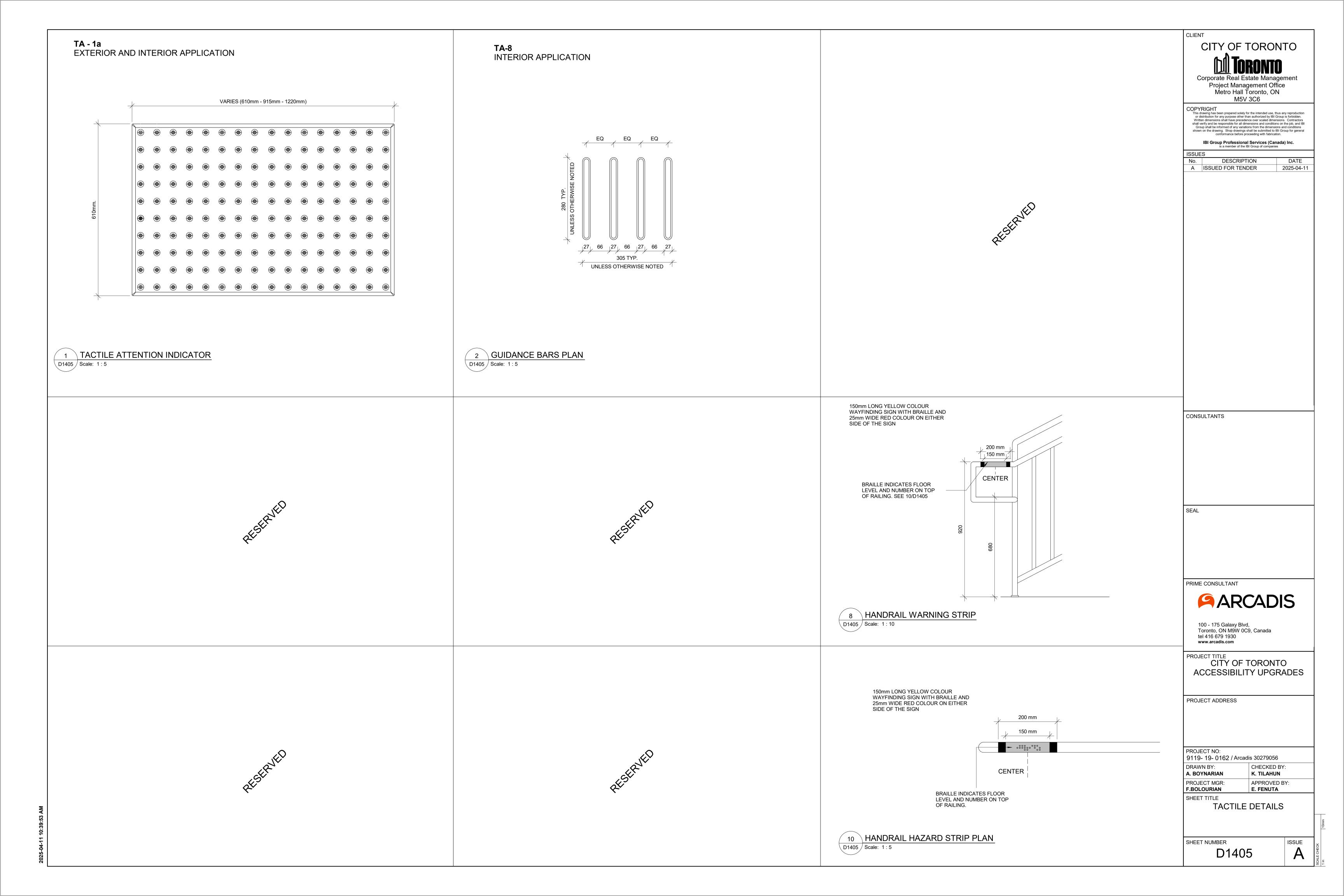
PROJECT NO:

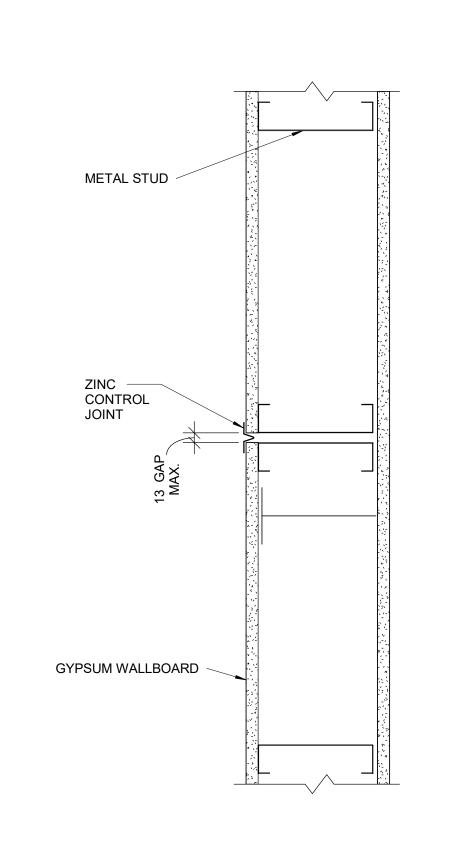
9119- 19- 0162 / Arcadis 30279056 DRAWN BY: CHECKED BY:

K. TILAHUN A. BOYNARIAN APPROVED BY: **E. FENUTA** PROJECT MGR: F.BOLOURIAN

SHEET TITLE RAMP DETAILS - 02

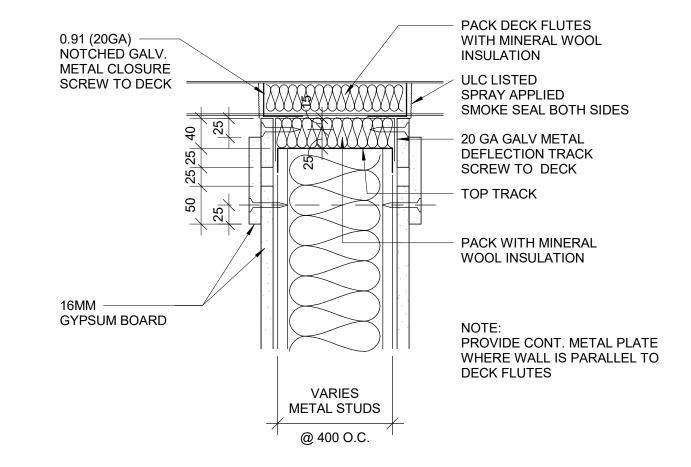
SHEET NUMBER D1404



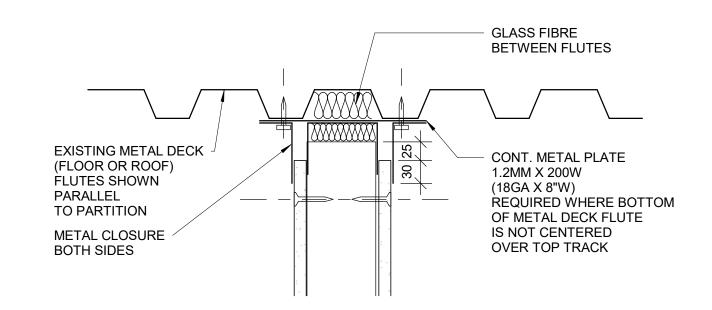


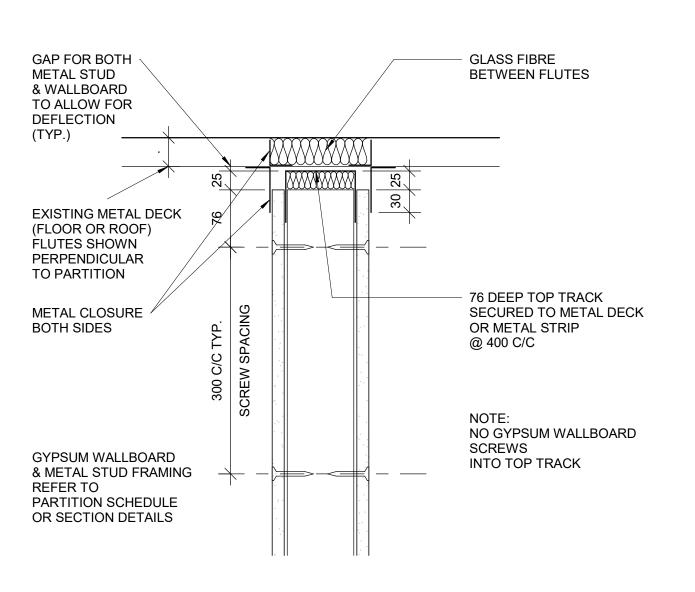
1 CONTROL JOINT PLAN DETAIL - DRYWALL



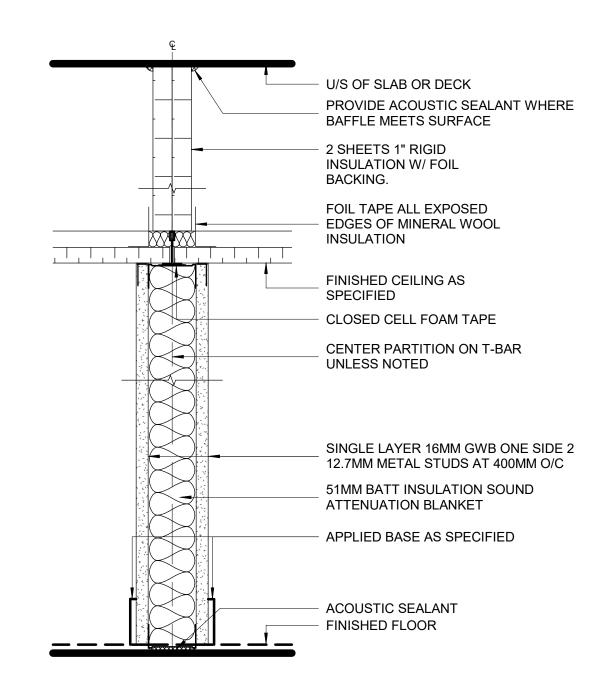


3 HEAD DRYWALL FIRE RATED PARTITION D1501 Scale: 1:5





4 HEAD FULL HEIGHT DRYWALL PARTITION - NON RATED D1501 Scale: 1:5



NOTE: ANCHOR TOP TRACK TO T-BAR WITH CLIPS OR FASTENERS DO NOT SCREW TO MAIN T's

5 DRYWALL - ACOUSTICAL TREATMENT ABOVE CEILING

CITY OF TORONTO Project Management Office Metro Hall Toronto, ON M5V 3C6 COPYRIGHT

This drawing has been prepared solely for the intended use, thus any reproduction or distribution for any purpose other than authorized by IBI Group is forbidden. Written dimensions shall have precedence over scaled dimensions. Contractors shall verify and be responsible for all dimensions and conditions on the job, and IBI Group shall be informed of any variations from the dimensions and conditions shown on the drawing. Shop drawings shall be submitted to IBI Group for general conformance before proceeding with fabrication.

CLIENT

IBI Group Professional Services (Canada) Inc. is a member of the IBI Group of companies

DESCRIPTION DATE A ISSUED FOR TENDER 2025-04-11

SEAL

CONSULTANTS

PRIME CONSULTANT

ARCADIS

100 - 175 Galaxy Blvd, Toronto, ON M9W 0C9, Canada tel 416 679 1930 www.arcadis.com

PROJECT TITLE CITY OF TORONTO ACCESSIBILITY UPGRADES

PROJECT ADDRESS

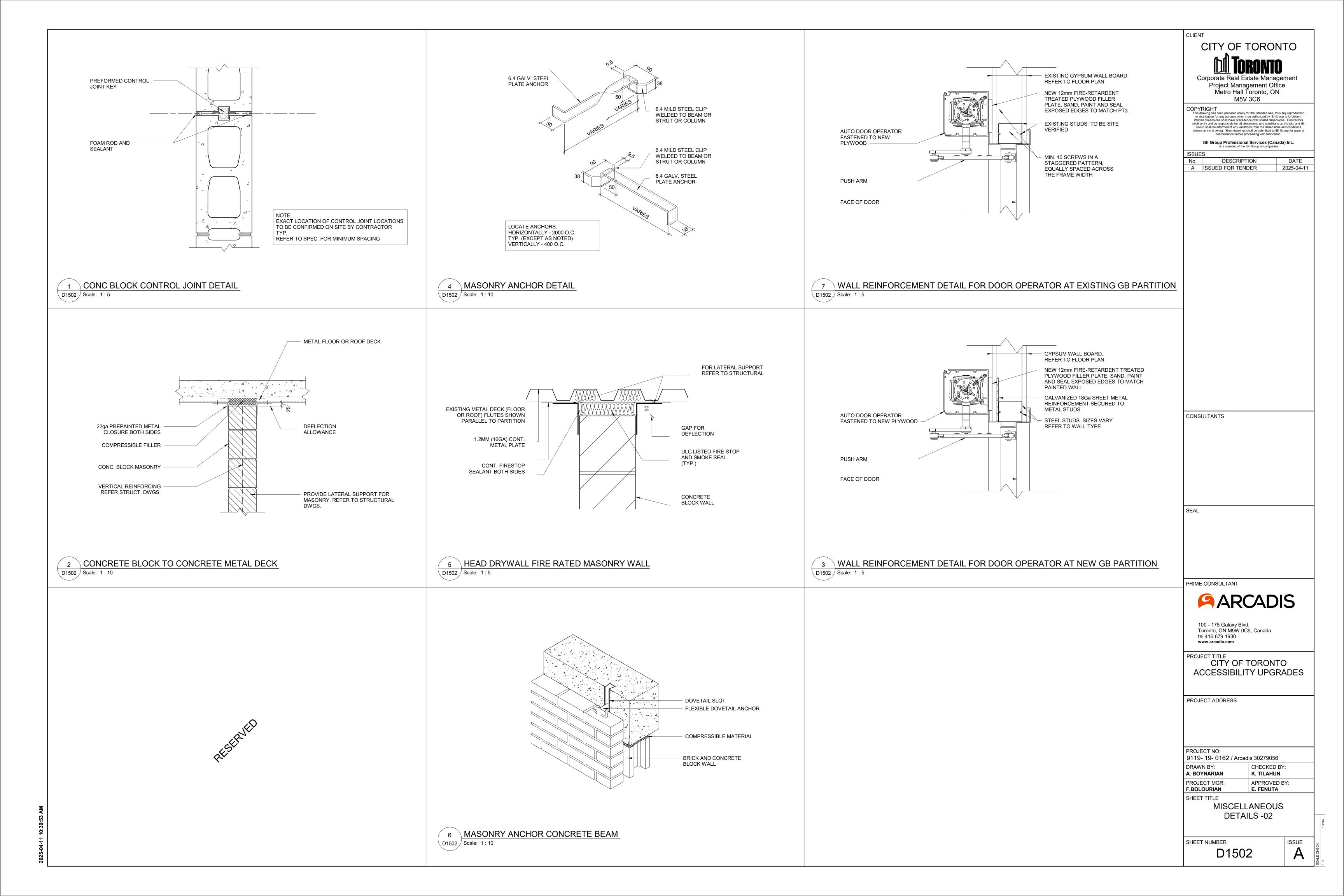
PROJECT NO:


9119- 19- 0162 / Arcadis 30279056 DRAWN BY: CHECKED BY: A. BOYNARIAN K. TILAHUN PROJECT MGR: APPROVED BY:

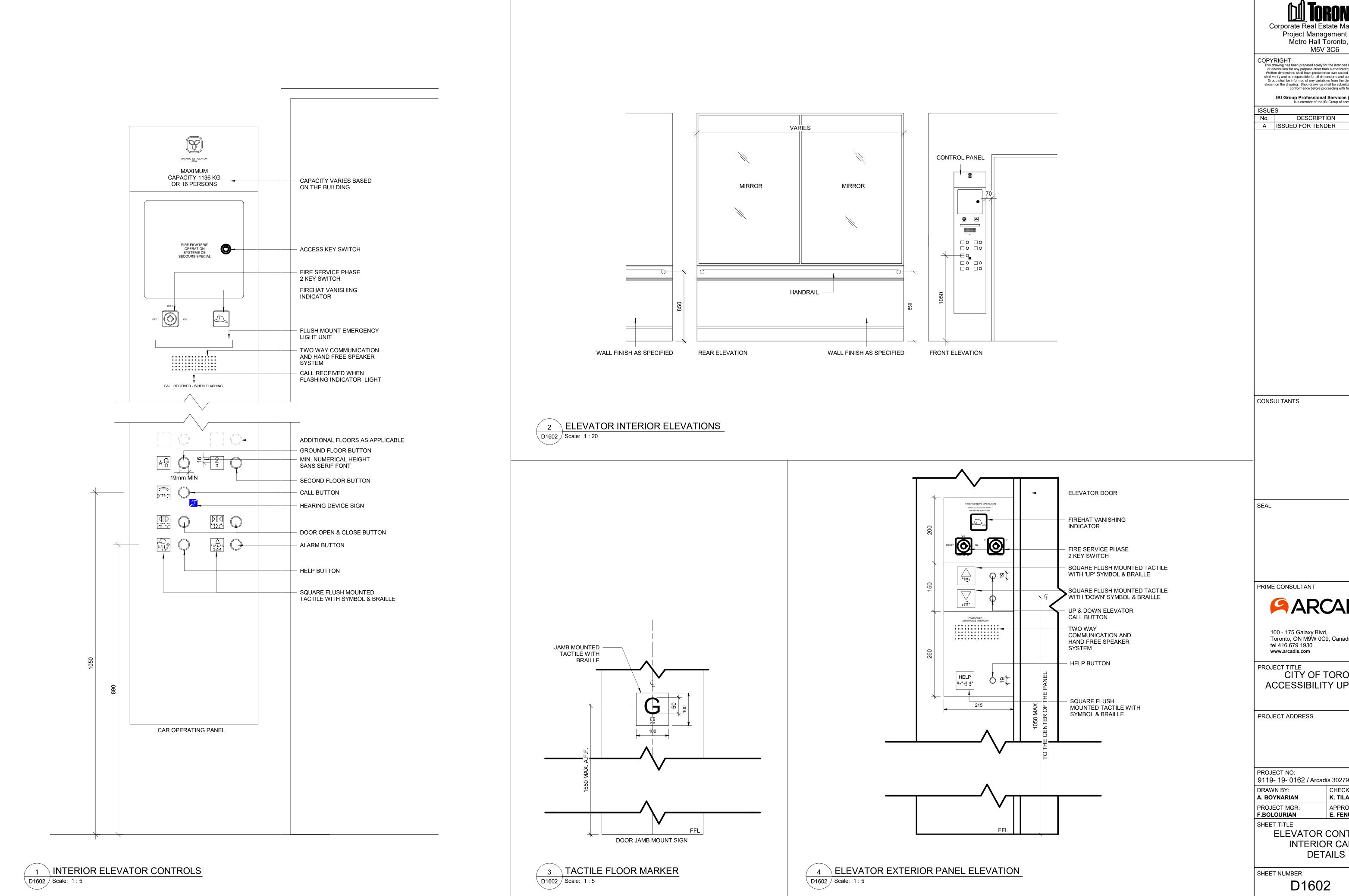
E. FENUTA F.BOLOURIAN SHEET TITLE **MISCELLANEOUS** DETAILS - 01

SHEET NUMBER

D1501







CITY OF TORONTO Corporate Real Estate Management Project Management Office Metro Hall Toronto, ON

CLIENT

COPYRIGHT

This drawing has been prepared solely for the intended use, thus any reproduction or distribution for any purpose other than authorized by IBI Group is forbidden. Written dimensions shall have precedence over scaled dimensions. Contractors shall verify and be responsible for all dimensions and conditions on the job, and IBI Group shall be informed of any variations from the dimensions and conditions shown on the drawing. Shop drawings shall be submitted to IBI Group for general conformance before proceeding with fabrication.

IBI Group Professional Services (Canada) Inc. is a member of the IBI Group of companies

DESCRIPTION DATE A ISSUED FOR TENDER 2025-04-11

ARCADIS

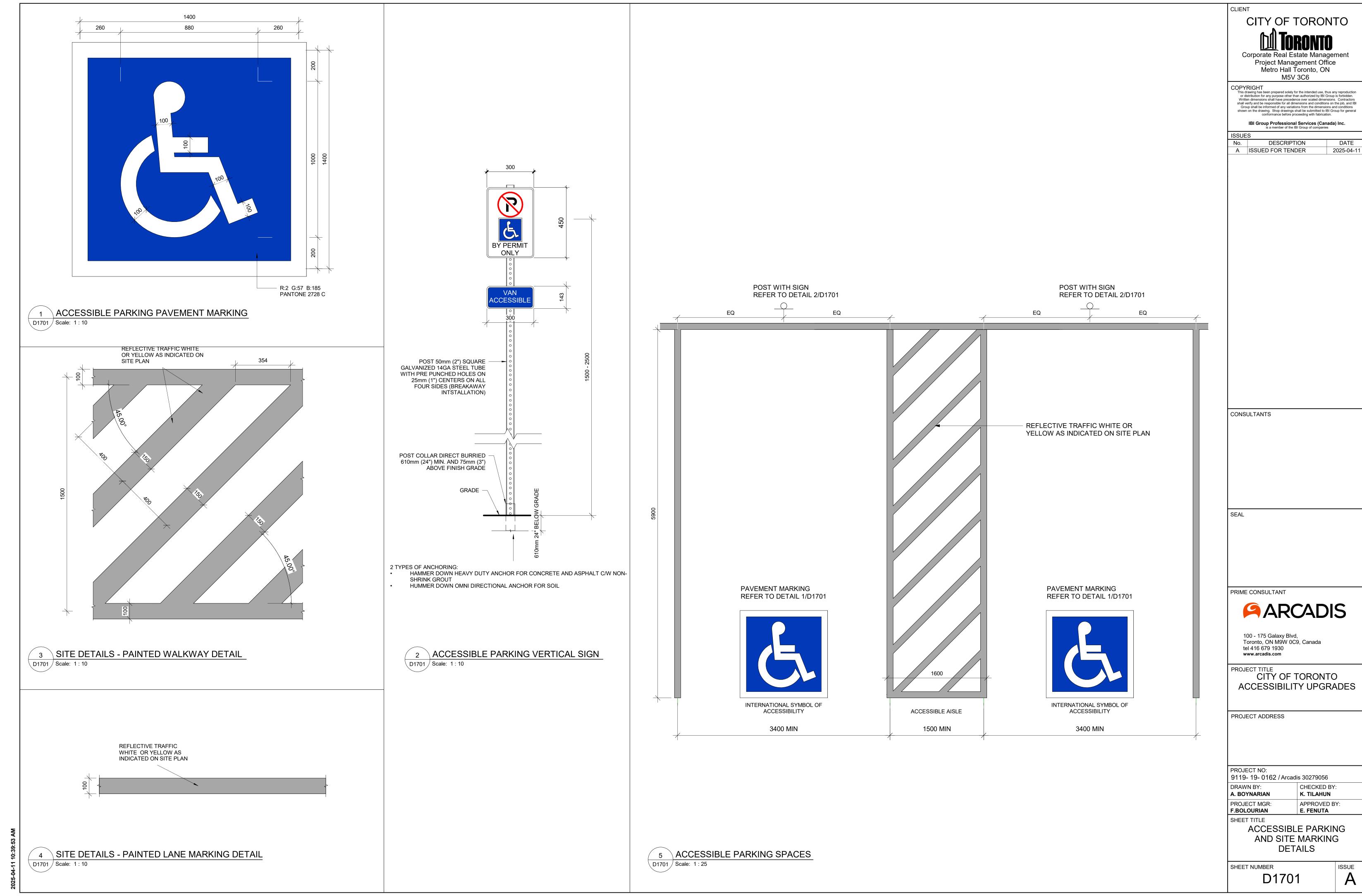
100 - 175 Galaxy Blvd, Toronto, ON M9W 0C9, Canada tel 416 679 1930

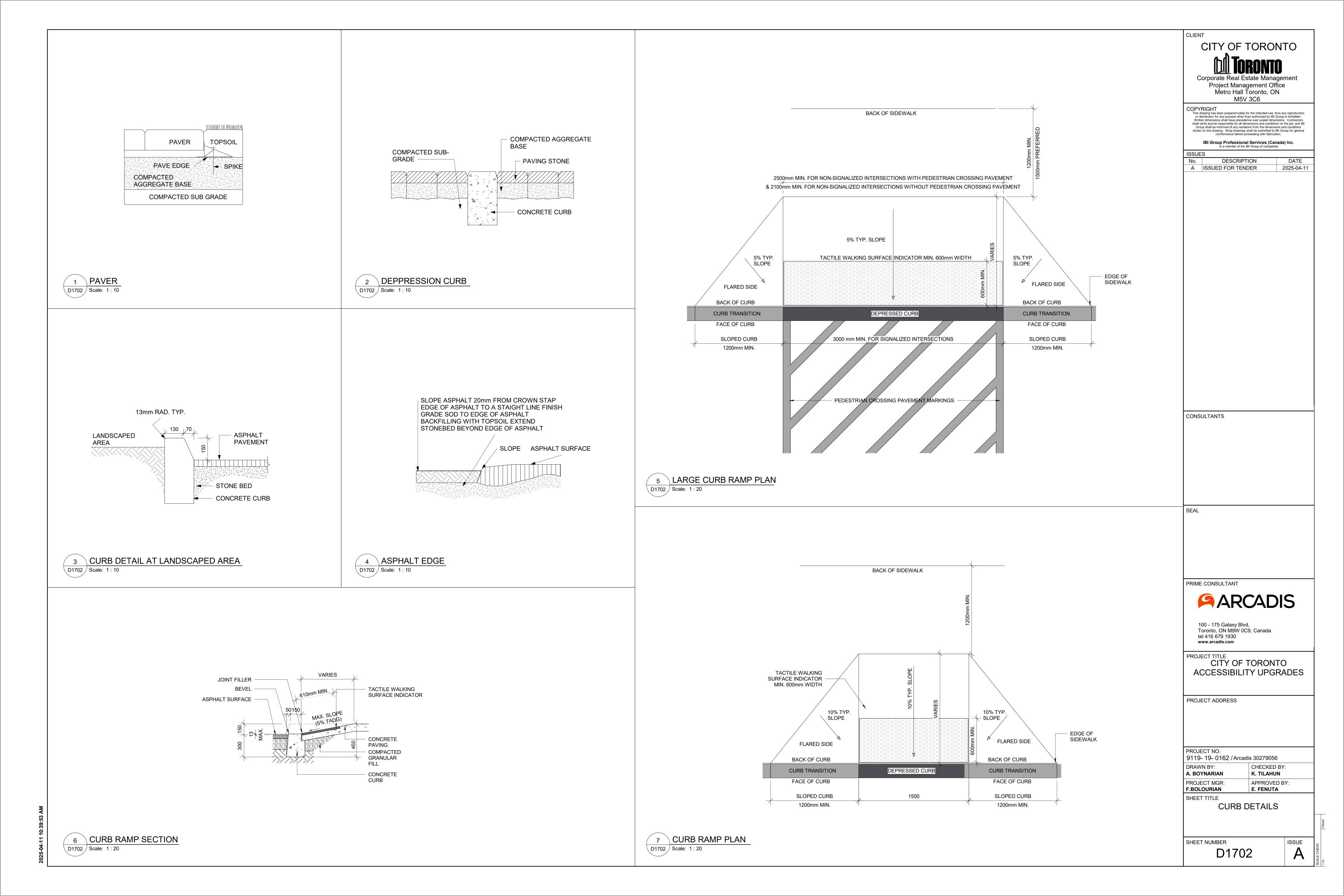
CITY OF TORONTO ACCESSIBILITY UPGRADES

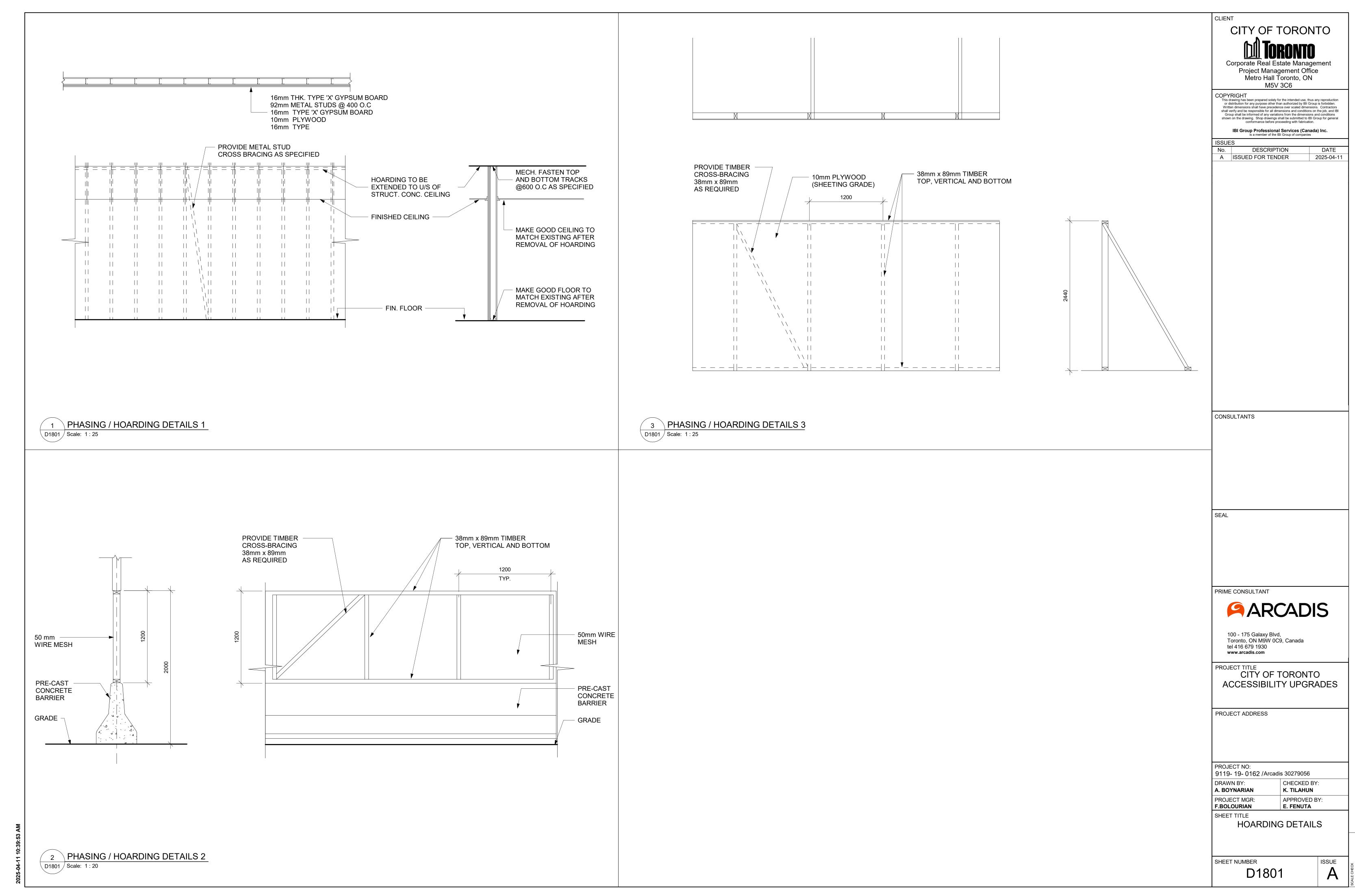
9119- 19- 0162 / Arcadis 30279056

CHECKED BY: K. TILAHUN APPROVED BY: **E. FENUTA**

ELEVATOR CONTROL & INTERIOR CABIN







UNIVERS - CONDENSED

Base font used throughout the signage for the City of Toronto


ABCDEFGHIJKLMNOPQRSTUVWXYZ abcdefghijklmnopqrstuvwxyz 1234567890

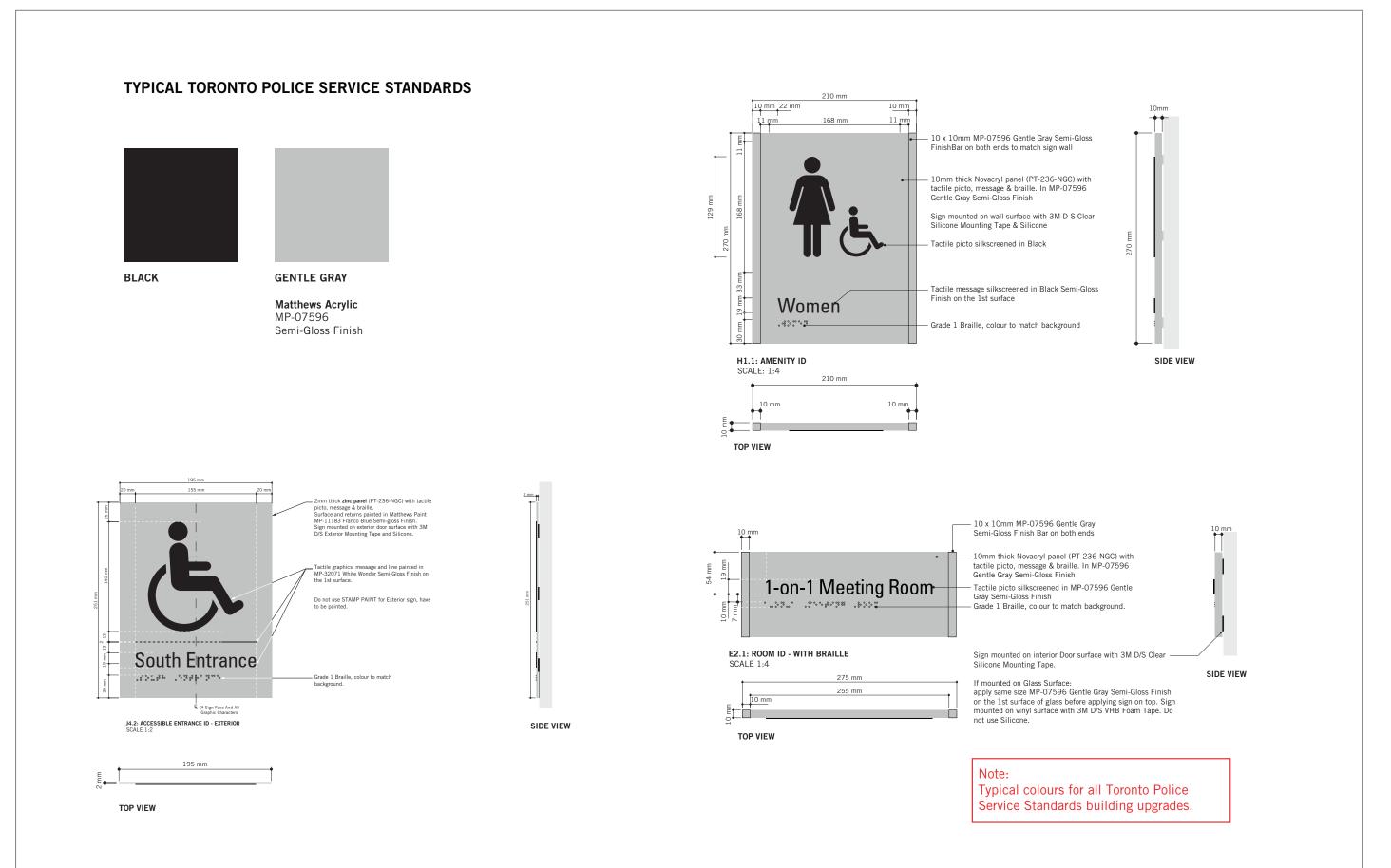
UNIVERS - BOLD CONDENSE
Used for numeric identifiers,
eg: Stairwell IDs or Building
Street Number


ABCDEFGHIJKLMNOPQRSTUVWXYZ abcdefghijklmnopqrstuvwxyz 1234567890

GRADE 1 BRAILLE









PROJECT MGR:

SHEET TITLE

SHEET NUMBER

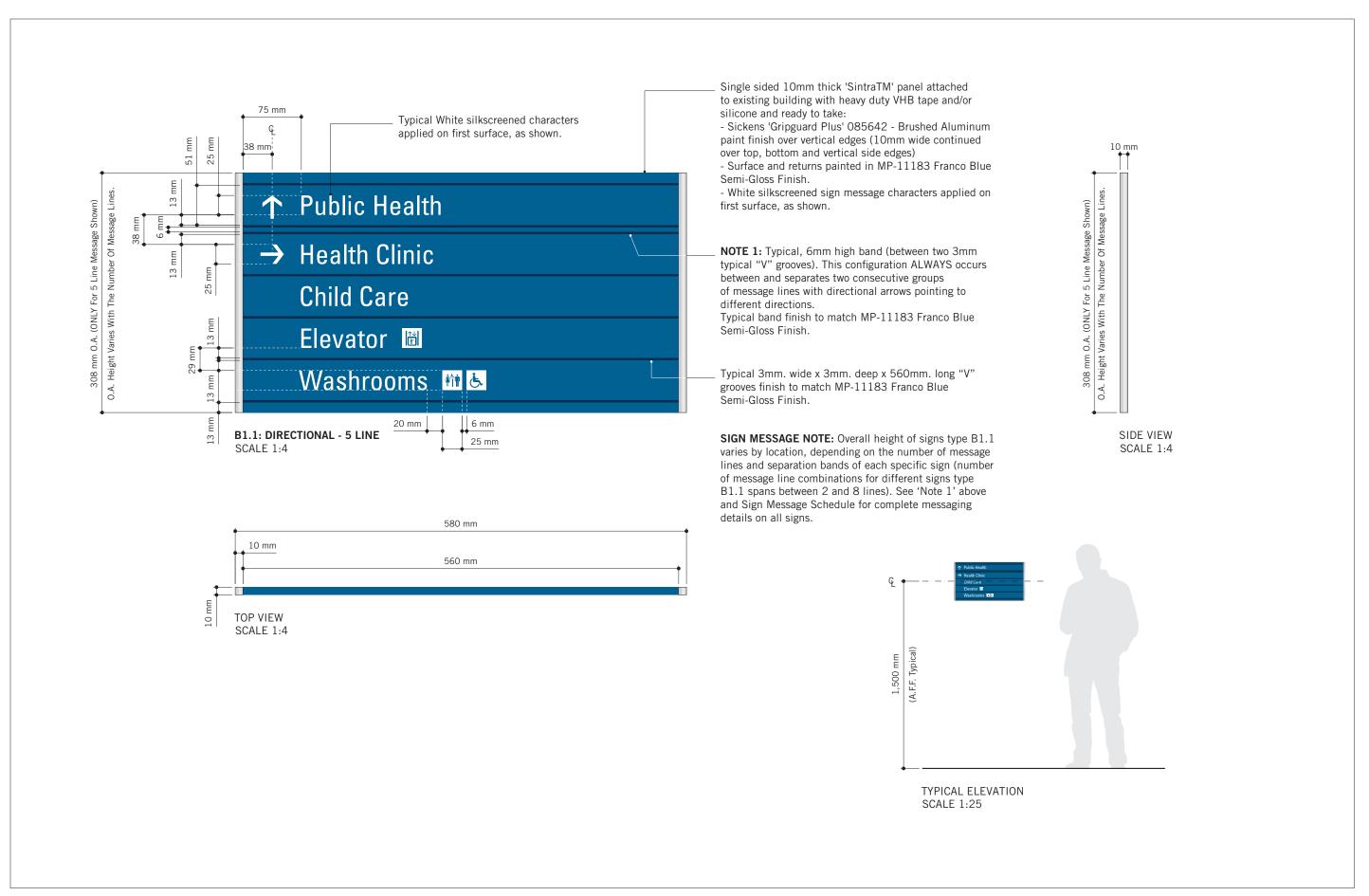
APPROVED BY:


ISSUE

SIGNAGE & WAYFINDING DETAILS

D1901

GENERAL SPECIFICATIONS







M5V 3C6

COPYRIGHT

This drawing has been prepared solely for the intended use, thus any reproduction or distribution for any purpose other than authorized by IBI Group is forbidden. Written dimensions shall have precedence over scaled dimensions. Contractors shall verify and be responsible for all dimensions and conditions on the job, and IBI Group shall be informed of any variations from the dimensions and conditions shown on the drawing. Shop drawings shall be submitted to IBI Group for general conformance before proceeding with fabrication.

TORONTO, ON

IBI Group Professional Services (Canada) Inc. is a member of the IBI Group of companies

 ISSUES
 No.
 DESCRIPTION
 DATE

 A
 ISSUED FOR TENDER
 2025-04-11

CONSULTANTS

SEAL

PRIME CONSULTANT

ARCADIS

100 - 175 Galaxy Blvd, Toronto, ON M9W 0C9, Canada tel 416 679 1930 www.arcadis.com

PROJECT TITLE
CITY OF TORONTO
ACCESSIBILITY UPGRADES

PROJECT ADDRESS

GROUP 03 BUILDINGS

 PROJECT NO:
 9119 – 19 – 0162 / Arcadis 30279056

 DRAWN BY:
 CHECKED BY:

 M.LOW
 C.D. SCHNOBB

 PROJECT MGR:
 APPROVED BY:

PROJECT MGR:
R. DALY

SHEET TITLE
SIGNAGE & WAYFINDING

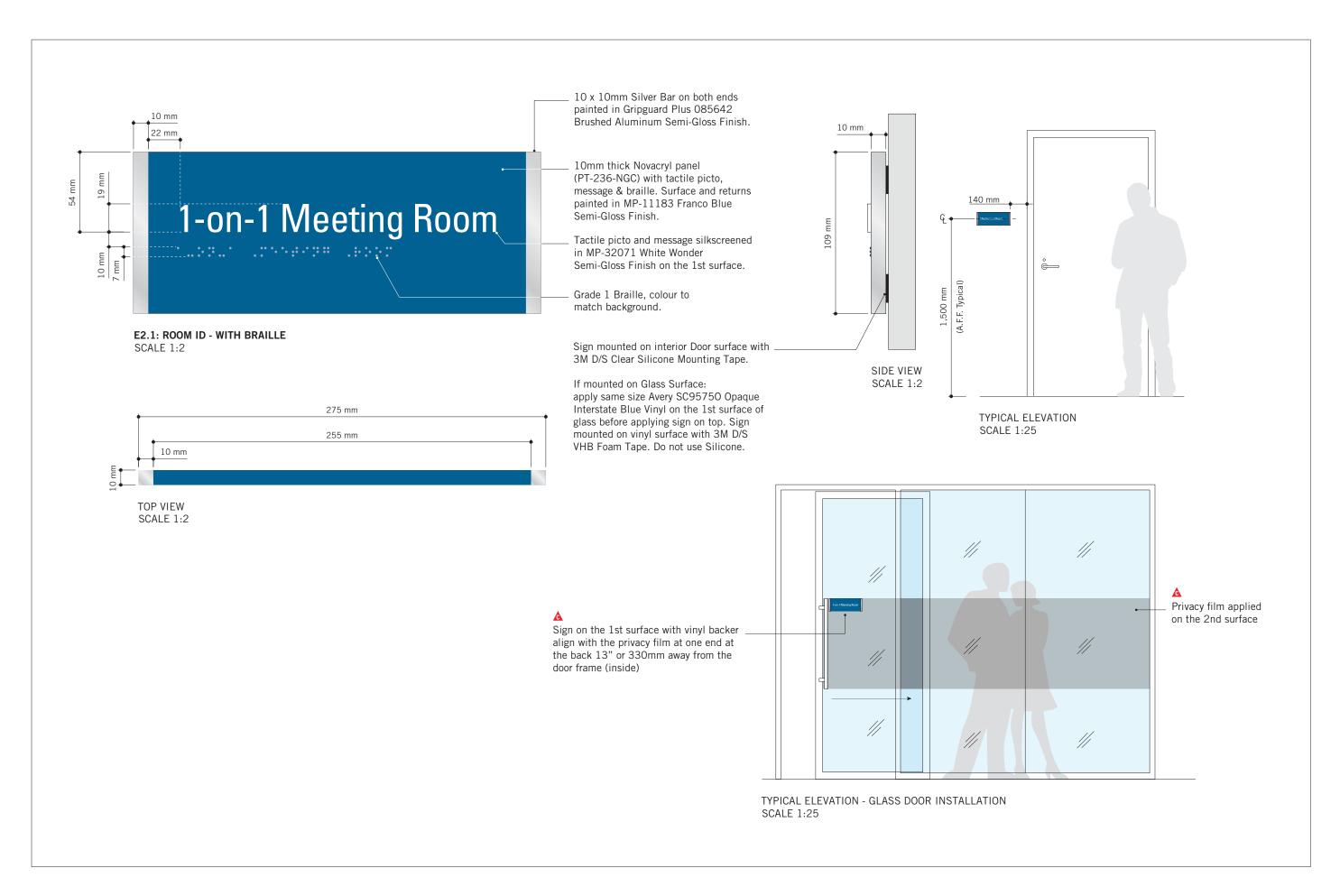
DETAILS

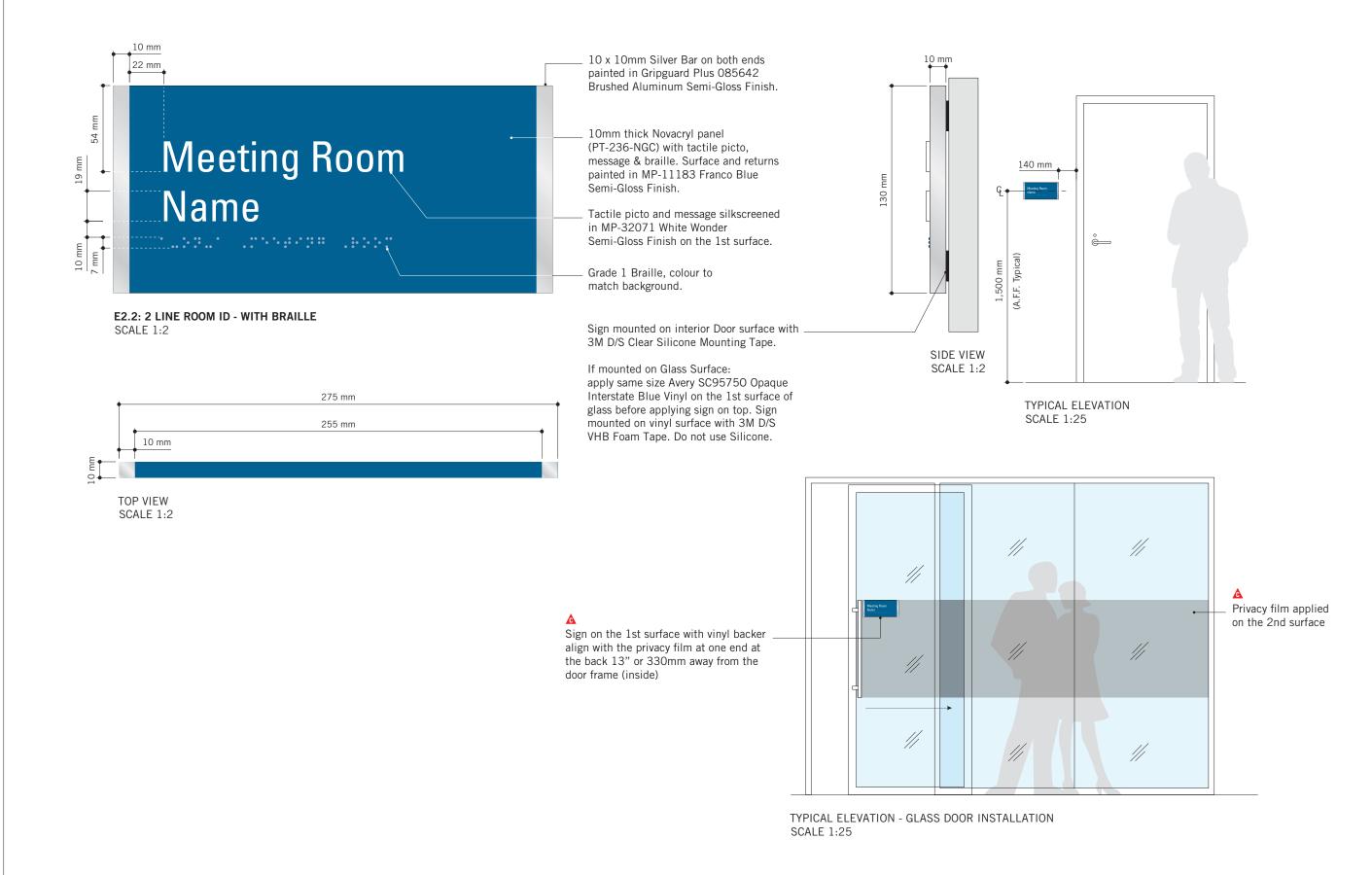
B1.1: DIRECTIONAL SIGNAGE

SHEET NUMBER ISSUE

D1902

2











COPYRIGHT

This drawing has been prepared solely for the intended use, thus any reproduction or distribution for any purpose other than authorized by IBI Group is forbidden. Written dimensions shall have precedence over scaled dimensions. Contractors shall verify and be responsible for all dimensions and conditions on the job, and IBI Group shall be informed of any variations from the dimensions and conditions shown on the drawing. Shop drawings shall be submitted to IBI Group for general conformance before proceeding with fabrication.

M5V 3C6

IBI Group Professional Services (Canada) Inc. is a member of the IBI Group of companies

ISSUESNo.DESCRIPTIONDATEAISSUED FOR TENDER2025-04-11

CONSULTANTS

SEAL

PRIME CONSULTANT

ARCADIS

100 - 175 Galaxy Blvd, Toronto, ON M9W 0C9, Canada tel 416 679 1930 www.arcadis.com

PROJECT TITLE
CITY OF TORONTO
ACCESSIBILITY UPGRADES

PROJECT ADDRESS

GROUP 03 BUILDINGS

PROJECT NO:
9119 – 19 – 0162 / Arcadis 30279056

DRAWN BY:
M.LOW

PROJECT MGR:
R. DALY

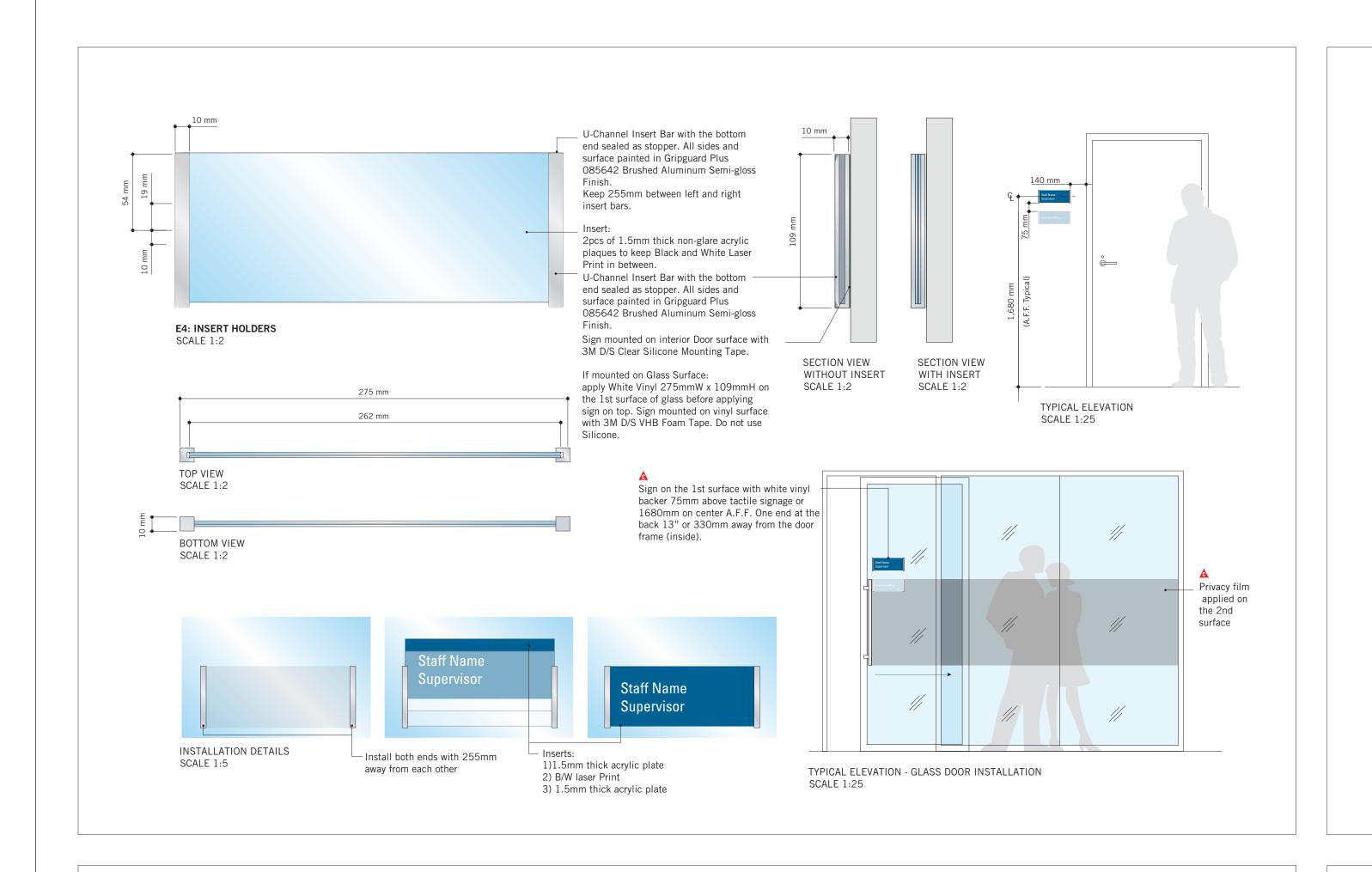
CHECKED BY:
C.D. SCHNOBB

SHEET TITLE
SIGNAGE & WAYFINDING
DETAILS

E2: ROOM ID

SHEET NUMBER ISSUE A

SSUE A



CITY OF TORONTO

TORONTO

55 John ST. TORONTO, ON M5V 3C6

COPYRIGHT

This drawing has been prepared solely for the intended use, thus any reproduction or distribution for any purpose other than authorized by IBI Group is forbidden. Written dimensions shall have precedence over scaled dimensions. Contractors shall verify and be responsible for all dimensions and conditions on the job, and IBI Group shall be informed of any variations from the dimensions and conditions shown on the drawing. Shop drawings shall be submitted to IBI Group for general conformance before proceeding with fabrication.

IBI Group Professional Services (Canada) Inc. is a member of the IBI Group of companies

 ISSUES

 No.
 DESCRIPTION
 DATE

 A
 ISSUED FOR TENDER
 2025-04-11

CONSULTANTS

SEAL

PRIME CONSULTANT

ARCADIS

100 - 175 Galaxy Blvd, Toronto, ON M9W 0C9, Canada tel 416 679 1930 www.arcadis.com

PROJECT TITLE
CITY OF TORONTO
ACCESSIBILITY UPGRADES

PROJECT ADDRESS

GROUP 03 BUILDINGS

ONOOL OS BOILDINGS

PROJECT NO: 9119 – 19 – 0162 / Arcadis 30279056

DRAWN BY:
M.LOW
C.D. SCHNOBB

PROJECT MGR:
R. DALY
CHECKED BY:
C.D. SCHNOBB

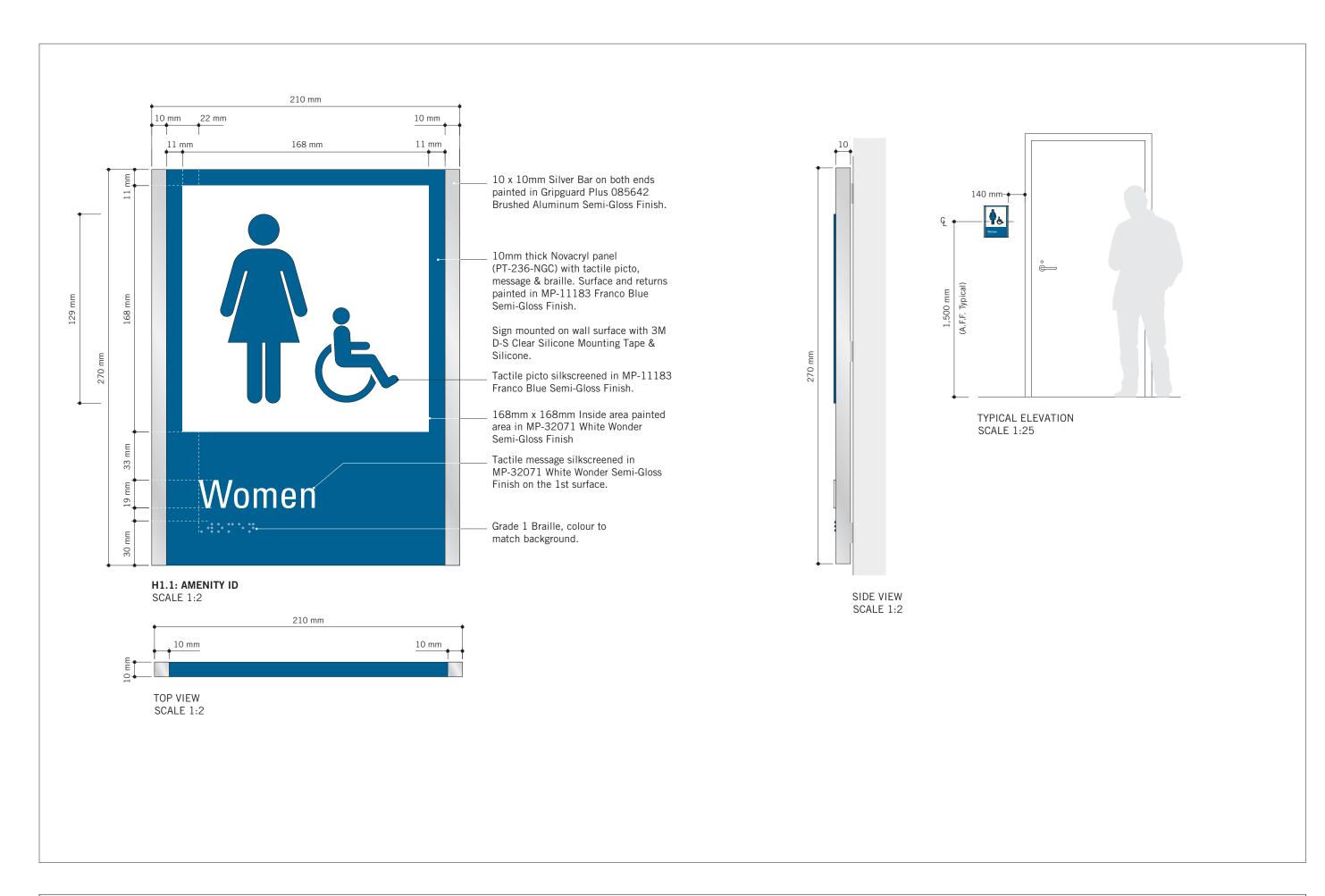
SIGNAGE & WAYFINDING

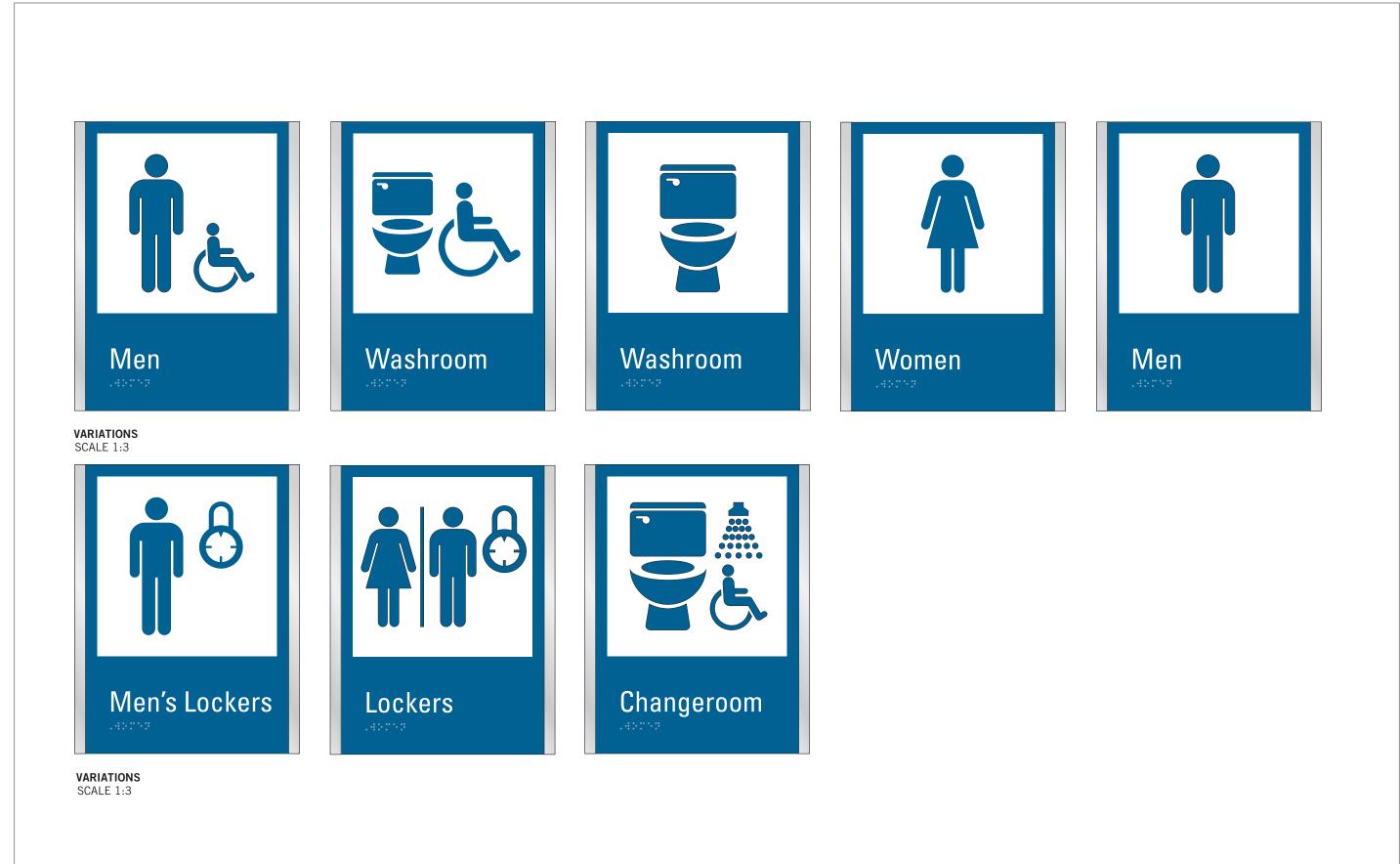
DETAILS E4: INSERT HOLDER

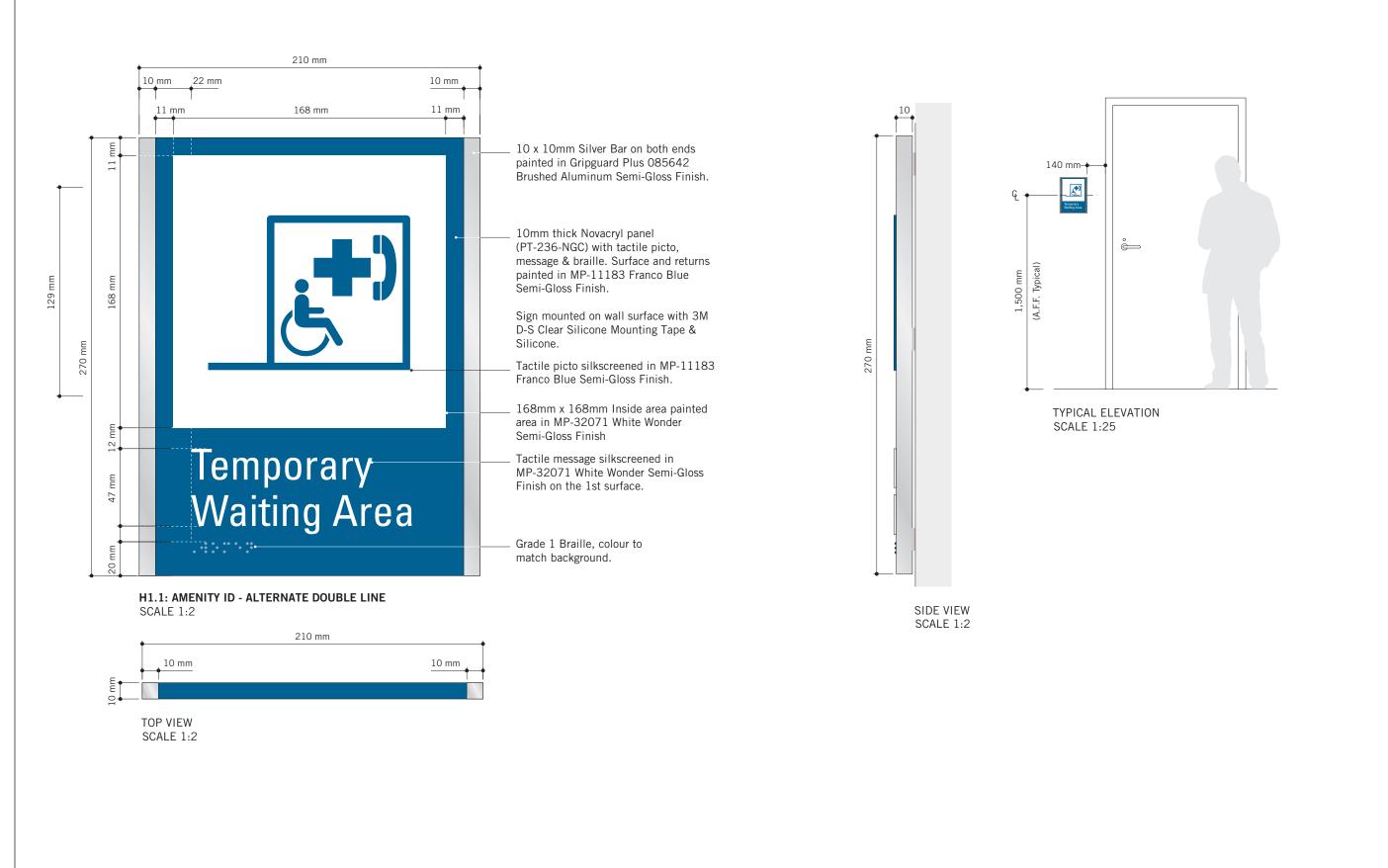
HEET NUMBER

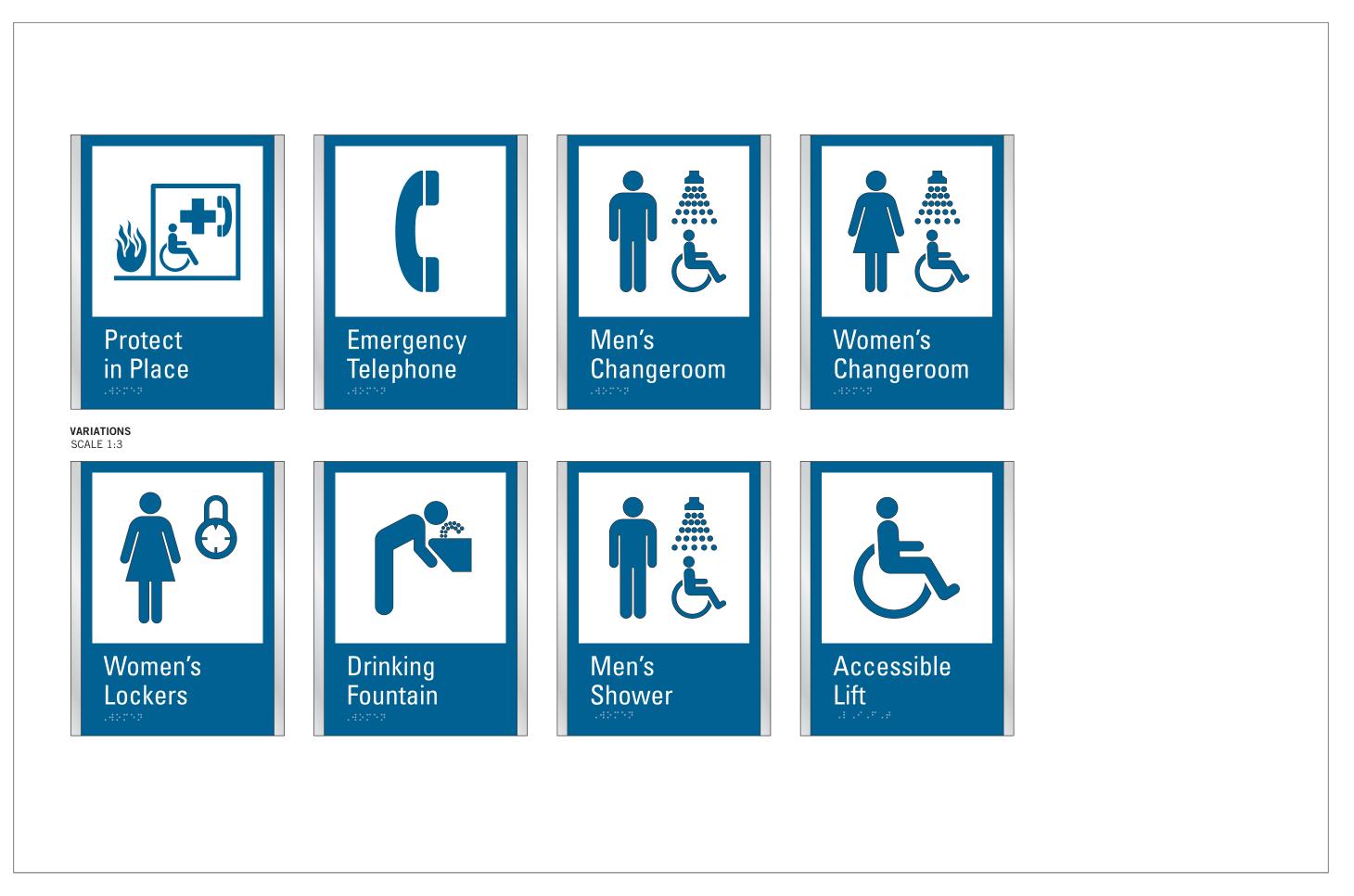
D1904 ISS

SSUE











55 John ST. TORONTO, ON M5V 3C6

COPYRIGHT

This drawing has been prepared solely for the intended use, thus any reproduction or distribution for any purpose other than authorized by IBI Group is forbidden. Written dimensions shall have precedence over scaled dimensions. Contractors shall verify and be responsible for all dimensions and conditions on the job, and IBI Group shall be informed of any variations from the dimensions and conditions shown on the drawing. Shop drawings shall be submitted to IBI Group for general conformance before proceeding with fabrication.

IBI Group Professional Services (Canada) Inc. is a member of the IBI Group of companies

 ISSUES

 No.
 DESCRIPTION
 DATE

 A
 ISSUED FOR TENDER
 2025-04-11

CONSULTANTS

SEAL

PRIME CONSULTANT

ARCADIS

100 - 175 Galaxy Blvd, Toronto, ON M9W 0C9, Canada tel 416 679 1930 www.arcadis.com

CITY OF TORONTO
ACCESSIBILITY UPGRADES

PROJECT ADDRESS

GROUP 03 BUILDINGS

CICOI OS DOILDINGO

PROJECT NO: 9119 – 19 – 0162 / Arcadis 30279056

DRAWN BY: CHECKED BY:

DRAWN BY:
M.LOW

PROJECT MGR:
R. DALY

CHECKED BY:
C.D. SCHNOBB

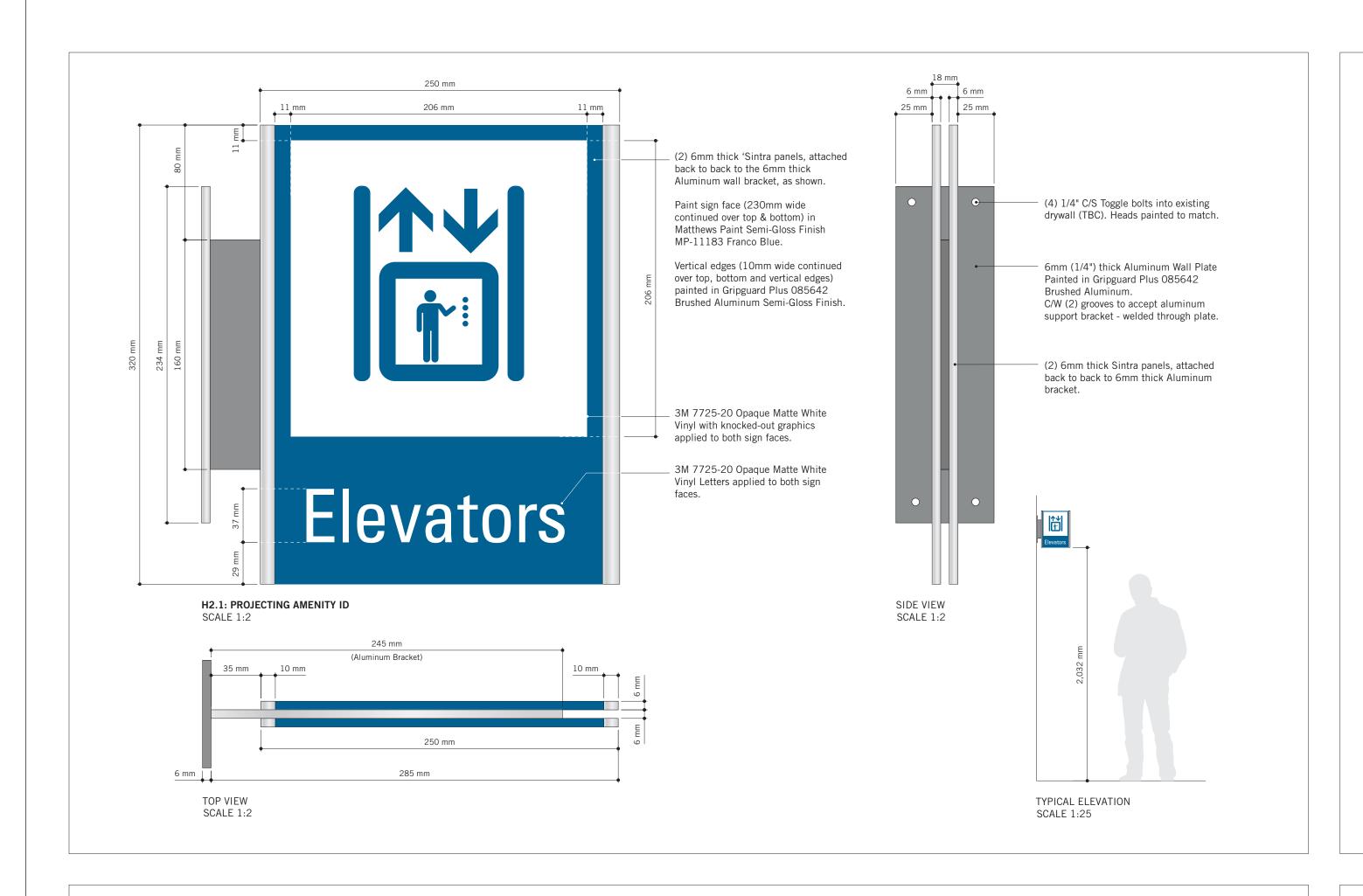
APPROVED BY:

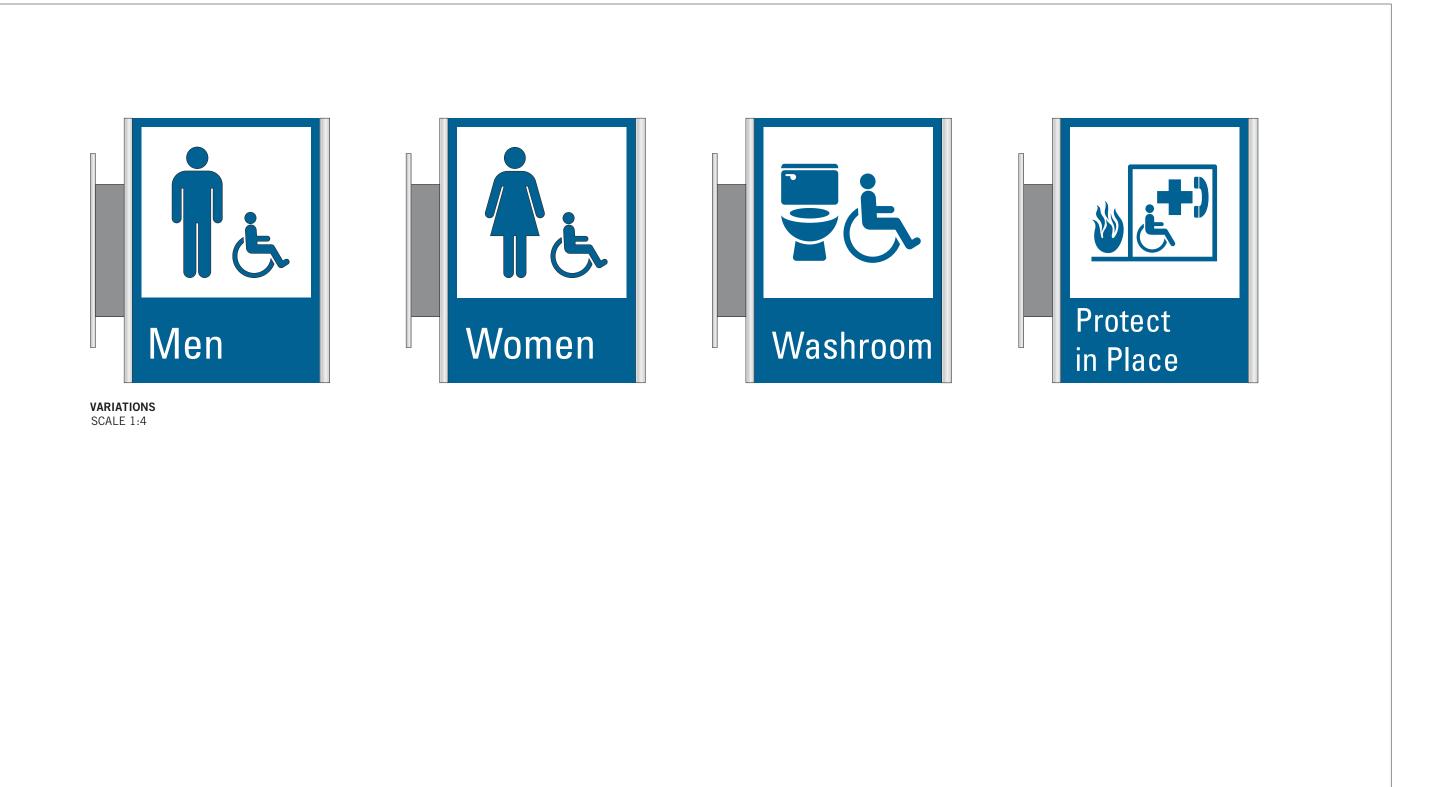
SHEET TITLE
SIGNAGE & WAYFINDING
DETAILS

H1.1: AMENITY ID

SHEET NUMBER IS D1905

A







55 John ST. TORONTO, ON M5V 3C6

COPYRIGHT

This drawing has been prepared solely for the intended use, thus any reproduction or distribution for any purpose other than authorized by IBI Group is forbidden. Written dimensions shall have precedence over scaled dimensions. Contractors shall verify and be responsible for all dimensions and conditions on the job, and IBI Group shall be informed of any variations from the dimensions and conditions shown on the drawing. Shop drawings shall be submitted to IBI Group for general conformance before proceeding with fabrication.

IBI Group Professional Services (Canada) Inc. is a member of the IBI Group of companies

ISSUES DESCRIPTION DATE A ISSUED FOR TENDER 2025-04-11

CONSULTANTS

PRIME CONSULTANT

ARCADIS

100 - 175 Galaxy Blvd, Toronto, ON M9W 0C9, Canada tel 416 679 1930 www.arcadis.com

PROJECT TITLE
CITY OF TORONTO ACCESSIBILITY UPGRADES

PROJECT ADDRESS GROUP 03 BUILDINGS

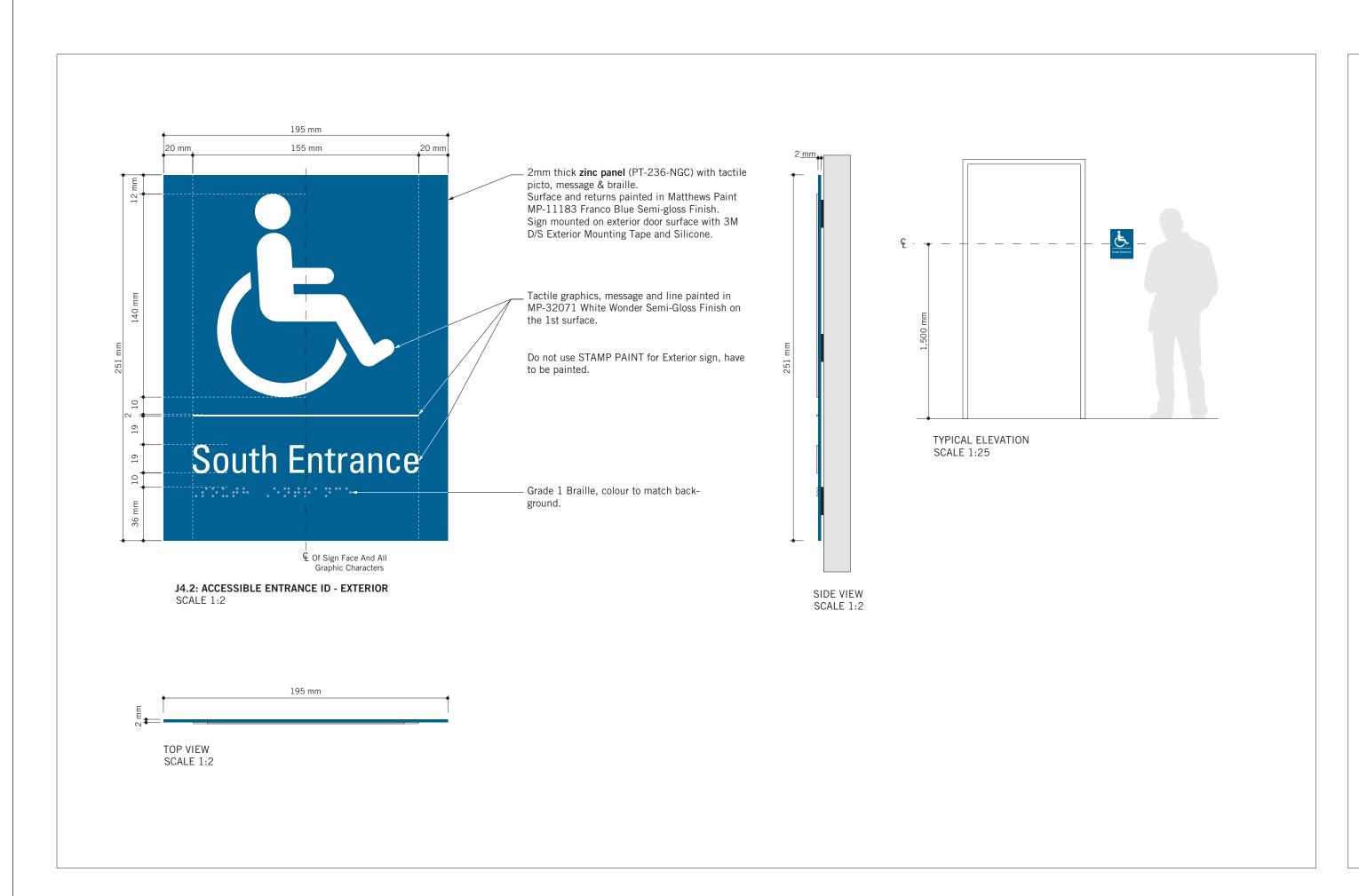
PROJECT NO: 9119 – 19 – 0162 / Arcadis 30279056 DRAWN BY:

CHECKED BY: C.D. SCHNOBB M.LOW PROJECT MGR: R. DALY APPROVED BY:

SHEET TITLE SIGNAGE & WAYFINDING

DETAILS H2.1:PROJECTING AMENITY

SHEET NUMBER D1906









CITY OF TORONTO

TORONTO

55 John ST. TORONTO, ON M5V 3C6

COPYRIGHT

This drawing has been prepared solely for the intended use, thus any reproduction or distribution for any purpose other than authorized by IBI Group is forbidden. Written dimensions shall have precedence over scaled dimensions. Contractors shall verify and be responsible for all dimensions and conditions on the job, and IBI Group shall be informed of any variations from the dimensions and conditions shown on the drawing. Shop drawings shall be submitted to IBI Group for general conformance before proceeding with fabrication.

IBI Group Professional Services (Canada) Inc. is a member of the IBI Group of companies

 ISSUES
 No.
 DESCRIPTION
 DATE

 A
 ISSUED FOR TENDER
 2025-04-11

CONSULTANTS

SEAL

PRIME CONSULTANT

www.arcadis.com

ARCADIS

100 - 175 Galaxy Blvd, Toronto, ON M9W 0C9, Canada tel 416 679 1930

CITY OF TORONTO
ACCESSIBILITY UPGRADES

PROJECT ADDRESS

GROUP 03 BUILDINGS

O IFOT NO

PROJECT NO: 9119 – 19 – 0162 / Arcadis 30279056

DRAWN BY: CHECKED BY:

DRAWN BY:
M.LOW

PROJECT MGR:
R. DALY

CHECKED BY:
C.D. SCHNOBB

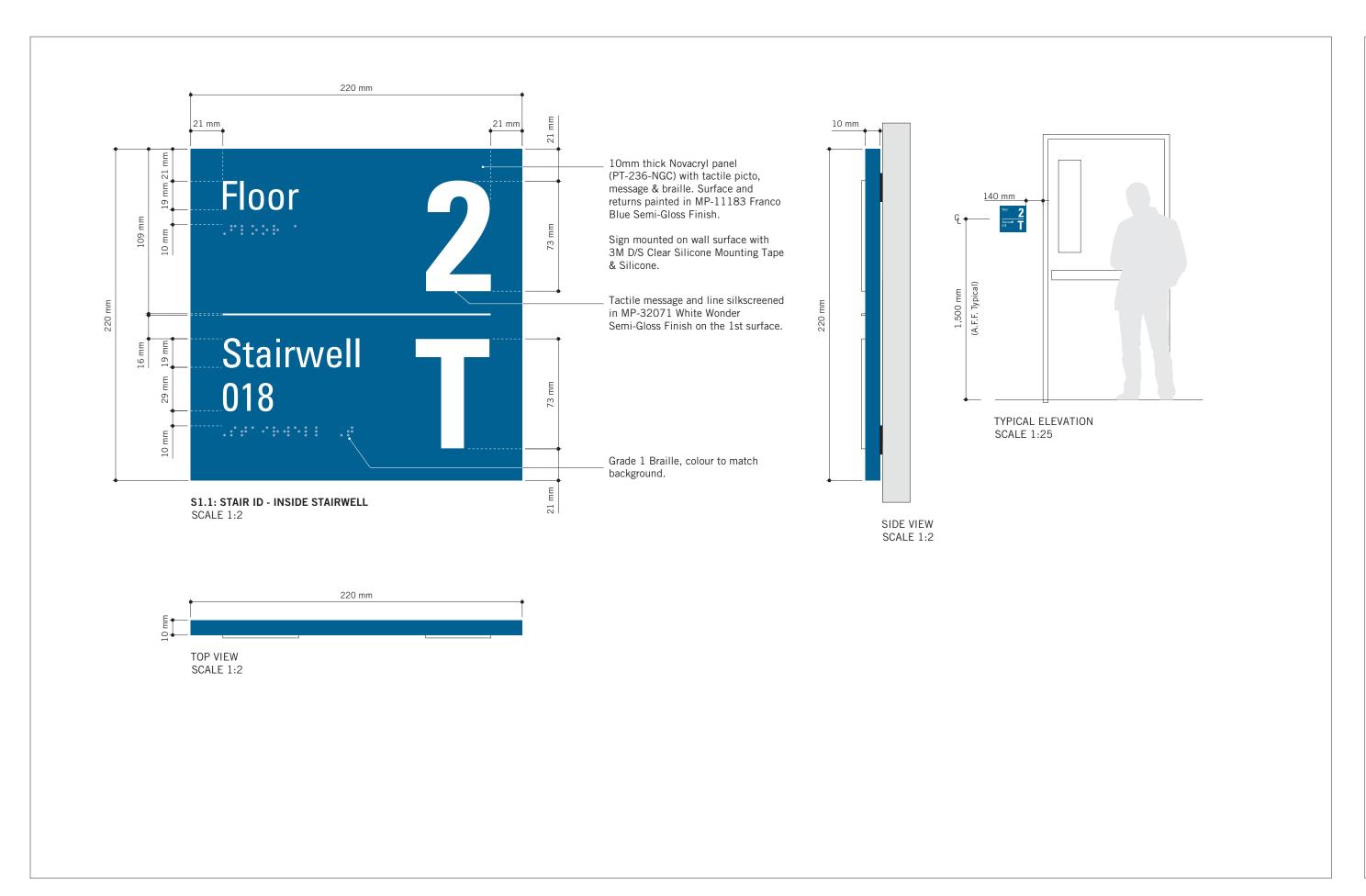
APPROVED BY:

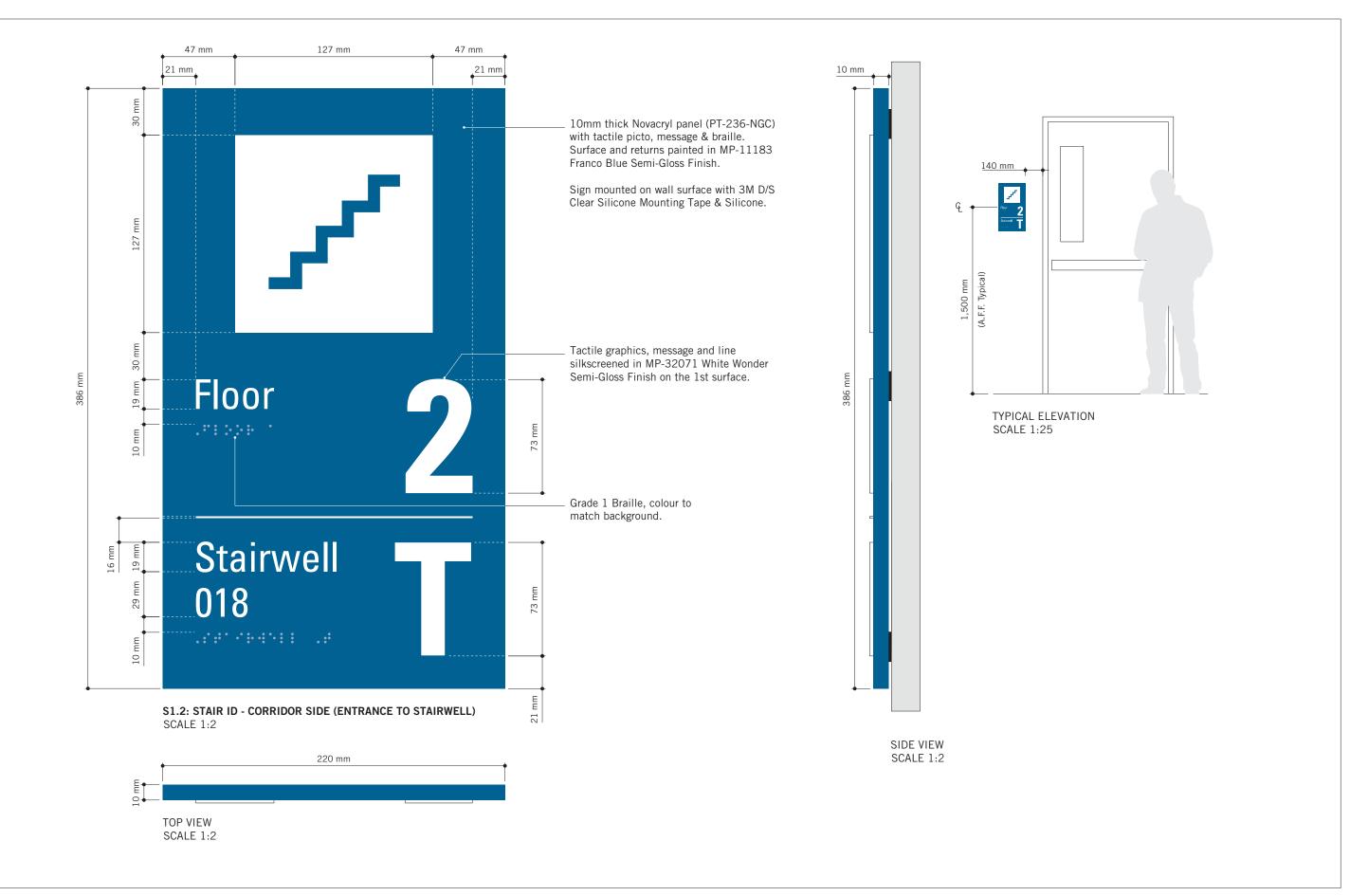
SIGNAGE & WAYFINDING
DETAILS


J4: ACCESSIBLE ENTRANCE

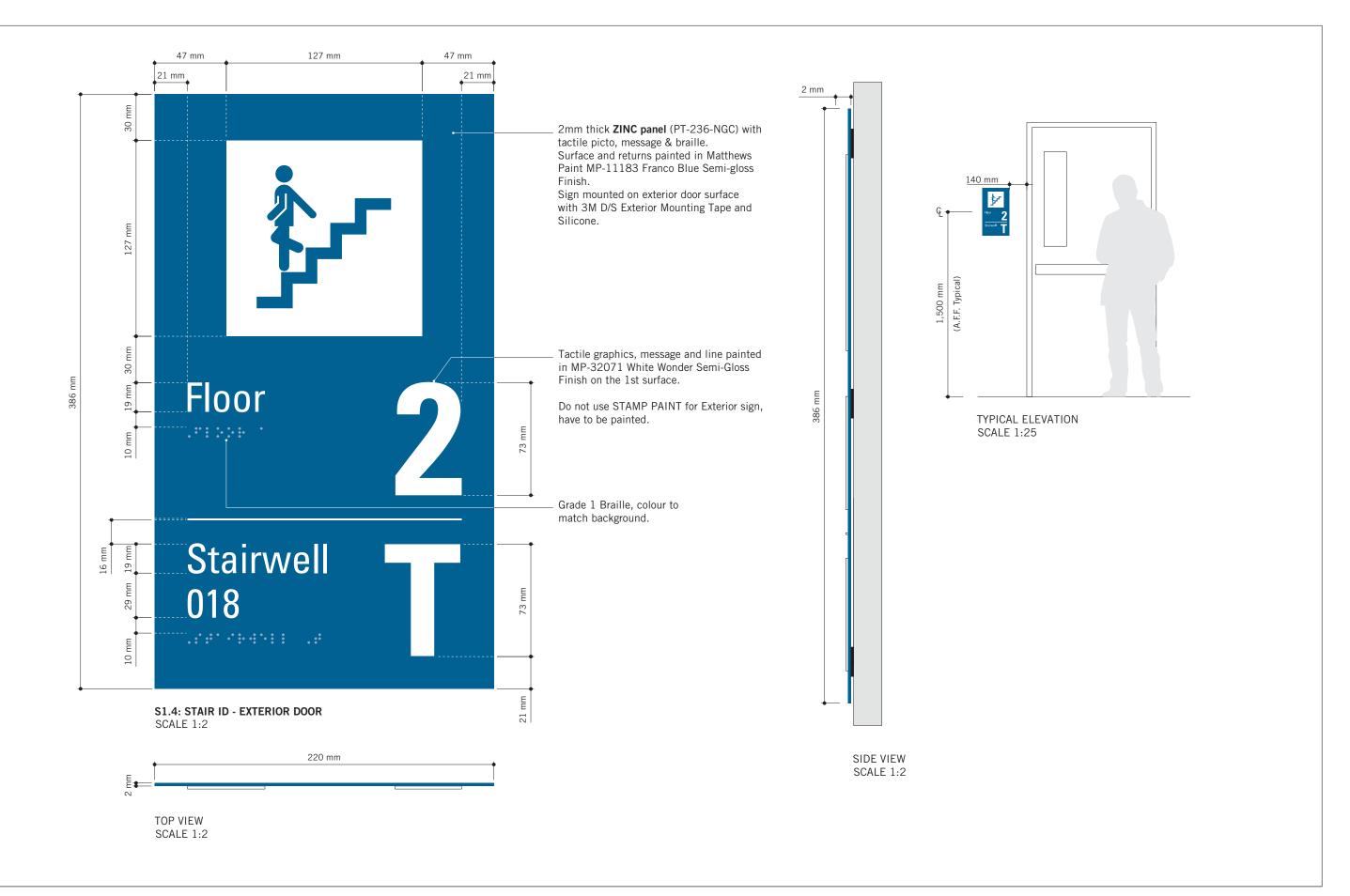
SHEET NUMBER
D1907

007 A











COPYRIGHT

This drawing has been prepared solely for the intended use, thus any reproduction or distribution for any purpose other than authorized by IBI Group is forbidden. Written dimensions shall have precedence over scaled dimensions. Contractors shall verify and be responsible for all dimensions and conditions on the job, and IBI Group shall be informed of any variations from the dimensions and conditions shown on the drawing. Shop drawings shall be submitted to IBI Group for general conformance before proceeding with fabrication.

M5V 3C6

IBI Group Professional Services (Canada) Inc. is a member of the IBI Group of companies

ISSUESNo.DESCRIPTIONDATEAISSUED FOR TENDER2025-04-11

CONSULTANTS

SEAL

PRIME CONSULTANT

ARCADIS

100 - 175 Galaxy Blvd, Toronto, ON M9W 0C9, Canada tel 416 679 1930 www.arcadis.com

CITY OF TORONTO
ACCESSIBILITY UPGRADES

PROJECT ADDRESS

GROUP 03 BUILDINGS

PROJECT NO: 9119 – 19 – 0162 / Arcadis 30279056

DRAWN BY:
M.LOW
C.D. SCHNOBB

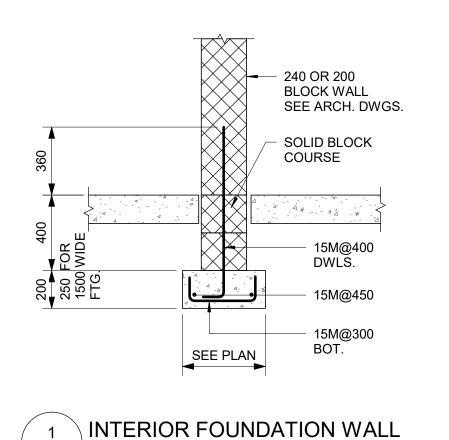
PROJECT MGR:
R. DALY
CHECKED BY:
C.D. SCHNOBB

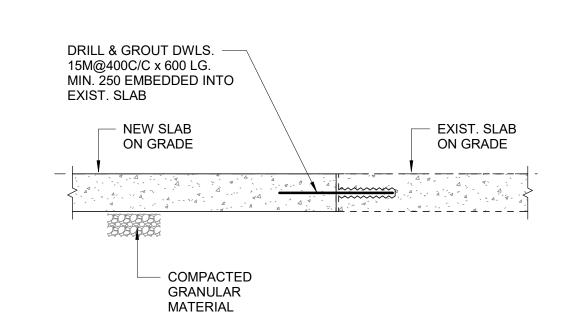
SHEET TITLE
SIGNAGE & WAYFINDING
DETAILS

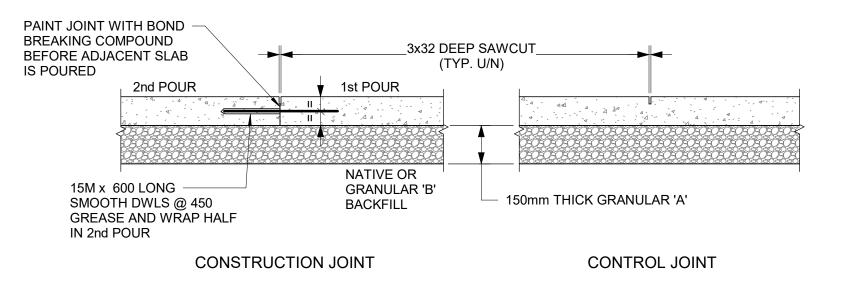
S1: STAIR ID

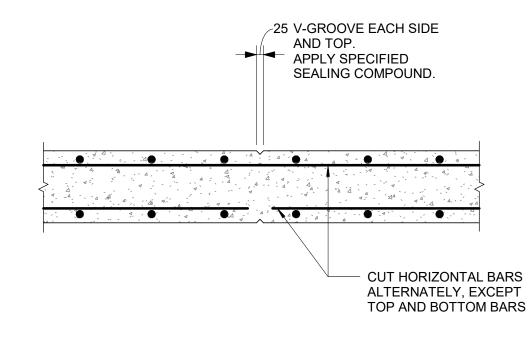
SHEET NUMBER

D1908 A









4 RETAINING WALL CONTROL JOINT

∖ D2100 / Scale: 1 : 20



C ISSUED FOR PERMIT D ISSUED FOR TENDER

E ISSUED FOR TENDER

CITY OF TORONTO

Corporate Real Estate Management

Project Management Office

2022-07-29

2022-12-09

2025-04-11

CLIENT

NEW SLAB CONNECTION TO EXISTING SLAB ∖ D2100 / Scale: NTS

EXTERNAL FACE

WATERSTOP WHERE

SHOWN ON DWGS.

3 SLAB ON GRADE ∖ D2100 / Scale: NTS

> 5mm SAWCUT FILLED AS PER SPECIFICATIONS PAINT JOINT WITH BOND -BREAKING COMPOUND CUT HALF OF TOP REINF. BEFORE ADJACENT SLAB IS IN SLABS WITH TOP & POURED BOTTOM REINF.

> > GREASED TO ASSURE SLIPPAGE

GREASED END OF DWLS

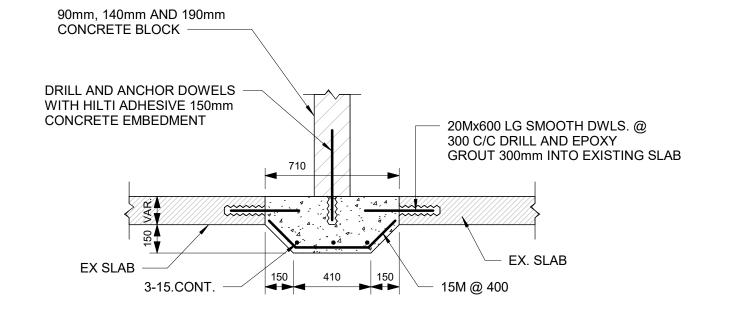
CONTROL JOINT

TYPE 1

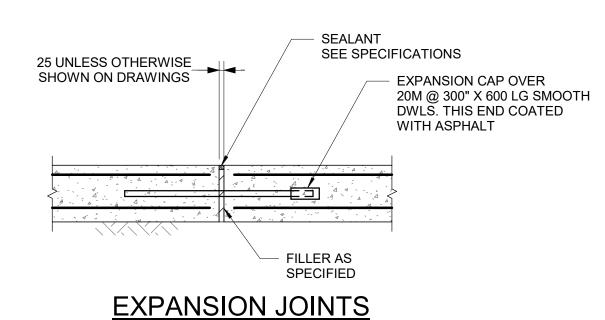
∖ D2100 / Scale: NTS

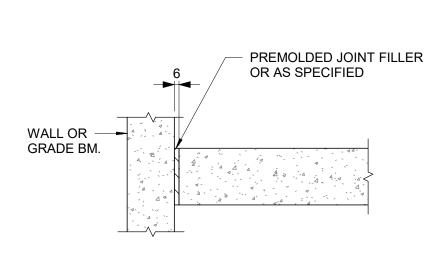
TYPE 1WS

WALL THICKNESS	KEY	KEY SIZE	
"T"	"D"	"W"	"a"
200 TO 300	50	100	5
310 TO 440	50	150	10
450 TO 590	75	200	20
600 TO 890	75	250	20



BLOCK WALL SLAB - THICKENING AT EXISTING SLAB



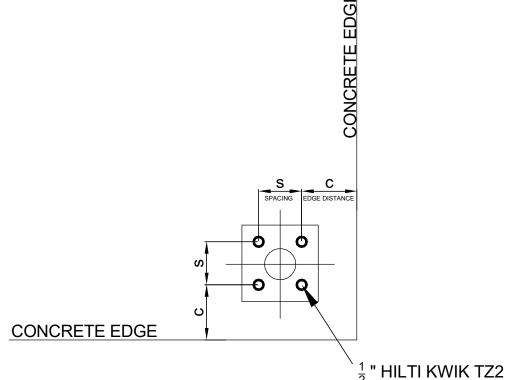


15 DIA.X 600 LG. -@ 450 SMOOTH DWLS.

ISOLATION JOINT

7 FLOOR JOINTS

 ${f ar 5}$ TYPICAL CONSTRUCTION JOINT AT EXTERIOR WALL D2100 / Scale: 1:20



	HILTI KWIKBOLT TZ2 CARBON STEEL, DIA 1/2"				
CONCRETE THICKNESS	EFFECTIVE EMBED-	Case 1		Case 2	
THORNESS	MENT	MIN EDGE DIST. C _{MIN1}	FOR SPACING S _{MIN1}	MIN EDGE DIST. C _{MIN2}	FOR SPACING S _{MIN2}
200	83	57	133	121	51
150	64	70	248	203	76
125	51	70	140	254	89
100	38	203	305	203	305

SPACING AND EDGE REQUIREMENTS FOR WEDGE ANCHORS (TYPICALLY USED FOR HANDRAILS) D2100 Scale: 1:5

PRIME CONSULTANT **ARCADIS** 100 - 175 Galaxy Blvd, Toronto, ON M9W 0C9, Canada tel 416 679 1930 www.arcadis.com PROJECT TITLE CITY OF TORONTO **ACCESSIBILITY UPGRADES** PROJECT ADDRESS

CONSULTANTS

SEAL

PROJECT NO: 9119- 19- 0162 / Arcadis 30279056 DRAWN BY: CHECKED BY: G. POULOU M. FAYAZI PROJECT MGR APPROVED BY:

K. ANGER N. FRISCIC SHEET TITLE CONCRETE TYPICAL **DETAILS**

G03-D2100

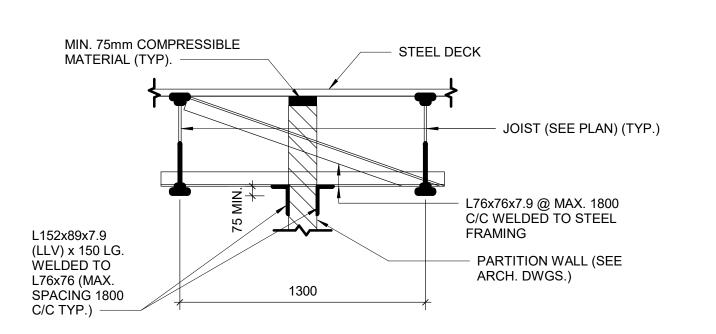
Ε

REFER TABLE FOR SPACING AND EDGE

DISTANCE

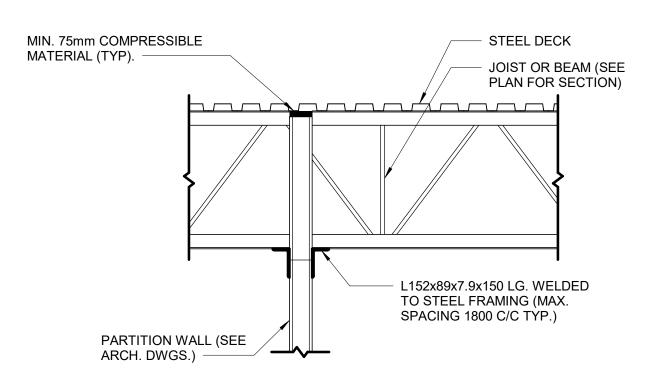
D2100 | Scale: 1:20

SHEET NUMBER



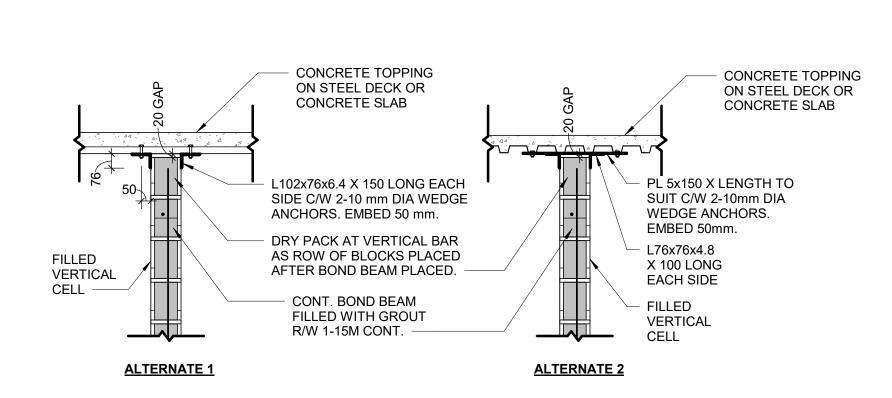
PARTITION WALL BETWEEN JOIST

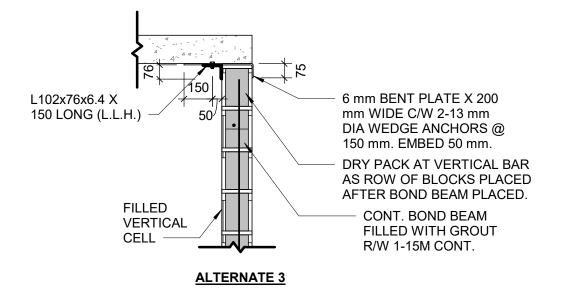
D2200 Scale: 1:20



4 PARTITION WALL PERPENDICULAR TO JOIST OR BEAM

D2200 / Scale: 1 : 20

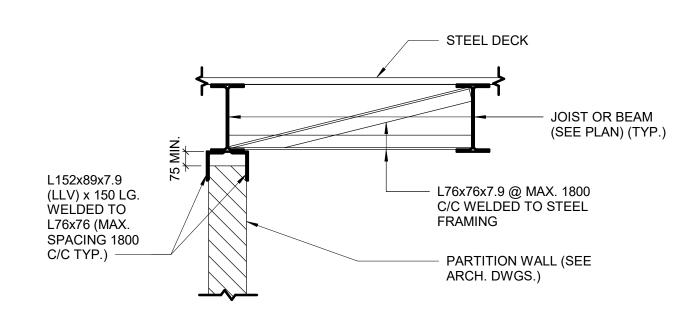




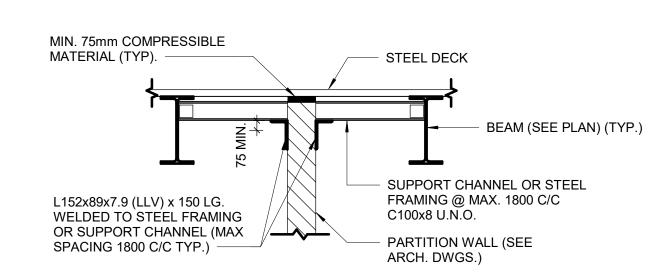
NOTES:

1. ALL CONNECTIONS TO BE AT FILLED VERTICAL CELLS AT 1200 mm O/C MAXIMUM UNLESS NOTED OTHERWISE. 2. FIELD WELD ANGLES TO EMBEDDED PLATE.

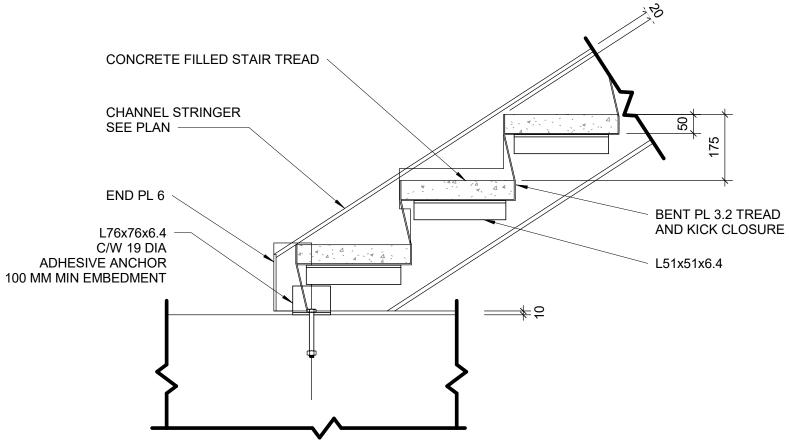
7 SUPPORT DETAIL AT TOP OF BLOCK WALL D2200 / Scale: 1 : 20



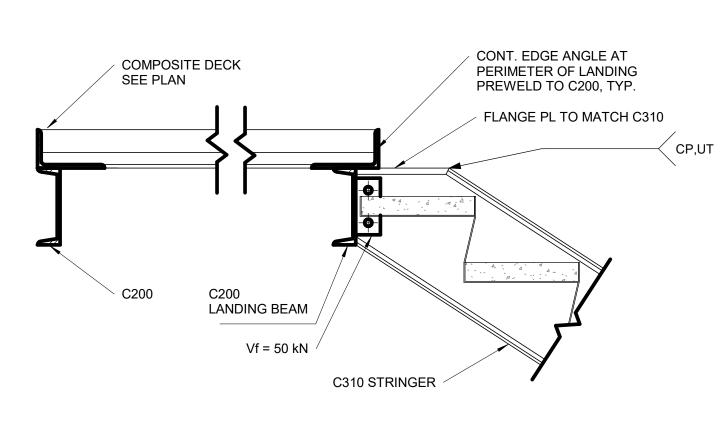
2 PARTITION WALL PARALLEL TO AND CENTERED ON JOIST OR BEAM



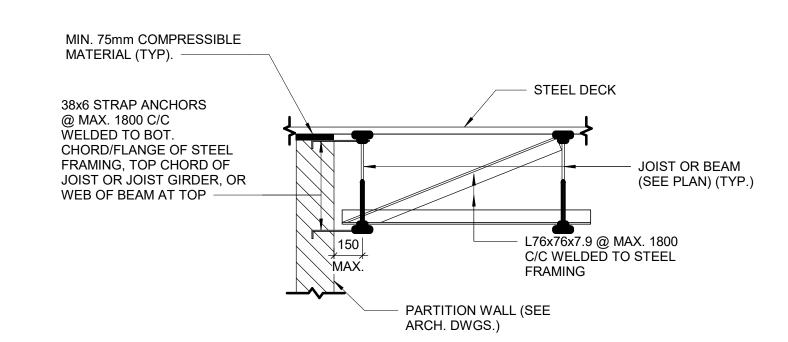
PARTITION WALL BETWEEN BEAMS ∖ D2200 / Scale: 1 : 20



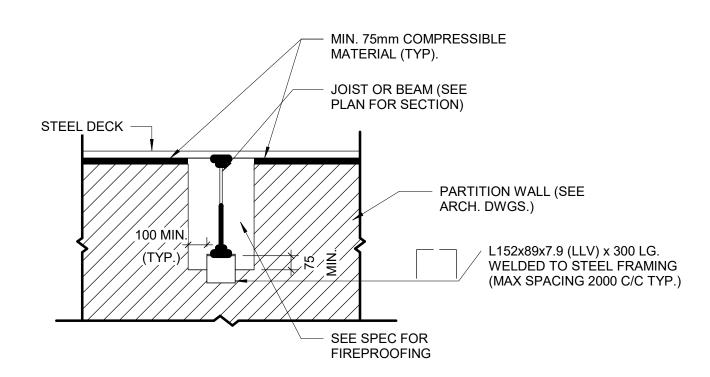
8 TYPICAL SLAB UNDER STRINGER



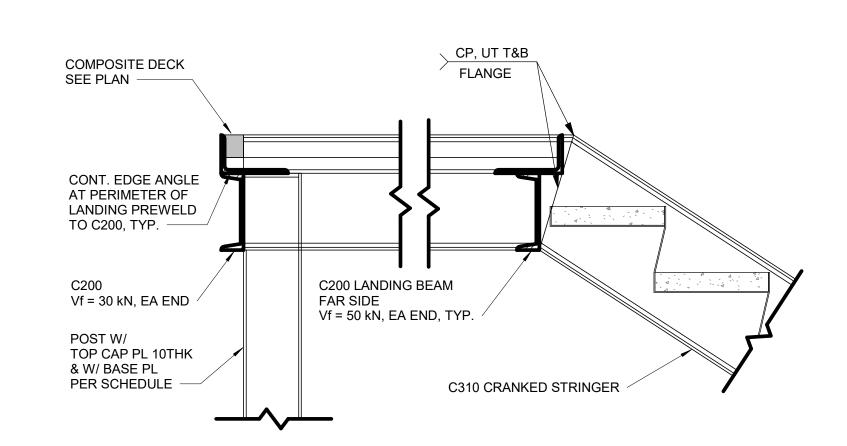
TYPICAL SECTION AT UPPER LANDING D2200 / Scale: 1:10



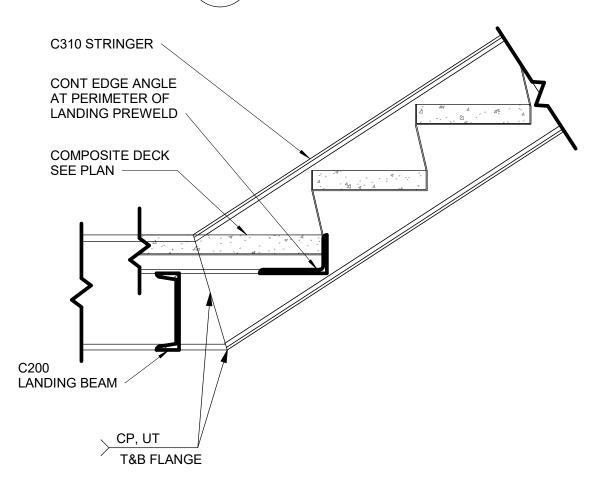
3 PARTITION WALL PARALLEL TO JOISTS OR BEAM √D2200 / Scale: 1 : 20



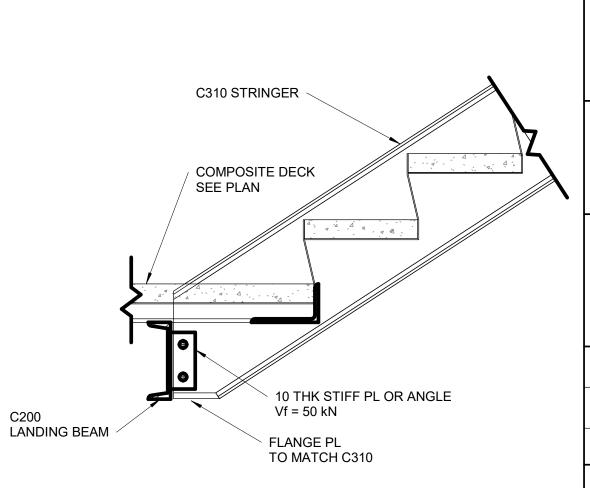
6 PARTITION PERPENDICULAR TO JOIST OR BEAMS √D2200 / Scale: 1 : 20



$oxed{egin{array}{c} 9 \end{array}}$ TYPICAL SECTION AT UPPER LANDING STRINGER D2200 / Scale: 1 : 10



12 TYPICAL SECTION AT LOWER LANDING STRINGER D2200 / Scale: 1 : 10



11 TYPICAL SECTION AT LOWER LANDING ∖ D2200 / Scale: 1 : 10

CLIENT CITY OF TORONTO Corporate Real Estate Management Project Management Office Metro Hall Toronto, ON

COPYRIGHT This drawing has been prepared solely for the intended use, thus any reproduction or distribution for any purpose other than authorized by Arcadis is forbidden. Written dimensions shall have precedence over scaled dimensions. Contractors shall verify and be responsible for all dimensions and conditions on the job, and Arcadis shall be informed of any variations from the dimensions and conditions shown on the drawing. Shop drawings shall be submitted to Arcadis for general conformance before proceeding with fabrication.

Arcadis Professional Services (Canada) Inc.

M5V 3C6

ISSUE	S	
No.	DESCRIPTION	DATE
Α	50% SUBMISSION	2022-04-27
В	90% SUBMISSION	2022-07-29
С	ISSUED FOR PERMIT	2022-07-29
D	ISSUED FOR TENDER	2022-12-09
Е	ISSUED FOR TENDER	2025-04-11

CONSULTANTS

SEAL

PRIME CONSULTANT



100 - 175 Galaxy Blvd, Toronto, ON M9W 0C9, Canada tel 416 679 1930 www.arcadis.com

PROJECT TITLE CITY OF TORONTO **ACCESSIBILITY UPGRADES**

PROJECT ADDRESS

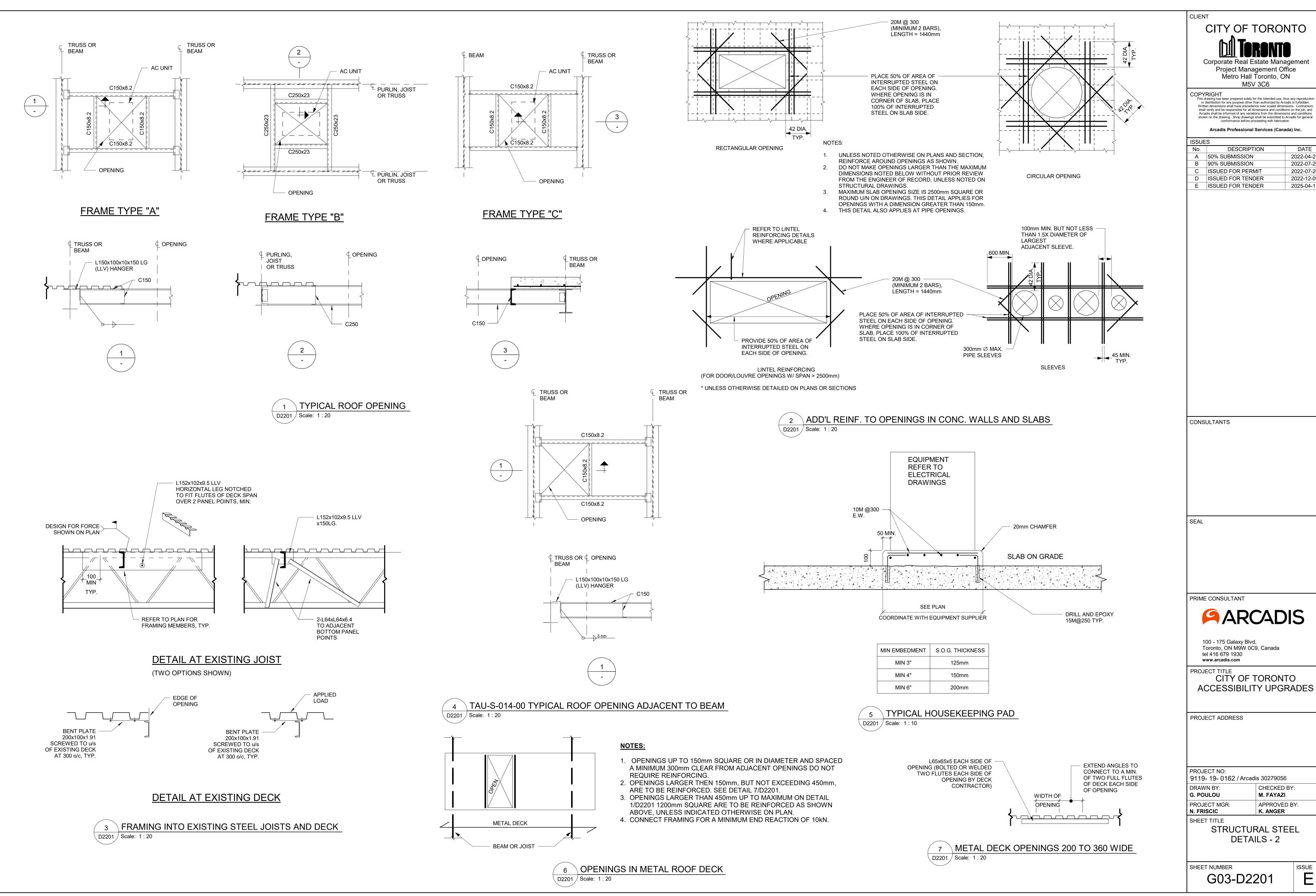
PROJECT NO:

9119- 19- 0162 / Arcadis 30279056 DRAWN BY: CHECKED BY: G. POULOU M. FAYAZI PROJECT MGR APPROVED BY: N. FRISCIC K. ANGER SHEET TITLE

STRUCTURAL STEEL DETAILS - 1

SHEET NUMBER

ISSUE G03-D2200



G03-D2201

CITY OF TORONTO

CITY OF TORONTO

Project Management Office

Metro Hall Toronto, ON

M5V 3C6

Arcadis Professional Services (Canada) Inc.

2022-04-27

2022-07-29

2022-07-29

2022-12-09

2025-04-11

DESCRIPTION

ISSUE

CHECKED BY:

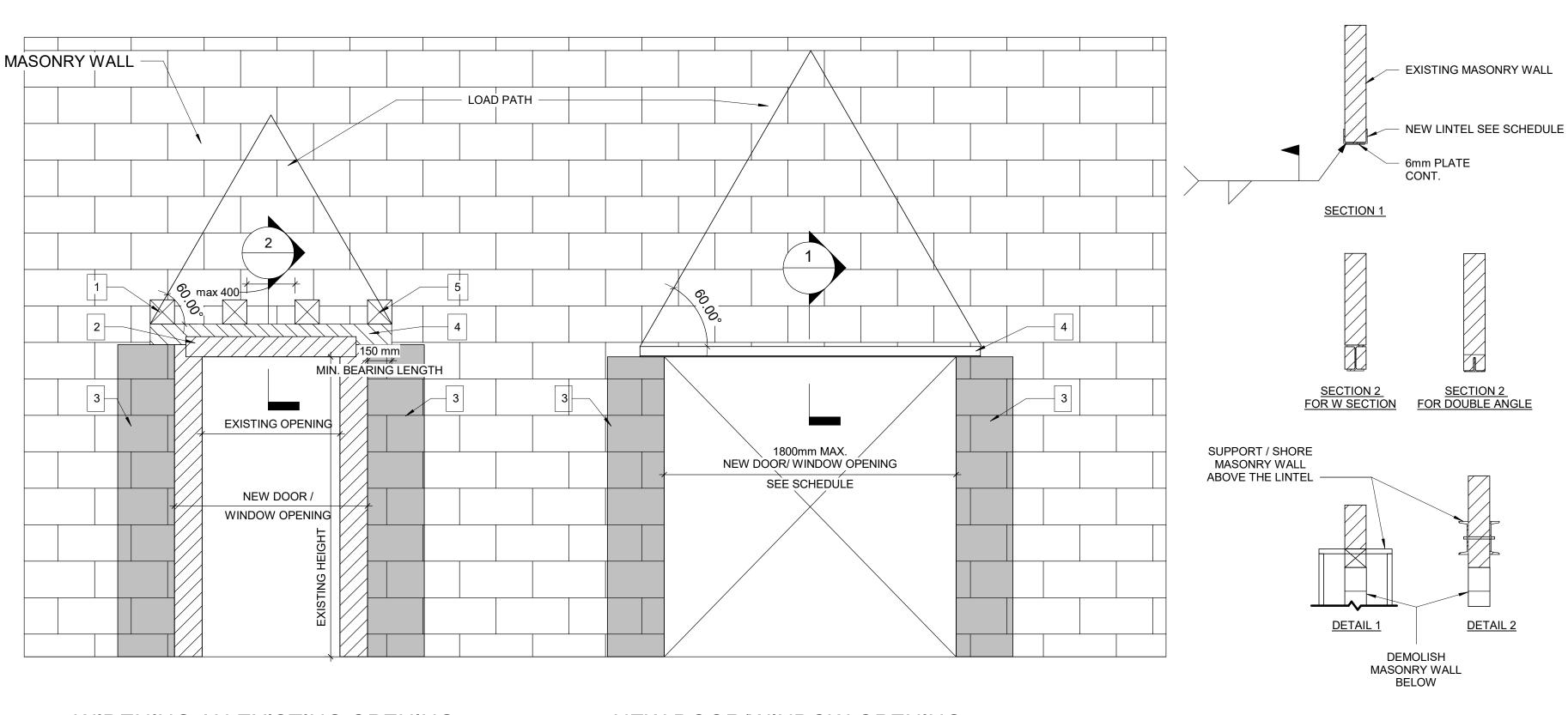
APPROVED BY:

M. FAYAZI

K. ANGER

STRUCTURAL STEEL

DETAILS - 2



WIDENING AN EXISTING OPENING IN EXISTING MASONRY WALL TYP.

NEW DOOR/WINDOW OPENING INTO EXISTING MASONRY WALL TYP.

PROPOSED SEQUENCE OF WORK

1	CREATE NEW 150x150mm HOLES @ 400mm INTO EXISTING MASONRY WALL AND SHORE THE WALL ABOVE, SEE DETAIL 1. OR SHORE THE WALL ABOVE BY USING 2 CHANNELS BACK TO BACK AND THROUGH BOLTS @350mm, SEE DETAIL 2
2	DEMOLISH THE EXISTING LINTEL, THE VOID FOR NEW BEAM AND THE WALL FROM EACH SIDE OF THE NEW OPENING
3	FILL TWO CORES MIN. OF EXISTING MASONRY WALL WITH GROUT EACH SIDE OF THE NEW OPENING, (DRILL HOLES TOP AND BOTTOM OF EACH CORE, INJECT GROUT, CLOSE HOLES WITH MORTAR AND MAKE GOOD SURFACE)
4	INSTALL NEW LINTEL. SEE LINTEL SCHEDULE FOR LINTEL SIZE
5	ADD MASONRY FACES AT LINTEL AND REPAIR MASONRY COURSE

1 \ WIDENING MASONRY WALL OPENING OR NEW OPENING IN EXISTING MASONRY WALL

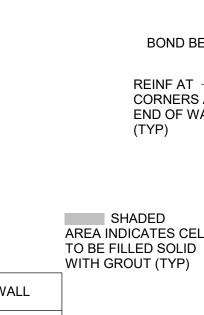
LINTEL:

OVER ALL OPENINGS IN MASONRY WALLS PROVIDE THE FOLLOWING LINTELS. UNLESS OTHERWISE SHOWN.

STEEL LINTELS

CLEAR SPAN mm (ft-in)	140 (6") WALL	190 (8") WALL	240 (10") WALL	290 (12") WALL	350 WALL	430 WALL
UP TO 1200 (4'-0")	L127x127x7.9	2-L89x89x7.9 +170x6mm PL	L89x89x7.9 +L127x89x7.9 LLV +220x6mm PL	3-L89x89x7.9 +270x6mm PL	3-L127X89X7.9 (LLV)	3-L127X127X7.9 +410X6mm PL
1201 TO 1800 (4'0 - 6'-)	2-L89x64x6.4LLV	2-L127x89x7.9LLV	L127x89x7.9LLV +L127x127x7.9	3-L127x89x7.9LLV		
1801 TO 3100 (6'- 10')	2-L89x64x9.5LLV	2-L152x89x9.5LLV	2-L152x89x9.5LLV	3-L152x89x9.5LLV		

- TO INSTALL A LINTEL TO THE EXISTING BLOCK WALL FOR A NEW OPENING, CUT A GROOVE THROUGH THE EXISTING BLOCK WALL AT THE TOP OF THE NEW OPENING AND INSTALL THE ANGLE FROM ONE SIDE OF THE WALL FOR SINGLE SNGLE OR FROM BOTH SIDES OF THE WALL FOR DOUBLE ANGLE AND THEN CUT THE OPENING.
- MINIMUM BEARING FOR STEEL LINTELS SHALL BE 150mm
- ALL STEEL LINTELS AND SHELF ANGLES IN THE EXTERIOR MASONRY SHALL BE HOT DIP GALVANIZED
- THESE LINTELS ARE FOR NON-LOAD BEARING WALLS. VERIFY THE WALLS DO NOT SUPPORT FLOOR OR ROOF FRAMING. DO NOT IN LOAD BEARING WALLS UNLESS REVIEWED BY THE CONSULT.
- VERIFY THE FOLLOWING:
- I) NO CONTROL OR MOVEMENT JOINTS ABOVE THE LINTEL AND/OR BEYOND THE
- II) WALL EXTENDS MINIMUM 50% OF SPAN (AND 50% OF OPENING HEIGHT) BEYOND THE OPENING.
- III) WALL EXTENDS MINIMUM 70% OF SPAN ABOVE THE OPENING.
- STRENGTHEN BEARING POINTS TO FOUNDATION, OR 400 DEEP WHEN SPAN BELOW 3600, GROUT CMU OR STONE MASONRY. BRICK IN AND GROUT VOIDS IN MULTI-WY THE BRICK, REPORT MORTAR JOINTS.
- DRYPACK WITH NON-SHRINK GROUT WHERE NECESSARY TO ACHIEVE UNIFORM BEARING THROUGHOUT. ENSURE EVEN BEARING BELOW LINTEL ENDS.
- SEE GENERAL NOTES FOR OTHER REQUIREMENTS (i.e. GROUT BEARING POINTS).
- HOT-DIP GALVANIZE LINTELS IN EXTERIOR WALLS EXPOSED TO WEATHER.
- SEE ARCH FOR STEEL FIRE PROTECTION.
- DOUBLE BEARING LENGTH FOR SOFT OR MEDIUM BRICK IN LIME MORTAR, AND FOR RUBBLE STONE IN LIME MORTAR OR LIME AND CEMENT MORTAR.



OR SLAB

BOND BEAM REINF AT -CORNERS AND END OF WALLS (TYP) AREA INDICATES CELLS 42xBAR DIA OR 180 MIN FOR BOND BEAM ABOVE TYPICAL VERTICAL AND BELOW REINF. (SEE SCHEDULE MASONRY ON DRAWINGS) OPENING BOND BEAM SEE SCHED. FOR HORIZONTAL REINF DOWELS IN SLAB TO MATCH VERTICAL REINFORCING

FACE OF EXIST. WALL

1-15M FOR 2-FULL **GROUTED CORES**

BRICK VENEER WITH HOLES

D2300 / Scale: 1 : 10

SEE TYPICAL INTERIOR

SEE DETAIL 4/D2300

MASONRY WALL OPENING

FOR HOLLOW CONC. BLOCK AND 86 EMBED FOR

2 TYPICAL CMU WALL CONNECTION TO EXISTING WALL

6 GALV. BENT PL. CONT. C/W 13ØX89 EMBED HILTI KWIK OR EQUIVALENT

USE 13Ø HILTI HIT HY-20 ADHESIVE ANCHOR C/W 51 EMBED OR EQUIVALENT

- LATERAL SUPPORTS

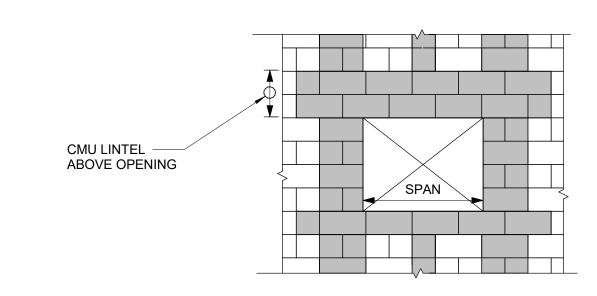
ANCHORED TO SLAB

BOLT II @ 600 O/C INTO CORE FILLED CONC. BLOCK/CONC. SURFACE.

MASONRY WALL

REFER TO PLAN & SCHEDULE

1. PROVIDE FULL TENSION LAP IN VERTICAL REINF AS REQUIRED. TYPICAL NEW MASONRY WALL DETAILS D2300 / Scale: 1:20



4 OPENING IN NEW MASONRY WALL D2300 / Scale: 1:20

CLIENT CITY OF TORONTO Project Management Office Metro Hall Toronto, ON M5V 3C6

COPYRIGHT This drawing has been prepared solely for the intended use, thus any reproduction or distribution for any purpose other than authorized by Arcadis is forbidden. Written dimensions shall have precedence over scaled dimensions. Contractors shall verify and be responsible for all dimensions and conditions on the job, and Arcadis shall be informed of any variations from the dimensions and conditions shown on the drawing. Shop drawings shall be submitted to Arcadis for general conformance before proceeding with fabrication.

Arcadis Professional Services (Canada) Inc.

ISSUES		
No.	DESCRIPTION	DATE
Α	50% SUBMISSION	2022-04-27
В	90% SUBMISSION	2022-07-29
С	ISSUED FOR PERMIT	2022-07-29
D	ISSUED FOR TENDER	2022-12-09
Е	ISSUED FOR TENDER	2025-04-11

CONSULTANTS

SEAL

PRIME CONSULTANT

ARCADIS

100 - 175 Galaxy Blvd, Toronto, ON M9W 0C9, Canada tel 416 679 1930 www.arcadis.com

PROJECT TITLE CITY OF TORONTO **ACCESSIBILITY UPGRADES**

PROJECT ADDRESS

PROJECT NO:

9119- 19- 0162 / Arcadis 30279056 DRAWN BY: CHECKED BY: G. POULOU M. FAYAZI PROJECT MGR APPROVED BY: N. FRISCIC K. ANGER

SHEET TITLE

MASONRY DETAILS

SHEET NUMBER G03-D2300

ISSUE

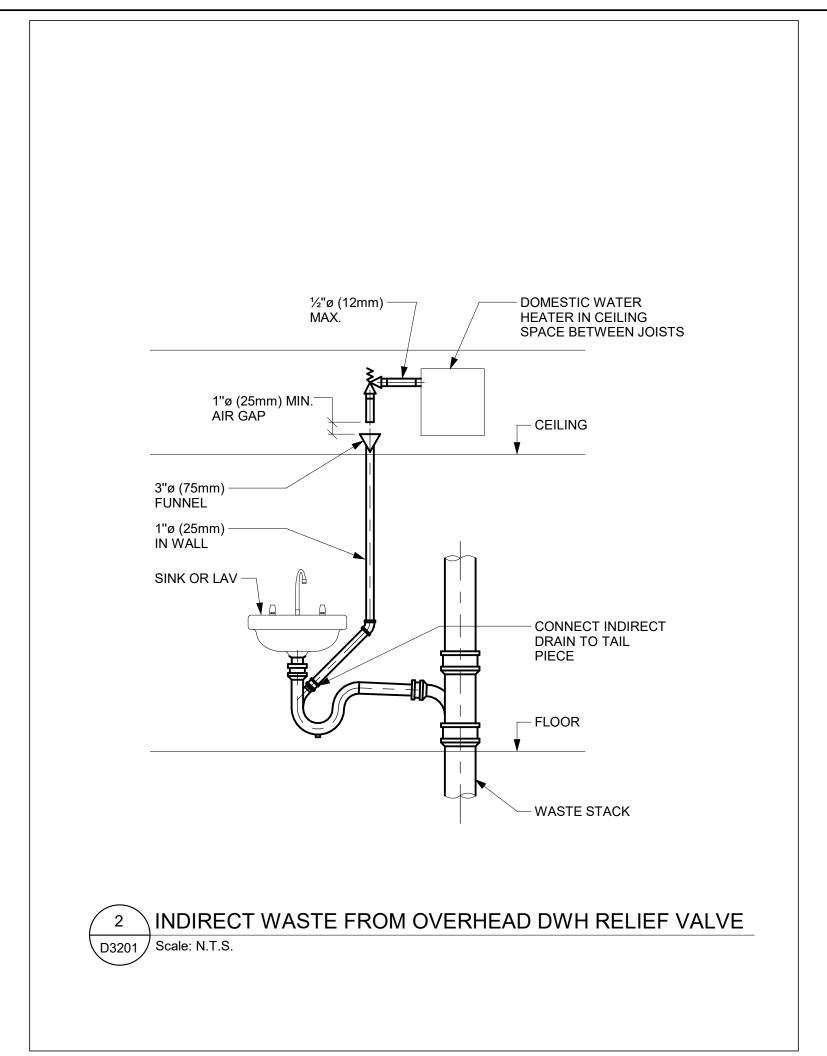
∖ D2300 / Scale: 1 : 20

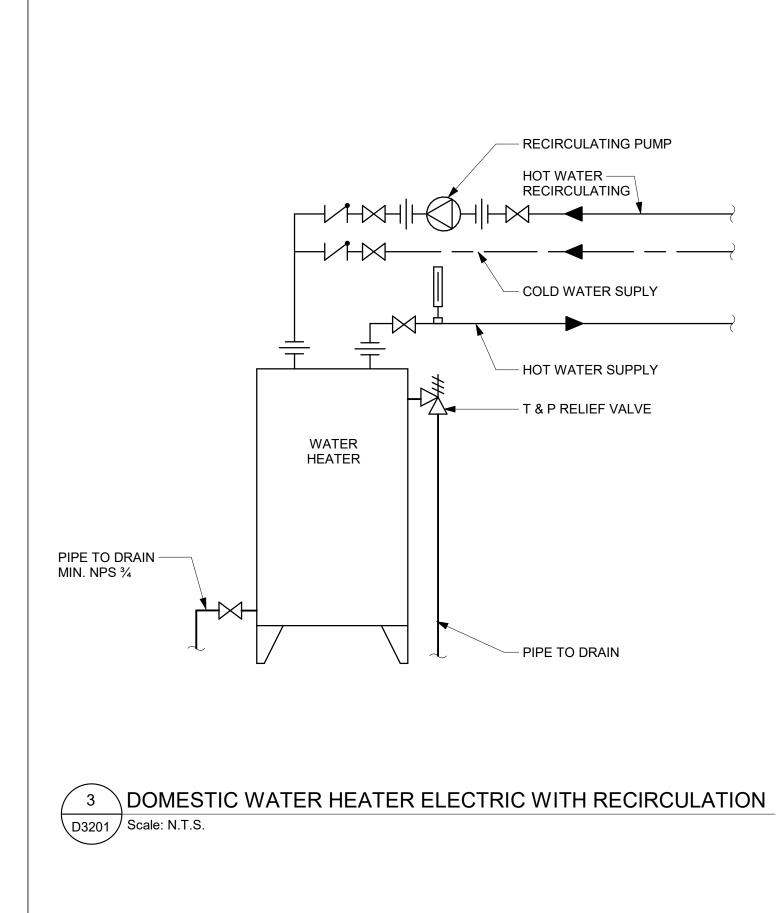
PLUMBING FIXTURE SCHEDULE SERVICES DESCRIPTION REMARKS HW WASTE VENT WATER CLOSET (FLUSH VALVE) 40 WATER CLOSET (FLUSH TANK) 40 URINAL (FLUSH VALVE) 20 40 12 URINAL (FLUSH TANK) 12 32 32 LAVATORY 12 SHOWER 32 12 SERVICE SINK DRINKING FOUNTAIN 12 32 SINKS 12 32 GROUP WASH FOUNTAIN 25 40

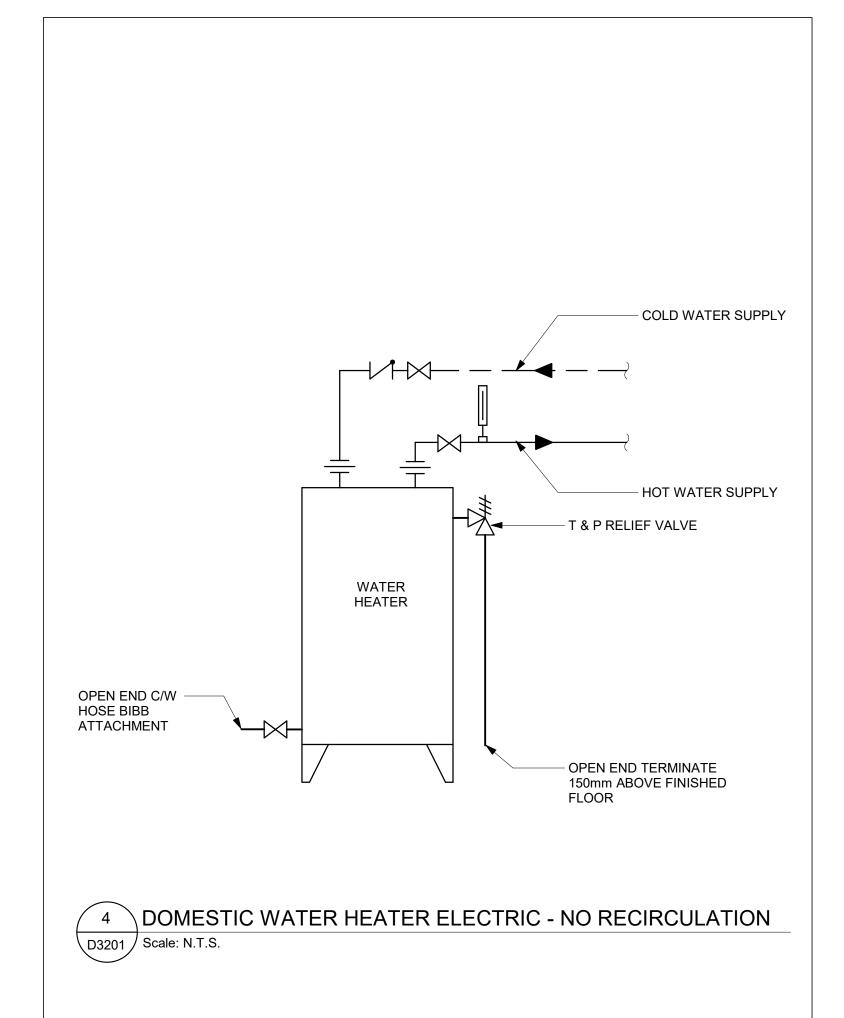
NOTES:

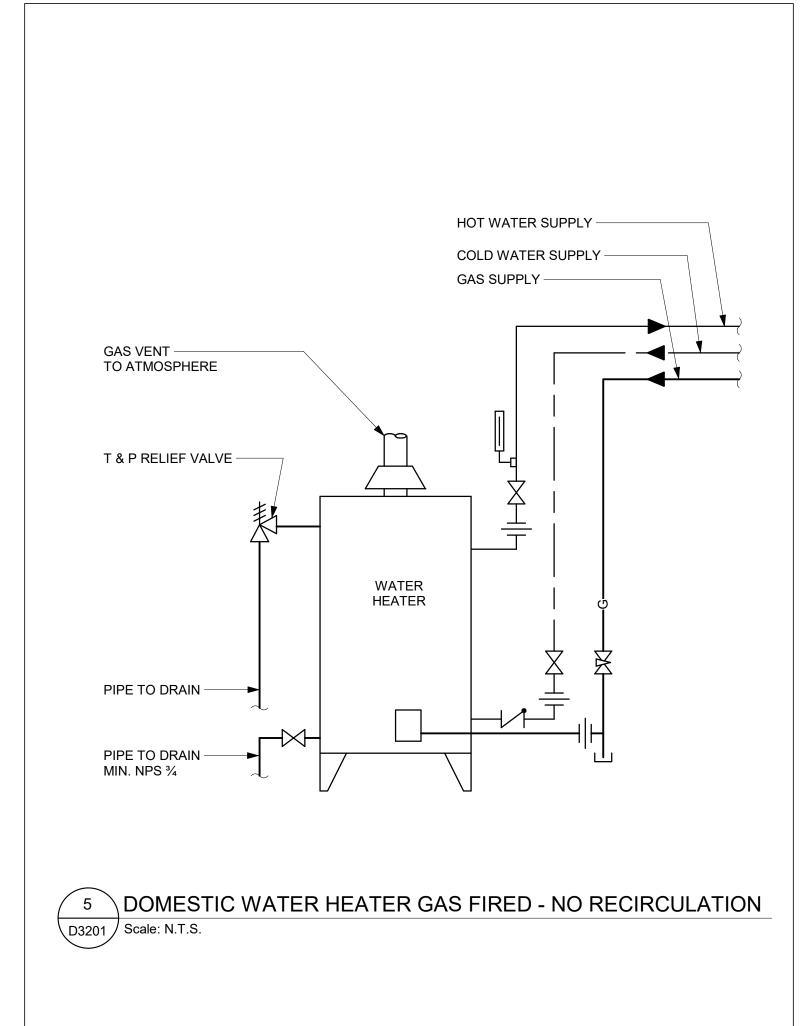
- 1. SIZING OF SUPPLIES INSIDE WASHROOM TO BE BASED ON 35 KPa PRESSURE DROP PER 30m OF PIPE OR MAXIMUM VELOCITY OF 1.2 mps.
- 2. CONTRACTOR SHALL PROVIDE SHOP DRAWING OF PLUMBING AND DRAINAGE INSIDE WASHROOM AREA FOR ALL WASHROOMS.

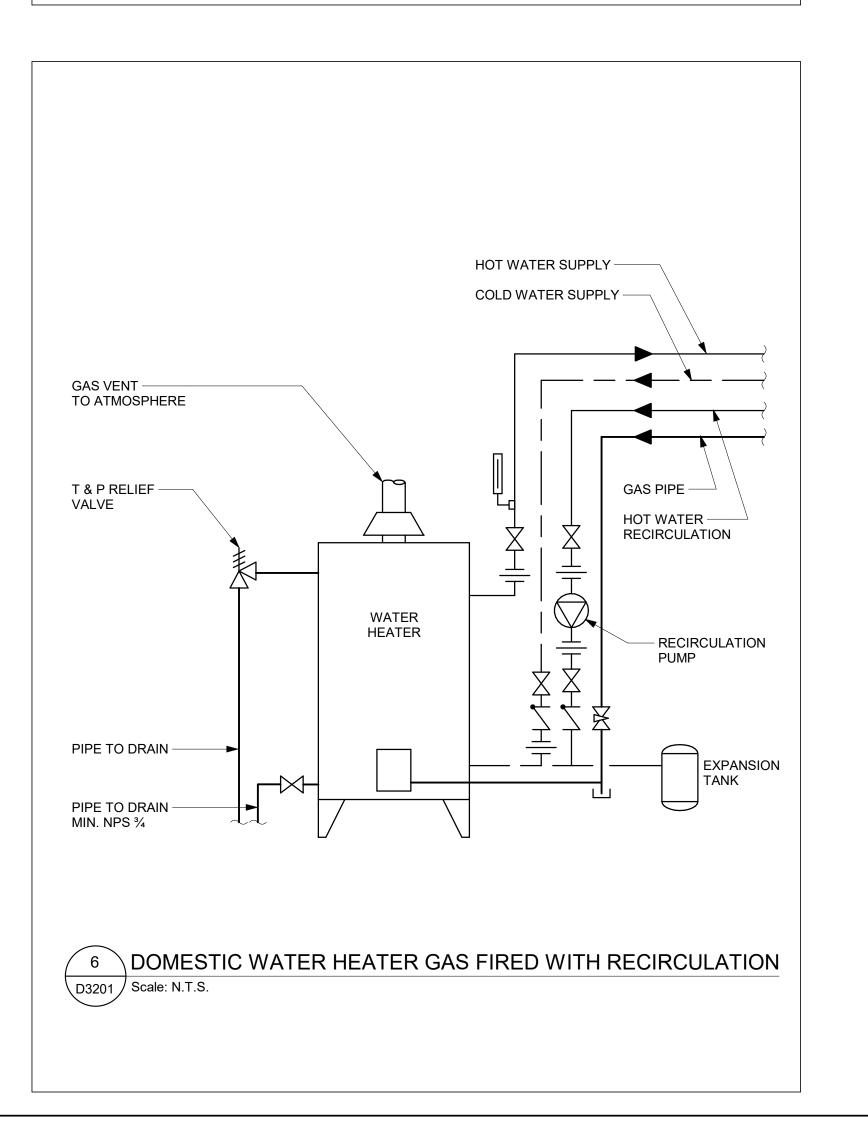












CITY OF TORONTO

Corporate Real Estate Management
Project Management Office
Metro Hall Toronto, ON
M5V 3C6

COPYRIGHT

This drawing has been prepared solely for the intended use, thus any reproduction or distribution for any purpose other than authorized by Arcadis is forbidden. Written dimensions shall have precedence over scaled dimensions. Contractors shall verify and be responsible for all dimensions and conditions on the job, and Arcadis shall be informed of any variations from the dimensions and conditions shown on the drawing. Shop drawings shall be submitted to Arcadis for general conformance before proceeding with fabrication.

Arcadis Professional Services (Canada) Inc.

ISSUE	:S	
No.	DESCRIPTION	DATE
Α	50% SUBMISSION	2021-11-19
В	90% SUBMISSION	2022-02-22
С	ISSUED FOR PERMIT	2022-03-18
D	ISSUED FOR TENDER	2022-12-07
Е	ISSUED FOR REVISED PERMIT	2024-06-14
F	ISSUED FOR TENDER	2025-04-11
	· ·	

CONSULTANTS

SEAL

PRIME CONSULTANT



100 - 175 Galaxy Blvd, Toronto, ON M9W 0C9, Canada tel 416 679 1930 www.arcadis.com

CITY OF TORONTO
ACCESSIBILITY UPGRADES

PROJECT ADDRESS

PROJECT NO:
9119- 19- 0162 / Arcadis 30279056

DRAWN BY:
K. DURUKAN
CHECKED BY:
B. LIAO

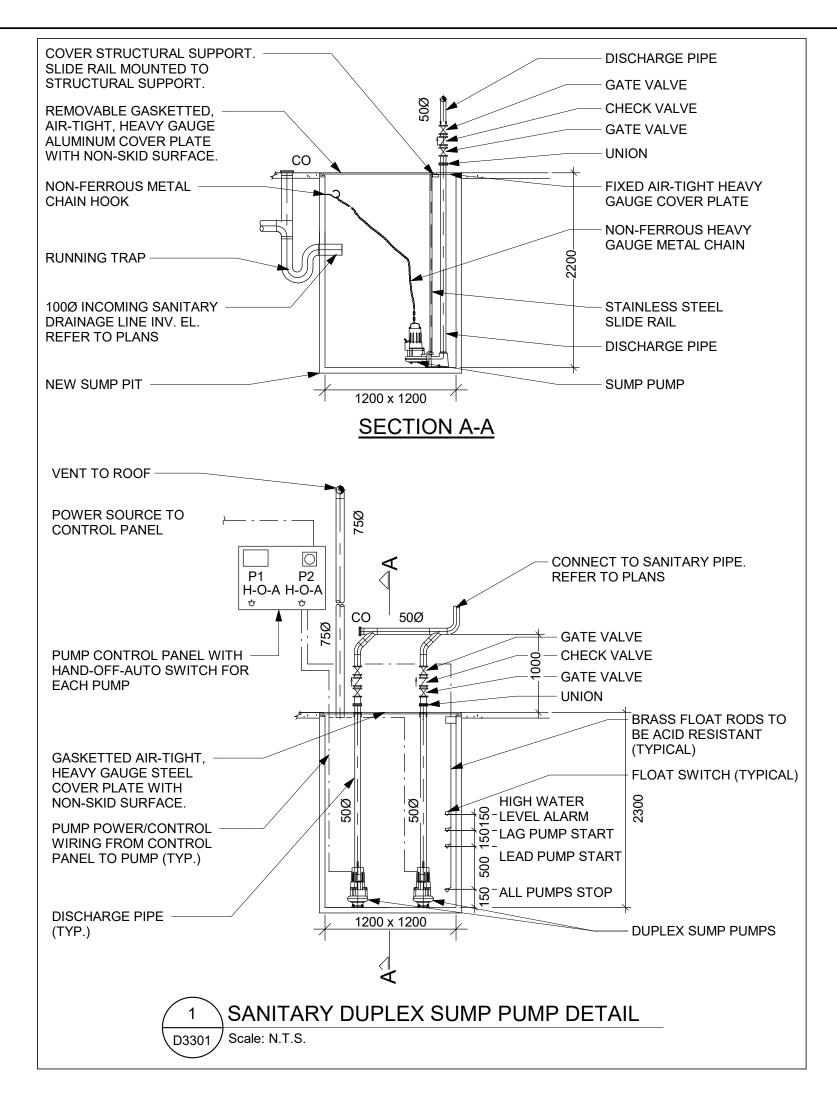
PROJECT MGR:
APPROVED BY:

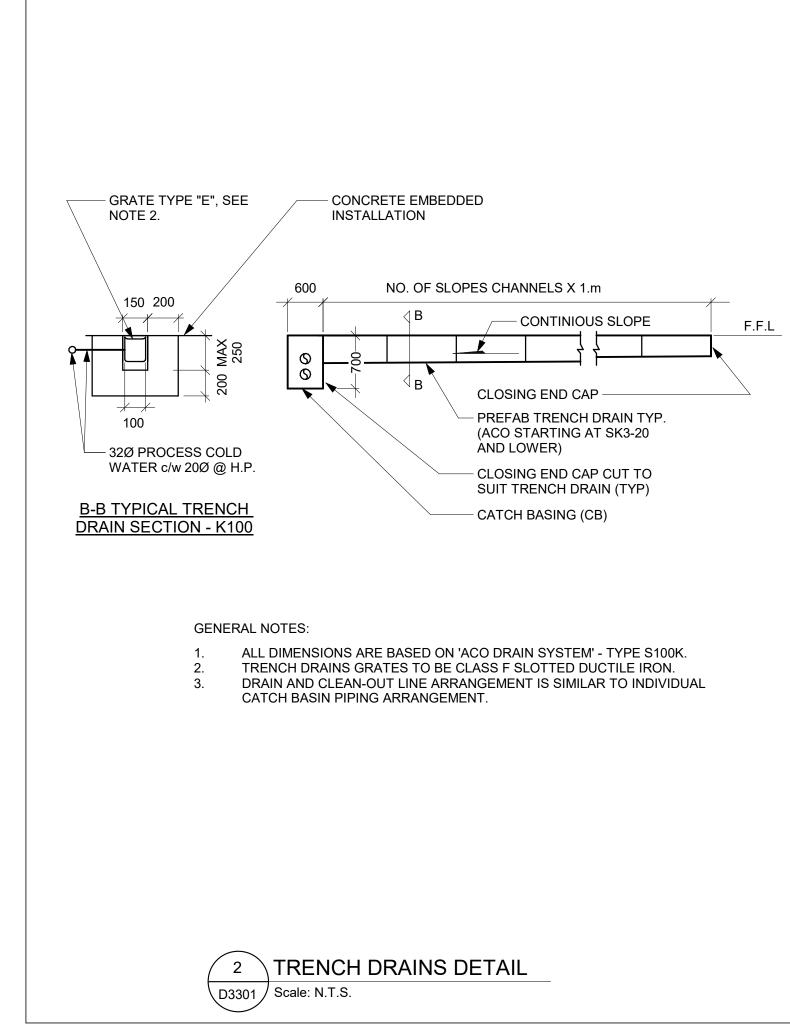
F. BOLOURIAN
SHEET TITLE

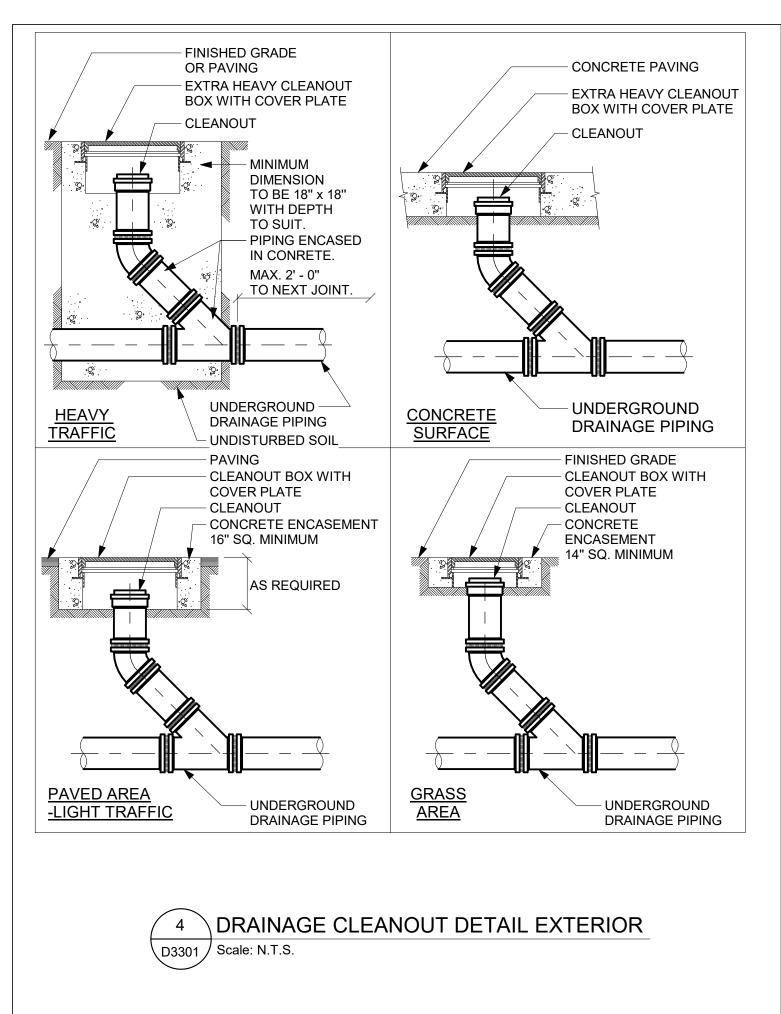
PLUMBING DETAILS

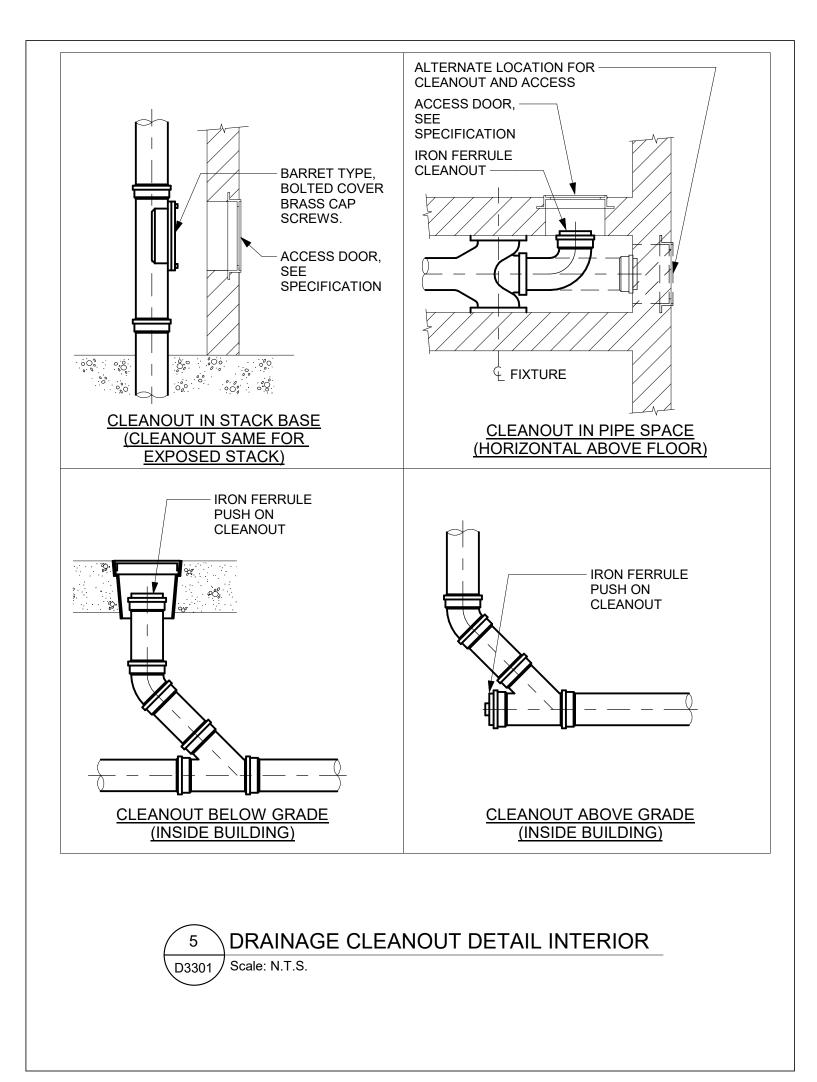
S. LIU

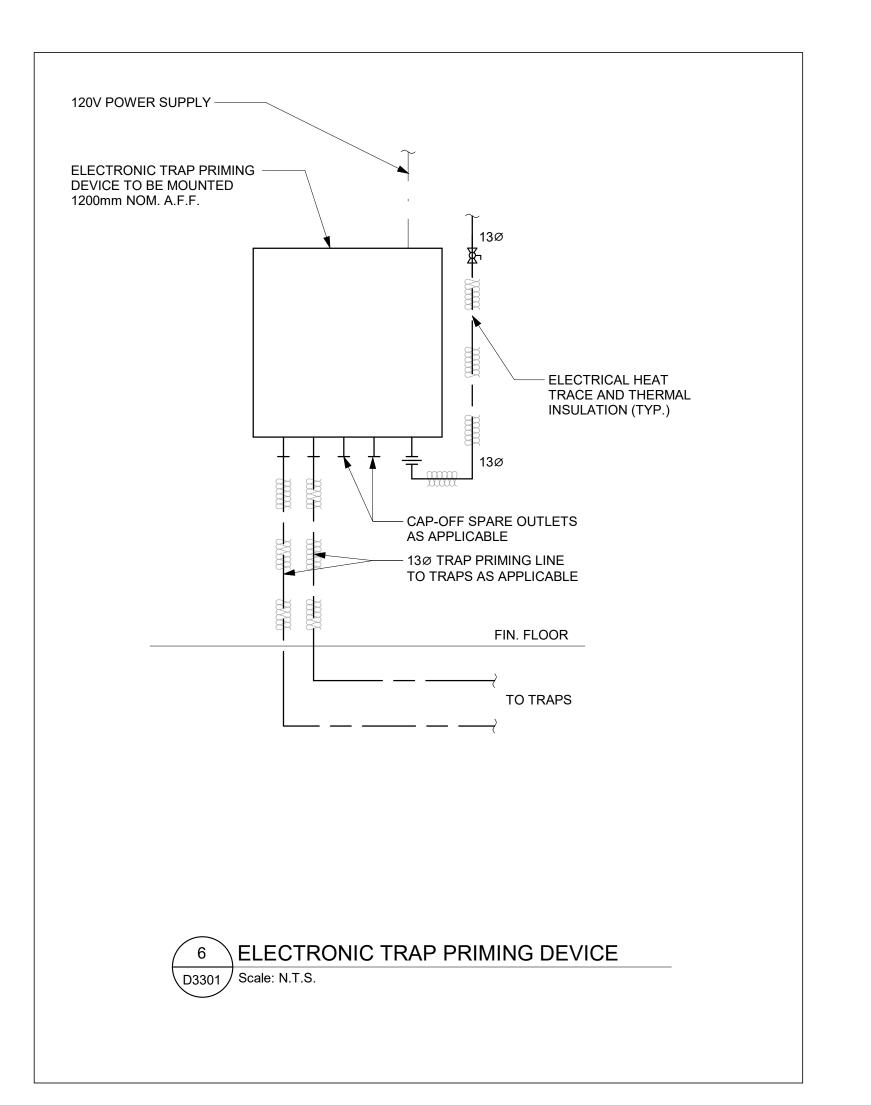
G03-GAL-D3201 F
















100 - 175 Galaxy Blvd, Toronto, ON M9W 0C9, Canada tel 416 679 1930 www.arcadis.com

PROJECT TITLE CITY OF TORONTO **ACCESSIBILITY UPGRADES**

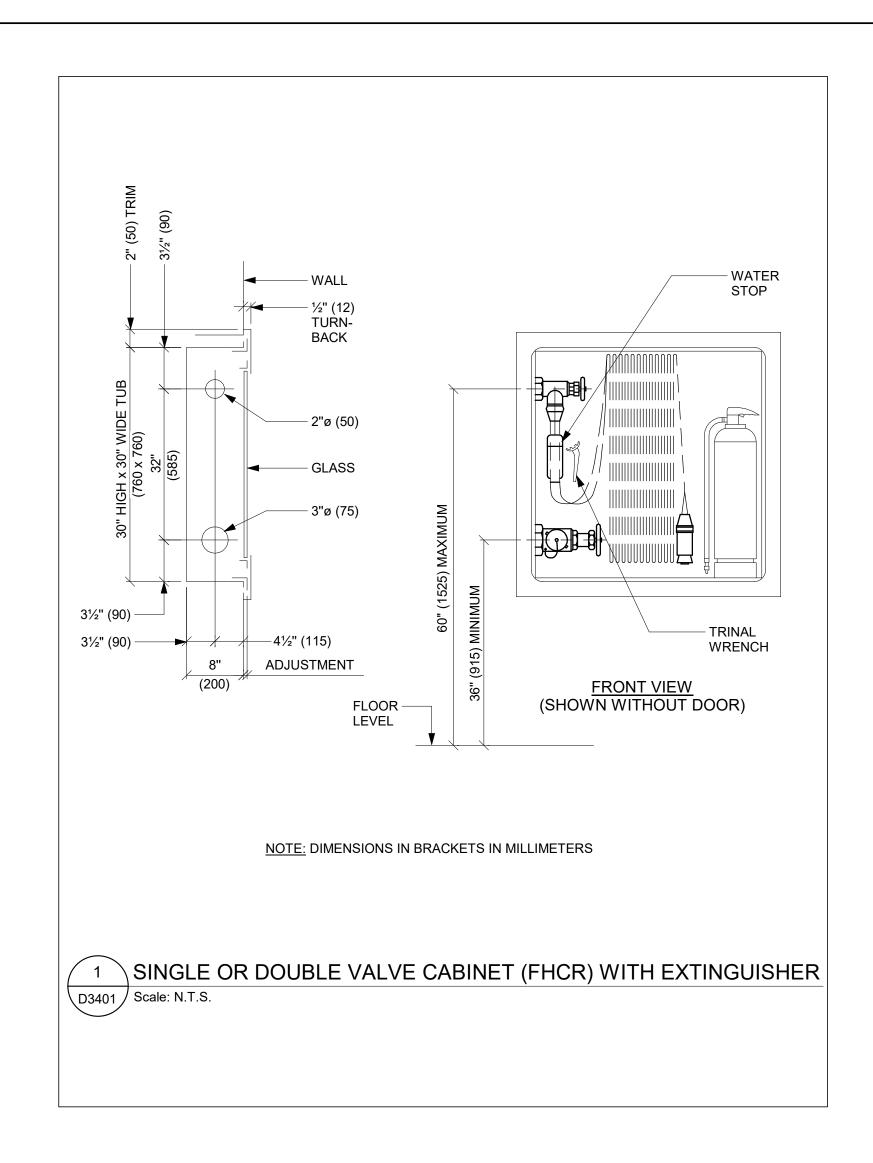
PROJECT ADDRESS

PROJECT NO: 9119- 19- 0162 / Arcadis 30279056 DRAWN BY: CHECKED BY: K. DURUKAN B. LIAO PROJECT MGR APPROVED BY: F. BOLOURIAN S. LIU

SHEET TITLE DRAINAGE DETAILS

SHEET NUMBER

G03-GAL-D3301 F



CLIENT

CITY OF TORONTO TORONTO

orporate Real Estate Manageme Project Management Office Metro Hall Toronto, ON M5V 3C6

COPYRIGHT

This drawing has been prepared solely for the intended use, thus any reproduction or distribution for any purpose other than authorized by Arcadis is forbidden. Written dimensions shall have precedence over scaled dimensions. Contractors shall verify and be responsible for all dimensions and conditions on the job, and Arcadis shall be informed of any variations from the dimensions and conditions shown on the drawing. Shop drawings shall be submitted to Arcadis for general conformance before proceeding with fabrication.

Arcadis Professional Services (Canada) Inc.

ISSUE		
No.	DESCRIPTION	DATE
Α	50% SUBMISSION	2021-11-19
В	90% SUBMISSION	2022-02-22
С	ISSUED FOR PERMIT	2022-03-18
D	ISSUED FOR TENDER	2022-12-07
Е	ISSUED FOR REVISED PERMIT	2024-06-14
F	ISSUED FOR TENDER	2025-04-11

CONSULTANTS

SEAL

PRIME CONSULTANT



100 - 175 Galaxy Blvd, Toronto, ON M9W 0C9, Canada tel 416 679 1930 www.arcadis.com

PROJECT TITLE
CITY OF TORONTO
ACCESSIBILITY UPGRADES

PROJECT ADDRESS

PROJECT NO:
9119- 19- 0162 / Arcadis 30279056

DRAWN BY: CHECKED BY:
K. DURUKAN B. LIAO

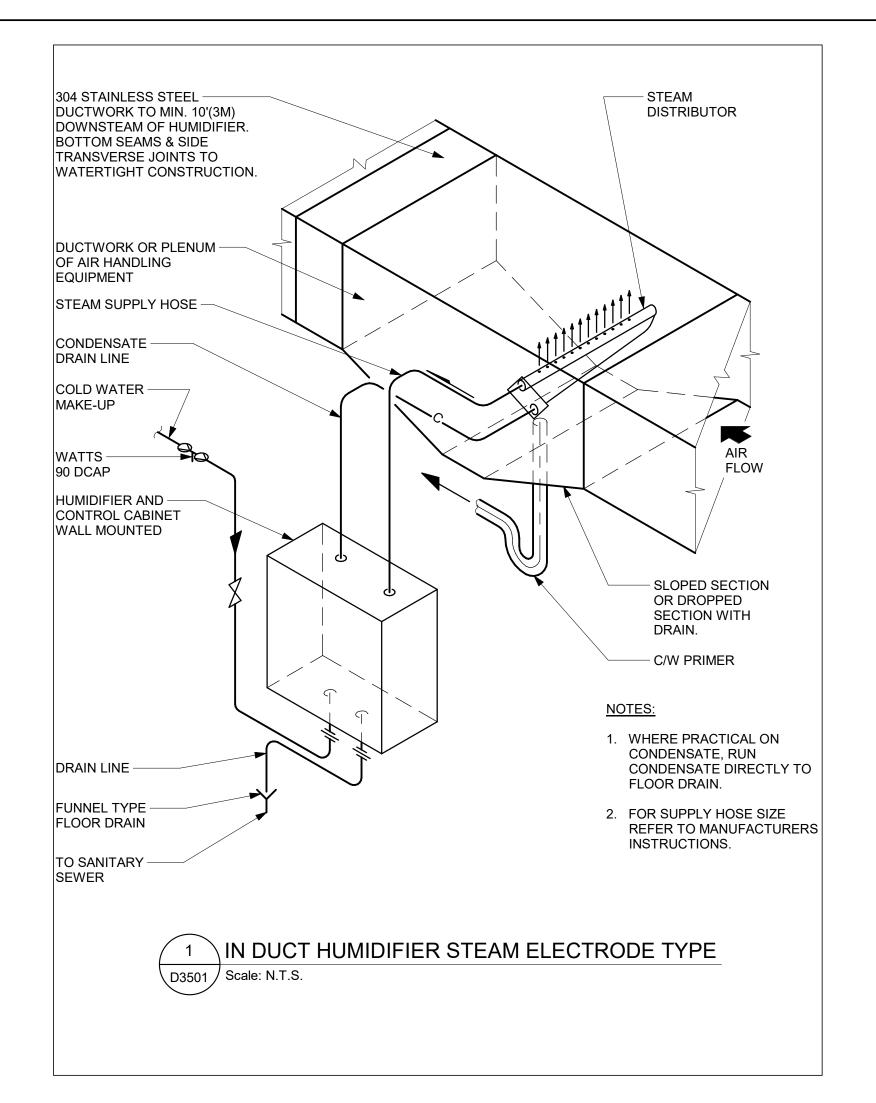
PROJECT MGR: F. BOLOURIAN SHEET TITLE

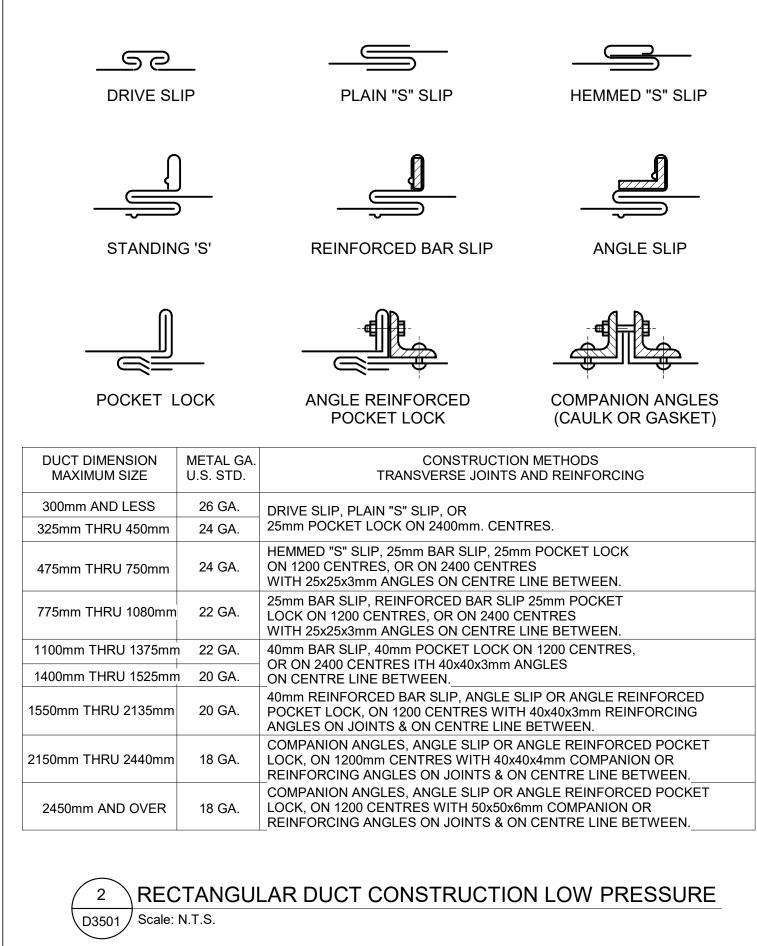
FIRE PROTECTION
DETAILS

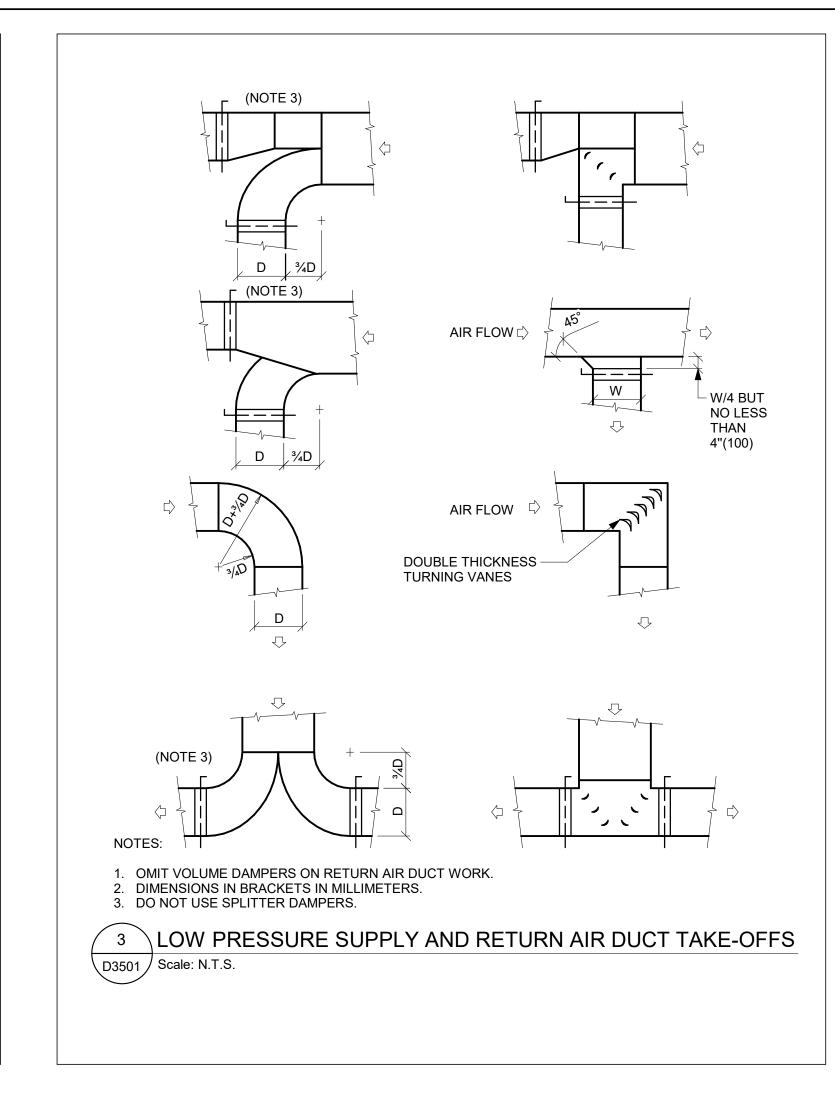
APPROVED BY: **S. LIU**

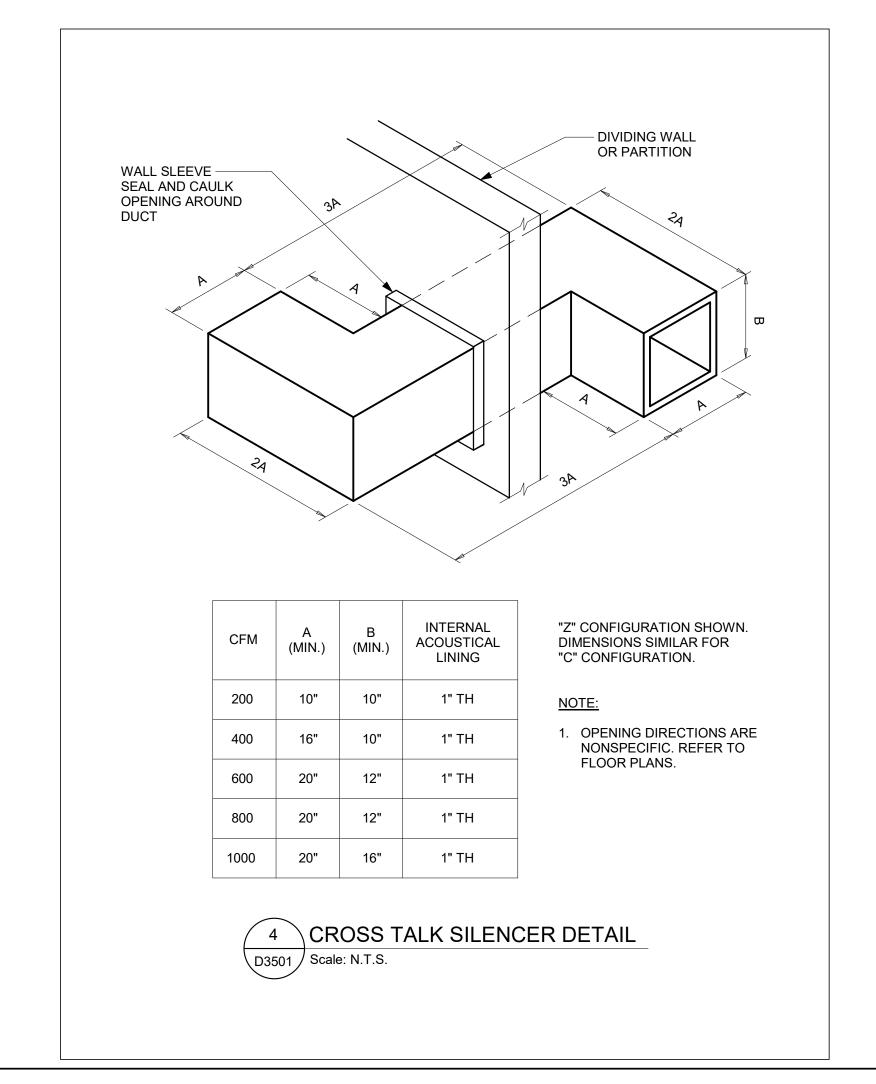
SHEET NUMBER
G03-GAL-D3401 F

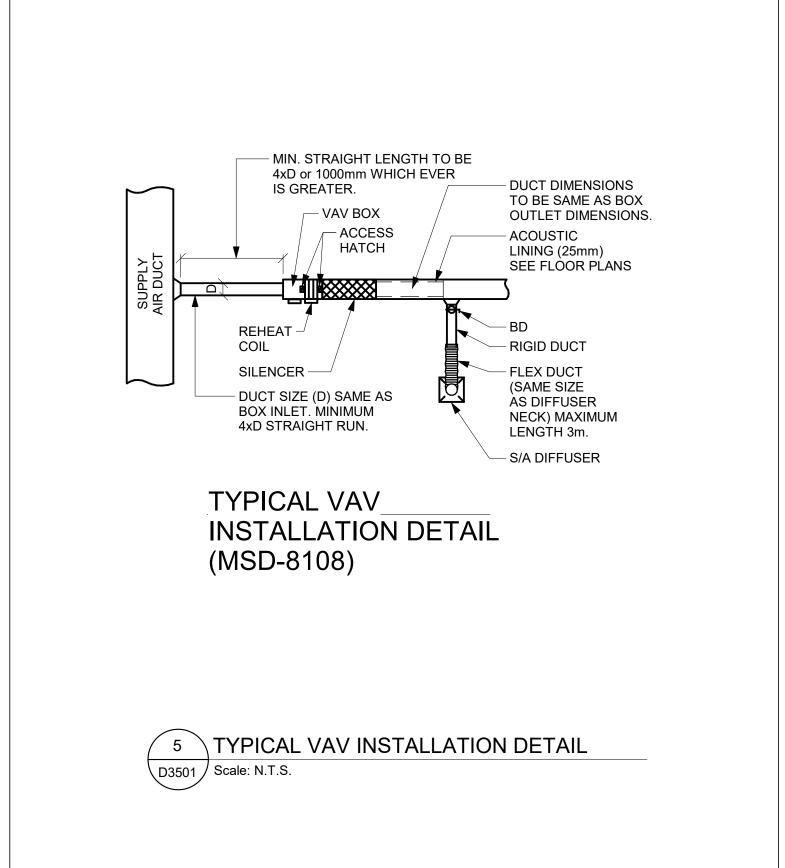
9/2025 7:04:11 PM













E ISSUED FOR REVISED PERMIT F ISSUED FOR TENDER 2025-04-11 CONSULTANTS PRIME CONSULTANT **ARCADIS** 100 - 175 Galaxy Blvd, Toronto, ON M9W 0C9, Canada tel 416 679 1930 www.arcadis.com PROJECT TITLE PROJECT ADDRESS

CITY OF TORONTO **ACCESSIBILITY UPGRADES**

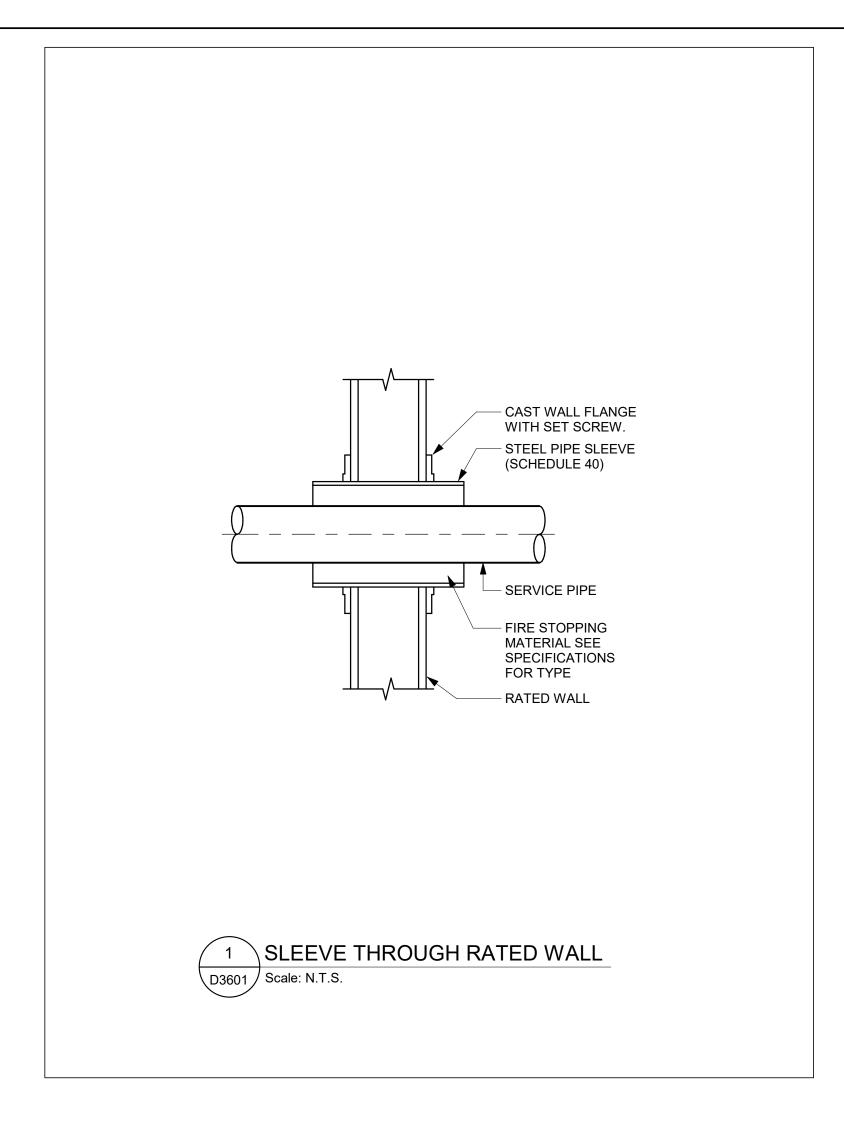
PROJECT NO: 9119- 19- 0162 / Arcadis 30279056 DRAWN BY: CHECKED BY: K. DURUKAN B. LIAO PROJECT MGR APPROVED BY:

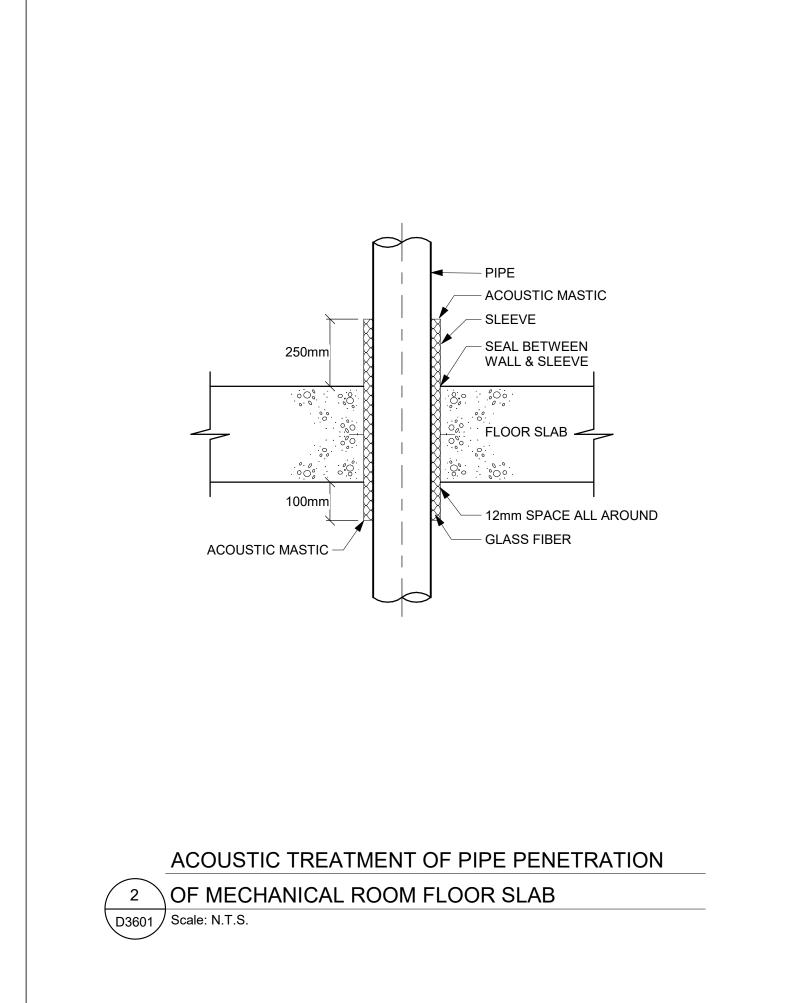
F. BOLOURIAN SHEET TITLE

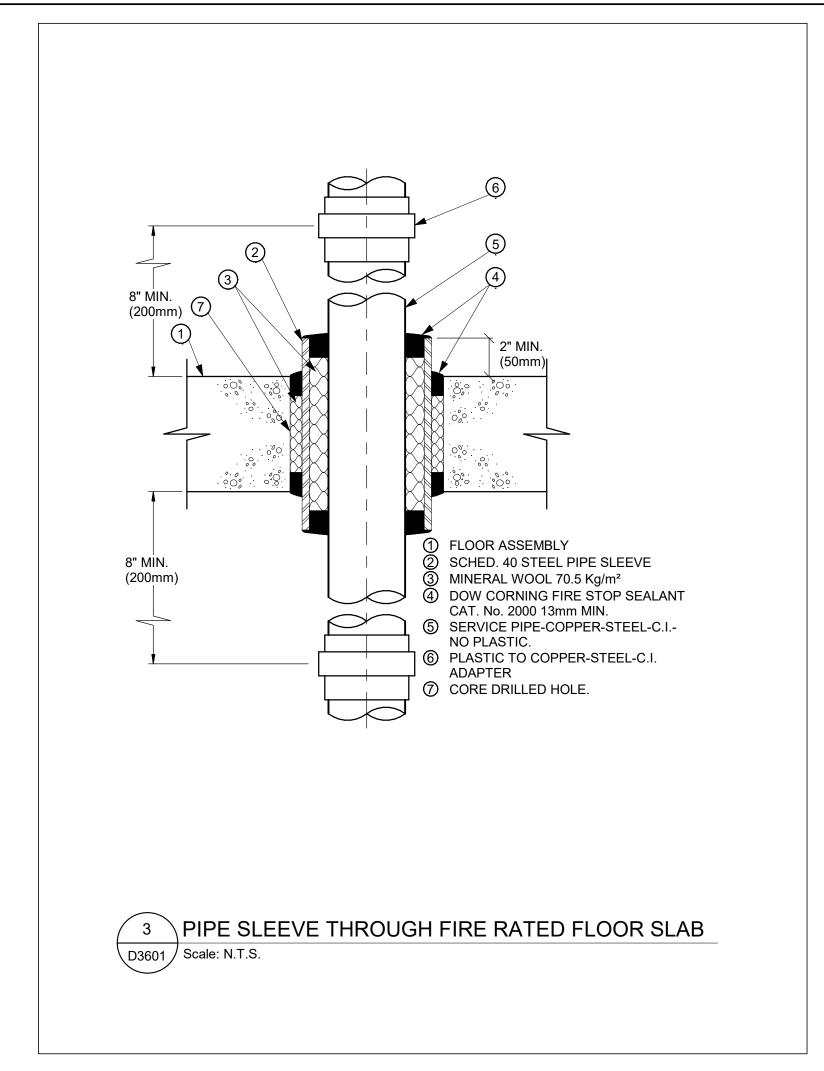
HVAC DETAILS

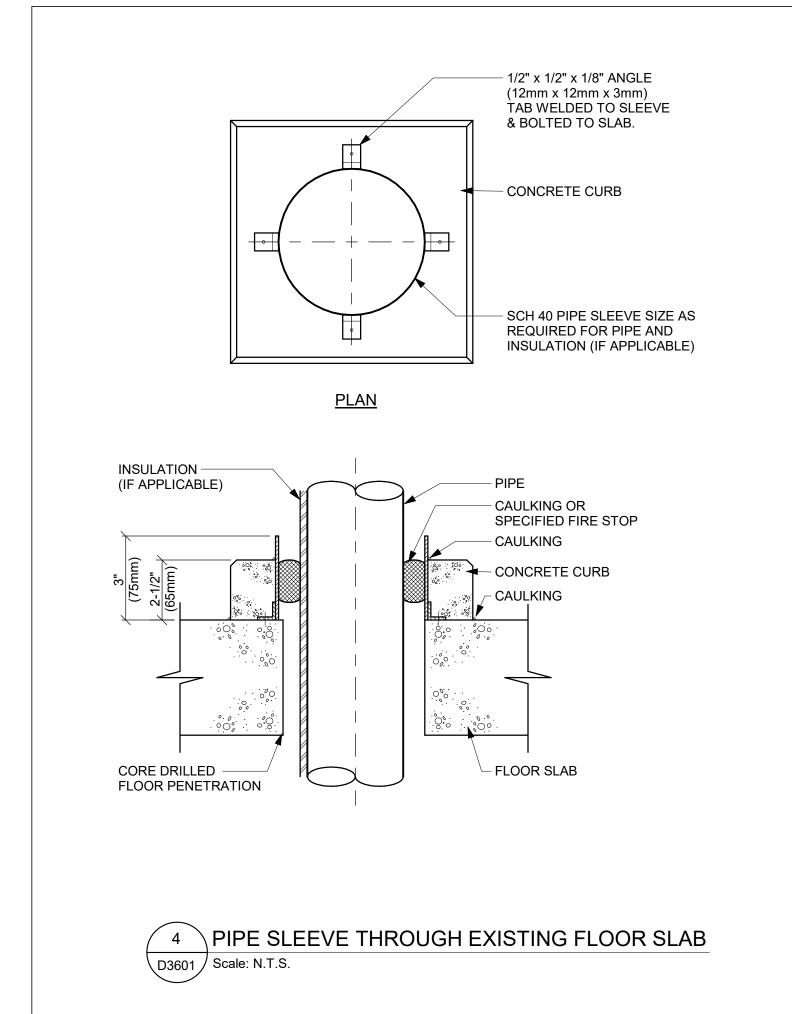
S. LIU

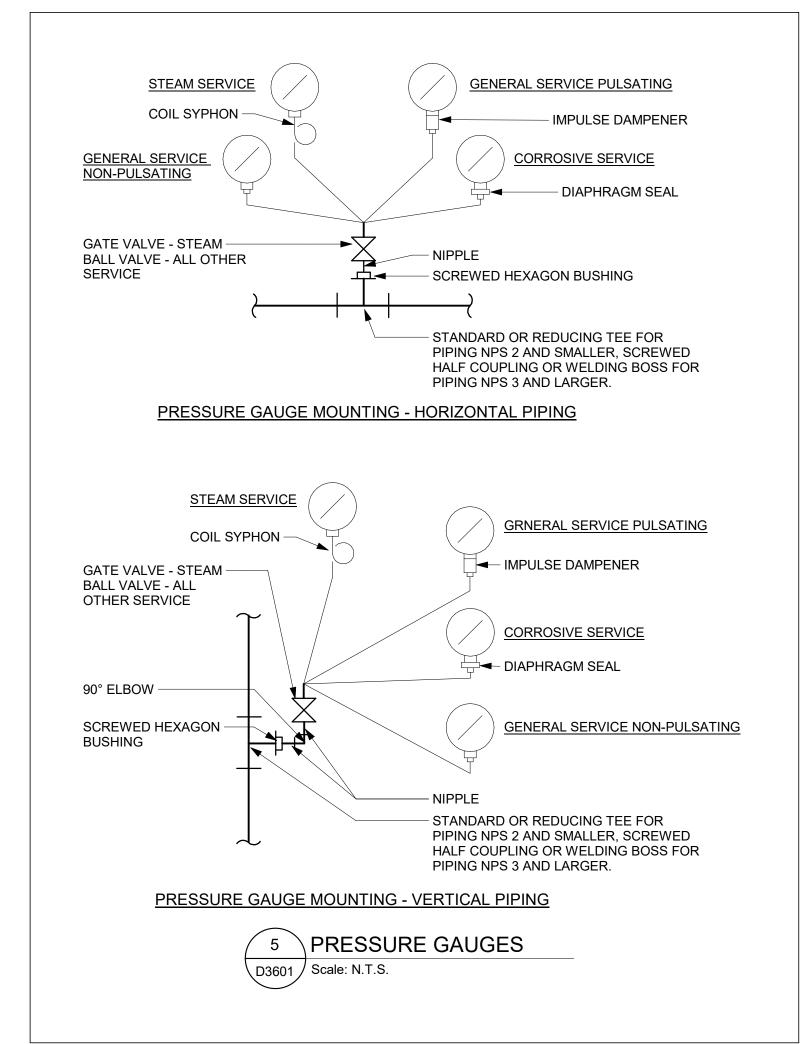
SHEET NUMBER G03-GAL-D3501 F

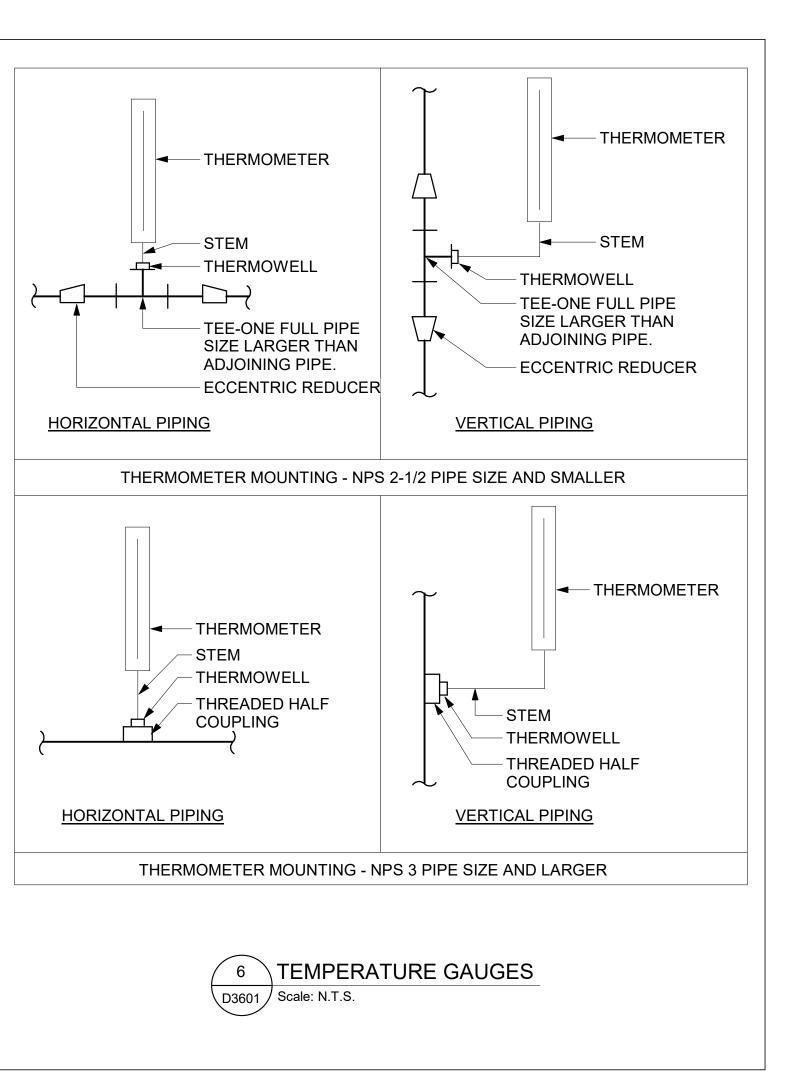

















PROJECT TITLE CITY OF TORONTO **ACCESSIBILITY UPGRADES**

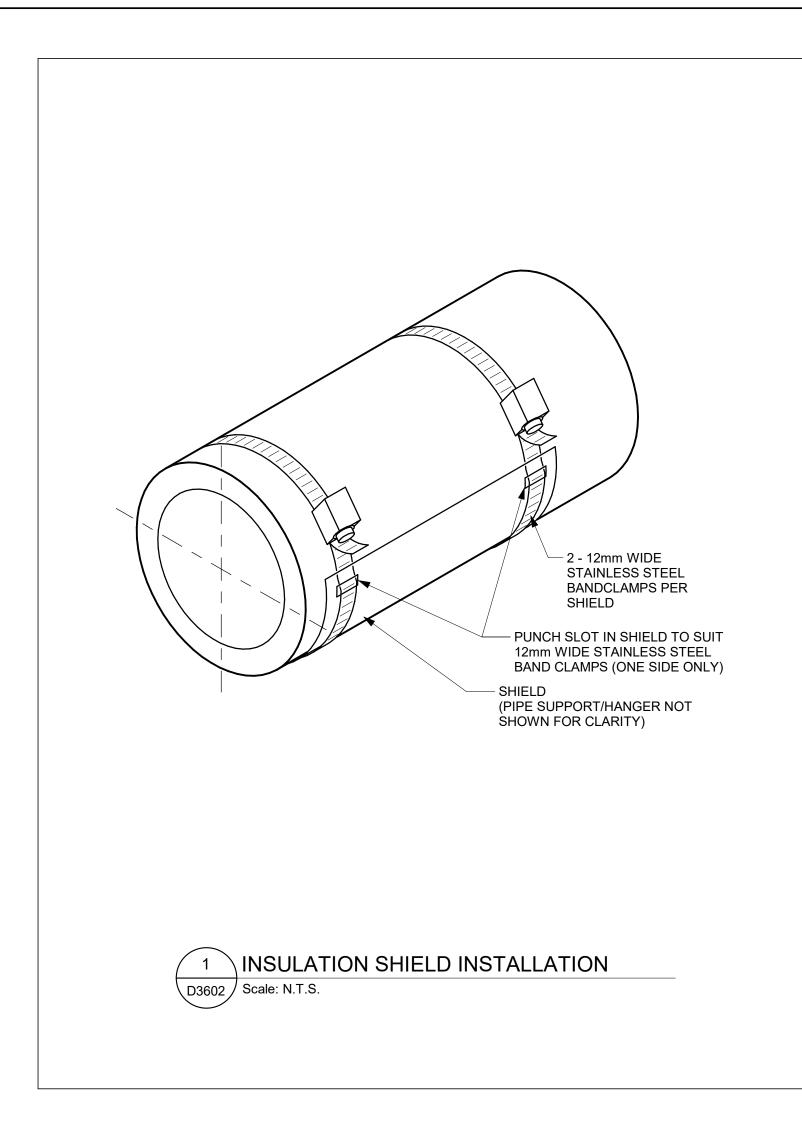
PROJECT ADDRESS

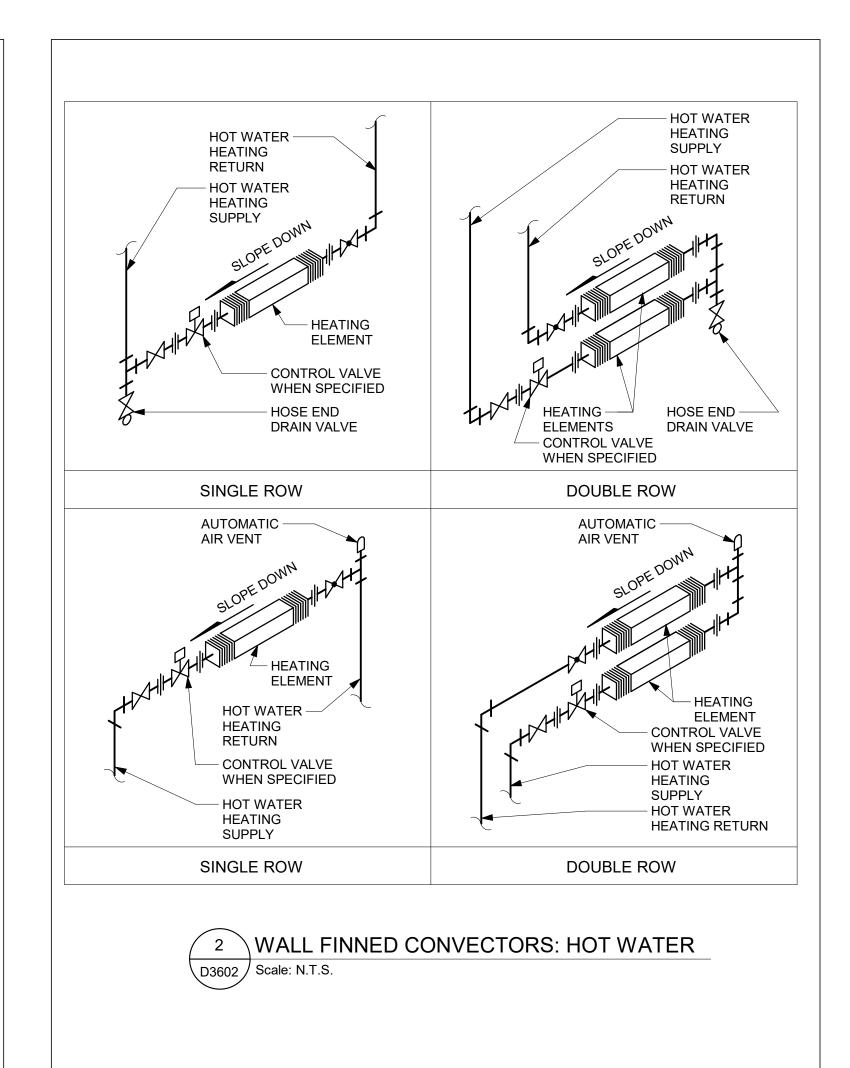
PROJECT NO:	PROJECT NO:		
9119- 19- 0162 / Arcadis 30279056			
DRAWN BY:	CHECKED BY:		
K. DURUKAN	B. LIAO		
PROJECT MGR:	APPROVED BY:		
F. BOLOURIAN	S. LIU		

SHEET TITLE PIPING DETAILS SHEET 1 OF 2

SHEET NUMBER

G03-GAL-D3601 F





CITY OF TORONTO

Corporate Real Estate Management
Project Management Office
Metro Hall Toronto, ON
M5V 3C6

COPYRIGHT

This drawing has been prepared solely for the intended use, thus any reproduction or distribution for any purpose other than authorized by Arcadis is forbidden. Written dimensions shall have precedence over scaled dimensions. Contractors shall verify and be responsible for all dimensions and conditions on the job, and Arcadis shall be informed of any variations from the dimensions and conditions shown on the drawing. Shop drawings shall be submitted to Arcadis for general conformance before proceeding with fabrication.

Arcadis Professional Services (Canada) Inc.

DATE
2021-11-19
2022-02-22
2022-03-18
2022-12-07
2024-06-14
2025-04-11

CONSULTANTS

s

PRIME CONSULTANT



100 - 175 Galaxy Blvd, Toronto, ON M9W 0C9, Canada tel 416 679 1930 www.arcadis.com

PROJECT TITLE
CITY OF TORONTO
ACCESSIBILITY UPGRADES

PROJECT ADDRESS

PROJECT NO: 9119- 19- 0162 / Arcadis 30279056

DRAWN BY:
N. KHOURY

PROJECT MGR:
F. BOLOURIAN

CHECKED BY:
G. VERNESCU

APPROVED BY:
S. LIU

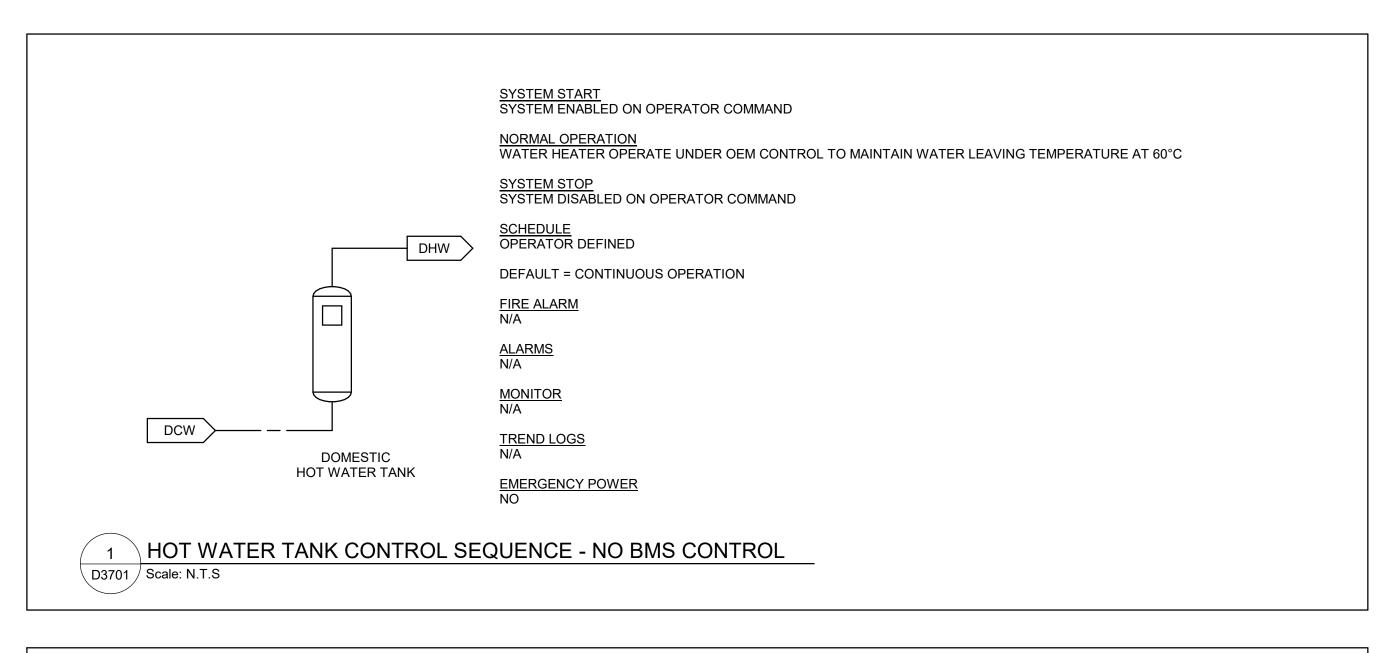
F. BOLOURIAN
SHEET TITLE

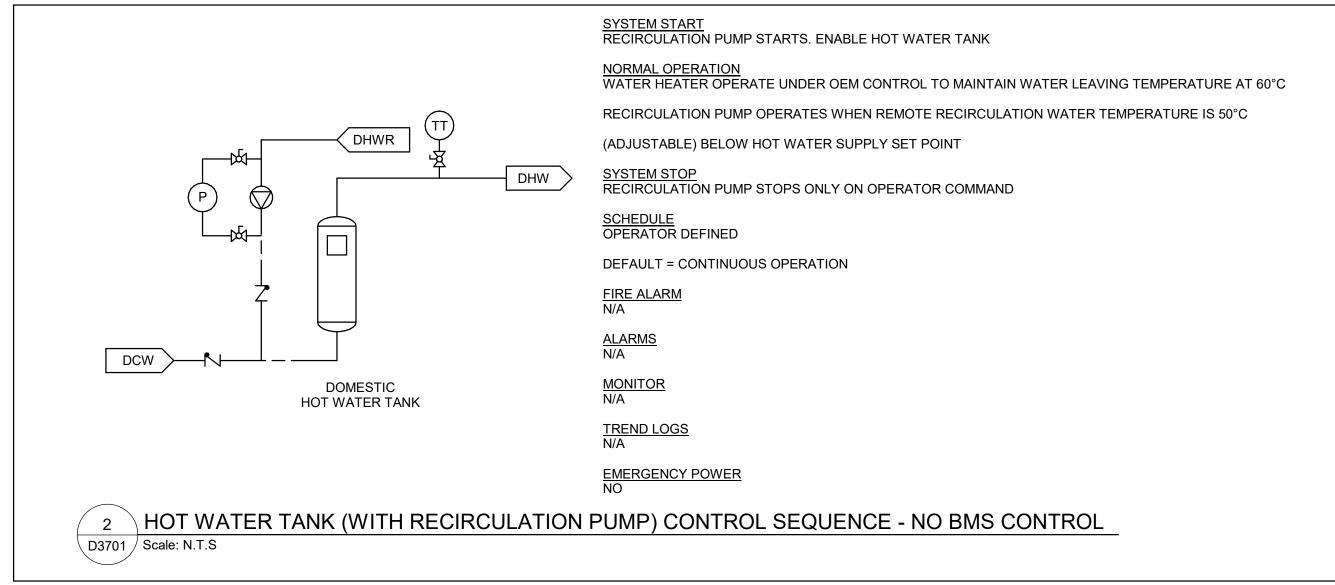
PIPING DETAILS SHEET 2 OF 2

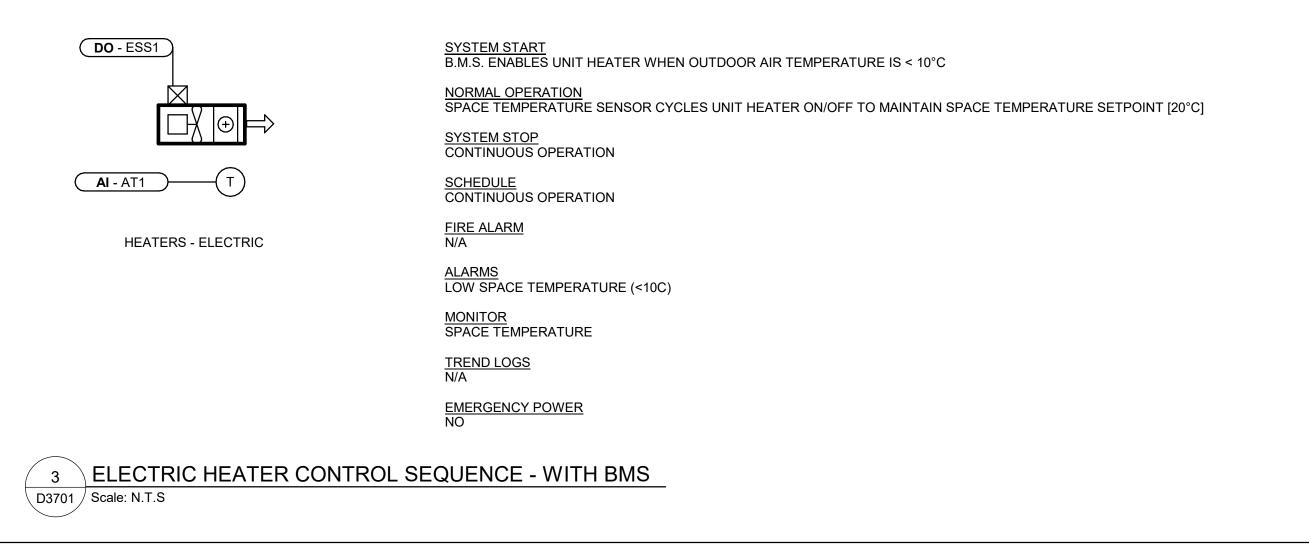
G03-GAL-D3602 F

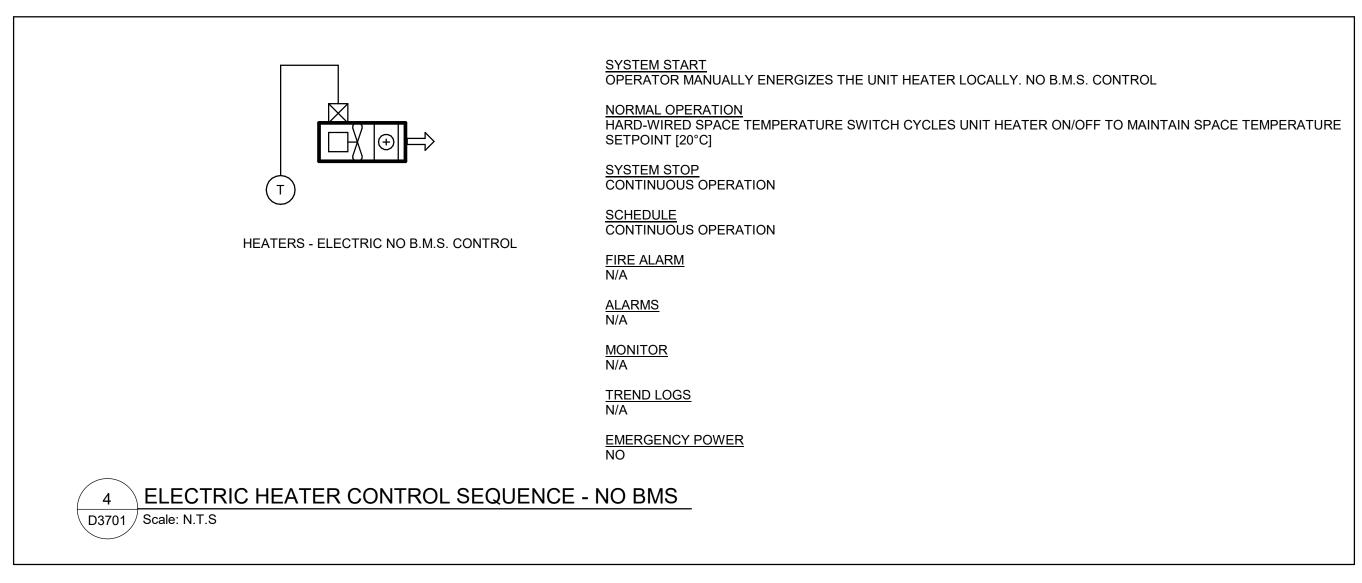
29/2025 7:04:12 PM

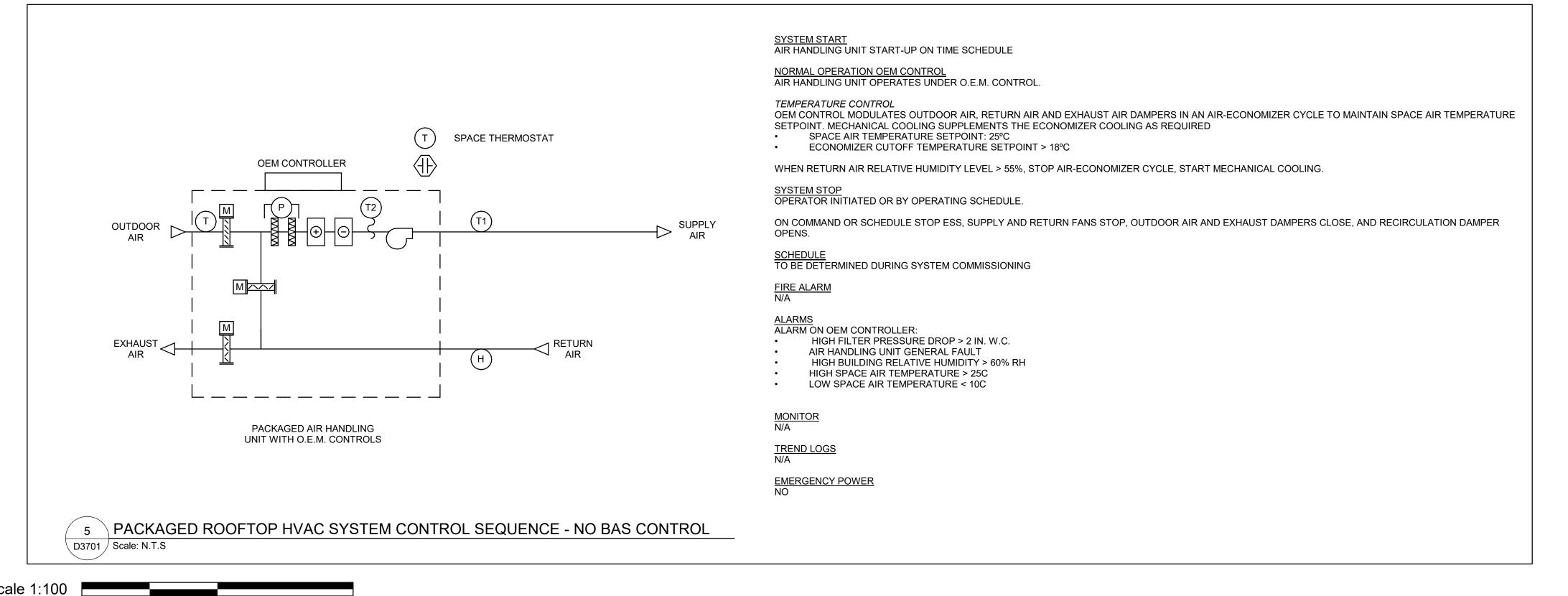
ISSUE













CONSULTANTS SEAL PRIME CONSULTANT ARCADIS 100 - 175 Galaxy Blvd, Toronto, ON M9W 0C9, Canada tel 416 679 1930 www.arcadis.com PROJECT TITLE CITY OF TORONTO **ACCESSIBILITY UPGRADES** PROJECT ADDRESS

G03-GAL-D3701

CONTROL DETAILS

SHEET NUMBER

PROJECT NO:

DRAWN BY:

N. KHOURY

PROJECT MGR

F. BOLOURIAN

SHEET TITLE

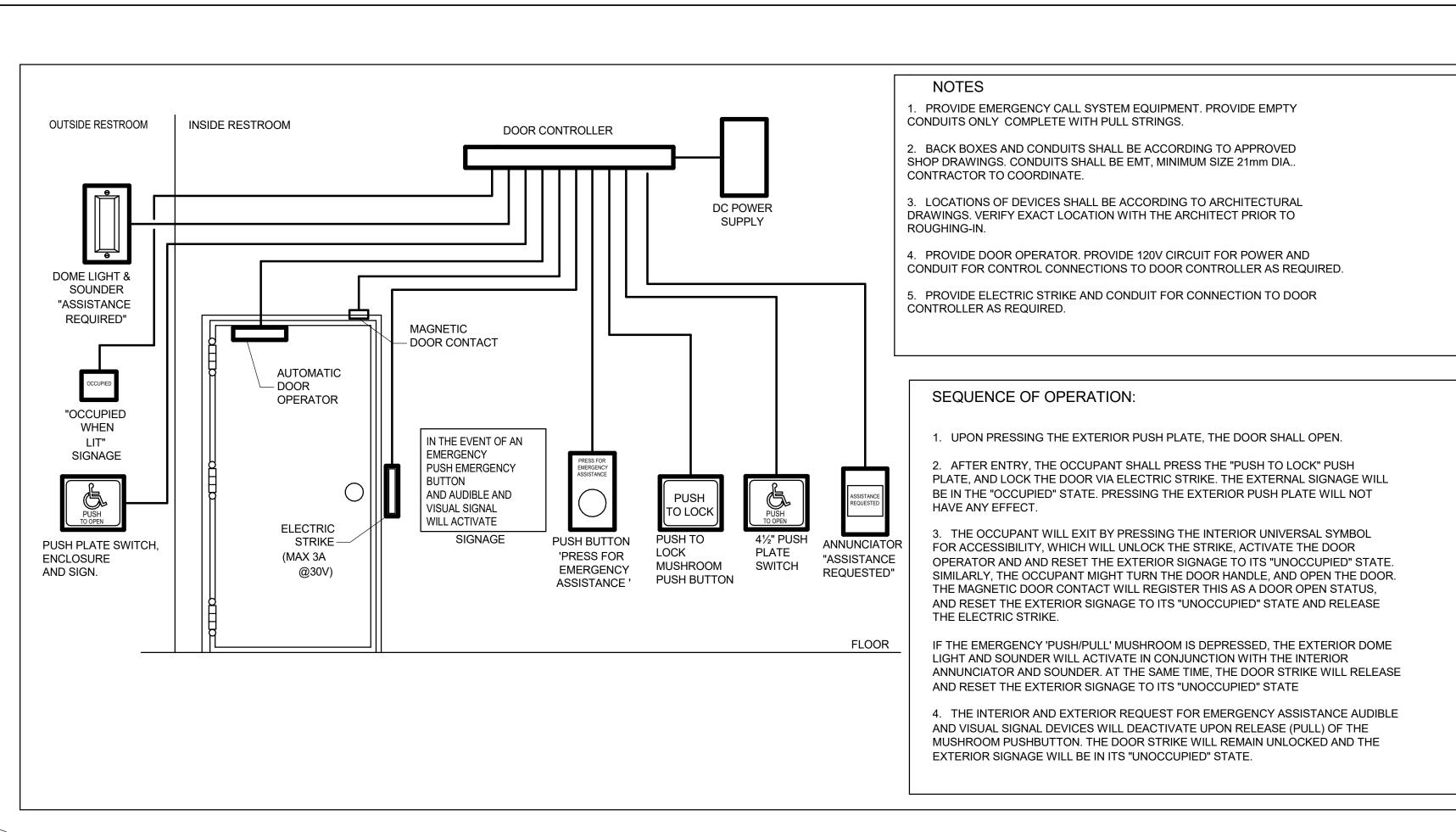
9119- 19- 0162 / Arcadis 30279056

CHECKED BY:

G. VERNESCU

APPROVED BY:

S. LIU



1 UNIVERSAL WASHROOM DETAIL

D4001 / Scale: NTS

---- 1-27C MIN - NOTE-6 TO POWER PANEL TO SECURITY CONTROL PANEL DOOR - 1-21C (TYP.) CONTROL NOTE-7 (TYP.) BOX CEILING LINE OR EQUIVALENT (3000 AFF) CONCEAL CONDUIT BELOW CEILING LINE OR 3000AFF (TYP.) COORDINATE CONDUIT WITH PREFORMED LOCATION FOR DOOR DEVICE BOX FOR REQUEST TO EXIT MONITOR SWITCH DOOR OPERATOR SENSOR AND/OR AUDIO ANNUNCIATOR WHERE REQUIRED (NOTE-8) ACTUATING MAGNET FOR DOOR MONITOR SWITCH INSTALLED IN TOP EDGE OF DOOR. (NOTE-10) EXTEND CONDUIT INSIDE DOOR FRAME JAMB TO STRIKE POSITION - ELECTRICAL TRANSFER HINGE/LINK DOOR POWER PUSH BUTTON CARD READER-SECURE MOUNTED ON SECURE SIDE OF WALL WHEN INDICATED. CARD READER AND/OR KEY PAD ON PUBLIC SIDE OF WALL WHERE DOOR MOUNTED BOLT RELEASE/RETRACT DEVICES REQUIRED (NOTE-8) WHEN USED. (NOTE-9) 1-21C (NOTE-11) ELECTRIC STRIKE (NOTE-12) FLOOR

NOTES:

- 1. THIS CONSTRUCTION DETAIL IS FOR SCHEMATIC PURPOSE ONLY, REFER TO POWER AND SECURITY LAYOUT DRAWINGS AND DOOR HARDWARE SCHEDULE FOR EXACT COMPONENTS REQUIRED AND CONDUIT ROUTING.
- 2. ALL CONDUITS WITH PULL STRING, JUNCTION BOXES, PULL BOXES, DEVICE BOXES AND POWER WIRES BY DIV.26.
- 3. SECURITY DOOR CONTROLLER, CARD READER, ALARM BUZZER, KEYPAD, REQUEST TO EXIT SENSOR AND SECURITY WIRES BY SECURITY VENDER WHERE REQUIRED.
- 4. POWER SUPPLY, DOOR OPERATOR/CONTROLLER, DOOR POWER PUSH BUTTON, ELECTRIC STRIKE/BOLT/LATCH, DOOR CONTACT (MONITOR SWITCH), BY DOOR HARDWARE CONTRACTOR WHERE REQUIRED.
- 5. PROVIDE CONTINUOUS ELECTRICAL RACEWAY CONSISTING OF CONDUIT AND/OR CABLE TRAY. NO FREE AIR RUNNING SECURITY CABLE.
- 6. JUNCTION BOX SIZED TO ACCOMMODATE LOCAL DOOR CONTROL SYSTEM; MIN. 300x300x150 WITH REMOVABLE AND TAMPER RESISTANT COVER; SURFACE MOUNTED FOR SOLID WALL CONSTRUCTION. SAME WITH 100x100x54 DEVICE BOX WITH 38MM EXTENSION RING TO DEPTH OF 92MM, FLUSH MOUNT FOR CAVITY OR BLOCK WALL CONSTRUCTION. USE COMMON CONDUIT, PULL BOXES AND JUNCTION BOXES FOR INTRUSION DETECTION AND ACCESS CONTROL WIRING.
- 7. USE JUNCTION BOX AT CORNER FOR BLOCK WALL CONSTRUCTION. CONCEAL VERTICAL CONDUIT. SURFACE MOUNT HORIZONTAL CONDUIT ON SOLID WALL ONLY
- 8. DEVICE BOX MOUNTED FLUSH WITH SURFACE. PROVIDE SINGLE DEVICE COVER PLASTER RING FOR CAVITY OR BLOCK WALL CONSTRUCTION. REFER TO LAYOUT DRAWING FOR LOCATION. COORDINATE WITH DOOR HARDWARE SCHEDULE FOR EXACT SIZE. DISPENSE WITH WALL BOX WHEN MULLION MOUNT IS INDICATED IN THE DOOR HARDWARE SCHEDULE.
- 9. BOLT RELEASE/RETRACT DEVICE MAY BE PUSH-BAR OR LEVER TYPE. USE TYPE INDICATED IN DOOR HARDWARE
- 10. WHERE DOOR PERFORMANCE REQUIREMENTS CALL FOR INTRUSION DETECTION AND ACCESS CONTROL, USE MAY BE MADE OF 2 SEPARATE SINGLE POLE SWITCHES OR ONE COMMON 2 POLE SWITCH. MAINTAIN SEPARATION BETWEEN WIRING OF TWO SYSTEMS.
- 11. USE OF BRIDGING CONDUIT ACCEPTABLE FOR CAVITY OR BLOCK WALL CONSTUCTION WHERE SITE CONDITIONS PERMIT.
- 12. OMIT WHEN ELECTRIC LATCH IS USED.
- 13. ENSURE THAT WHEN CREDENTIAL IS NOT PRESENTED AND DOOR PUSH BUTTON IS TRIGGERED THAT MOTOR DOES NOT ENGAGE. SEQUENCE OF OPERATION IS TO PRESENT CREDENTIAL -> ACTIVATE DOOR OPERATOR PUSH BUTTON

2 SECURITY SINGLE DOOR DETAIL - POWER OPERATED
D4001 Scale: 1:1



COPYRIGHT

This drawing has been prepared solely for the intended use, thus any reproduction or distribution for any purpose other than authorized by Arcadis is forbidden. Written dimensions shall have precedence over scaled dimensions. Contractors shall verify and be responsible for all dimensions and conditions on the job, and Arcadis shall be informed of any variations from the dimensions and conditions shown on the drawing. Shop drawings shall be submitted to Arcadis for general conformance before proceeding with fabrication.

Arcadis Professional Services (Canada) Inc.

ISSUE	S	
No.	DESCRIPTION	DATE
Α	50% SUBMISSION	2022-04-27
В	90% SUBMISSION	2022-07-29
С	ISSUED FOR PERMIT	2022-07-29
D	ISSUED FOR TENDER	2025-04-11

CONSULTANTS

SEAL

PRIME CONSULTANT



100 - 175 Galaxy Blvd, Toronto, ON M9W 0C9, Canada tel 416 679 1930 www.arcadis.com

PROJECT TITLE
CITY OF TORONTO
ACCESSIBILITY UPGRADES

PROJECT ADDRESS

PROJECT NO: 9119- 19- 0162 / Arcadis 30279056

DRAWN BY:

V. MAC

PROJECT MGR:

N. FRISCIC

CHECKED BY:

M. BOJIC

APPROVED BY:

P. WILLIAMS

SHEET TITLE

ELECTRICAL DETAILS 1

SHEET NUMBER
D4001

D

2025-05-07 11:03:06 AM

MOUNTING HEIGHTS SCHEDULE			
MOUNTING HEIGHTS TO TOP OF DEVICE. ALL DIMENSIONS ARE ABOVE FINISHED FLOOR (AFF) UNLESS	NOTED OTHERWISE.		
MOUNTING HEIGHTS TO TOP OF DEVICE. ALL DIMENSIONS ARE ABOVE FINISHED FLOOR (AFF) UNLESS LIGHT SWITCH	NOTED OTHERWISE. — — — 1050mm — 460mm — 1050mm — 300mm ABOVE COUNTER 460mm — 1050mm — 1050mm — 1200mm — 2460mm — 2460mm — 500mm — CEILING — CEILING — 2000mm — 2000mm — 1800mm — 1800mm — 1800mm — 1050mm — AS PER MANUF. INSTRUCTION — 1050mm — — 2700mm — 2700mm — — 2700mm — — 2700mm — — 1200mm		
MOUNTING HEIGHTS AS APPLICABLE			

GENERAL NOTES:

- 1. PROVIDE 1-#6 GND WIRE FOR ALL UNDERGROUND EMPTY CONDUITS AND COMMUNICATIONS CONDUITS WITHOUT METAL WIRING/CABLES TO FACILITATE FUTURE DETECTION.
- 2. NO SPLICES ARE ALLOWED FOR COMMUNICATION CABLES.
- 3. NO SPLICES ARE ALLOWED BELOW GRADE FOR POWER WIRE AND CABLE.
- 4. THERE MUST BE A BREAK IN ALL UNDERGROUND CONDUITS OUTSIDE THE BUILDING/TOWERS/ELECTRICAL/COMMUNICATIONS/BOILER ROOM TO ALLOW DRAINAGE OF RACEWAY BEFORE ENTERING THE ROOMS.
- 5. PROVIDE LAYOUT (WITH DIMENSIONS) OF ALL UNDERGROUND PULL POINTS INCLUDING HAND HOLES, MAN HOLES AND CONCRETE PULL BOXES TO THE CONSULTANT FOR APPROVAL PRIOR TO INSTALLATION.
- 6. INSTALL HAND HOLES AWAY FROM MAJOR TRAFFIC AREAS (TYPICAL).
- 7. PROVIDE HEAT TRACING PROTECTION FOR WATER PIPES, STORM PIPES AND SANITARY PIPES AS SHOWN ON ELECTRICAL DRAWINGS. REFER TO MECHANICAL DRAWINGS FOR PIPING LAYOUT. HEAT TRACING SHALL BE RAYCHEM MODEL #8XL-TRACE, 208V, 1PH, SELF REGULATING TRACING CABLE OR APPROVED EQUIVALENT, C/W POWER SUPPLY MODULE, THERMOSTAT AND ALL ACCESSORIES FOR A COMPLETE AND FUNCTIONING SYSTEM. STARTUP TEMPERATURE -29°C (-20°F).
- 8. WHERE CONDUITS ARE INSTALLED ACROSS EXPANSION JOINTS, PROVIDE CONDUITS WITH EXPANSION/CONTRACTION FITTINGS.
- 9. <u>ELEVATOR FIRE ALARM AUTOMATIC RECALL:</u>

ELEVATOR LOBBY MOUNTED FIRE DETECTORS AND SECURITY PANEL TO RECALL ELEVATORS TO DESIGNATED LEVEL UPON FIRE ALARM. SHOULD DETECTOR AT DESIGNATED LEVEL ELEVATOR LOBBY INDICATE FIRE, ELEVATOR TO BE DIRECTED TO ALTERNATE LEVEL. REFER TO ELEVATOR AUTOMATIC FIRE RECAL SCHEDULE. ELEVATOR CONTRACTOR TO COORDINATE WITH TSSA AND CONFIRM DESIGNATED/ALTERNATE LEVELS.

- 10. SMOKE DETECTOR AT TOP OF ELEVATOR SHAFT TO BE AIR SAMPLING SMOKE DETECTOR TYPE. INSTALL CONTROL UNIT IN A TAMPER PROOF ENCLOSURE (NEMA 4X) OUTSIDE OF ELEVATOR CLOSET. AIR SAMPLING SMOKE DETECTOR TO BE EST READY SET BY EDWARDS OR APPROVED EQUAL.
- 11. SITE PLAN DRAWINGS INDICATE UNDERGROUND POWER CONDUITS AND CORRESPONDING PULL POINTS (CONCRETE PULL BOXES, HAND HOLES OR MAN HOLES). WHERE OEC REQUIRES ADDITIONAL PULL POINTS FOR WIRING SEPARATION, PROVIDE ADDITIONAL CONCRETE PULL BOX (OR HAND HOLE) AS REQUIRED. IF AN ADDITIONAL MAN HOLE IS REQUIRED, IT IS PREFERRED TO PROVIDE AN ADDITIONAL HAND HOLE OR CONCRETE PULL BOX IF POSSIBLE.

1 ,

CLIENT

CITY OF TORONTO Corporate Real Estate Management Project Management Office Metro Hall Toronto, ON M5V 3C6

COPYRIGHT

This drawing has been prepared solely for the intended use, thus any reproduction or distribution for any purpose other than authorized by Arcadis is forbidden. Written dimensions shall have precedence over scaled dimensions. Contractors shall verify and be responsible for all dimensions and conditions on the job, and Arcadis shall be informed of any variations from the dimensions and conditions shown on the drawing. Shop drawings shall be submitted to Arcadis for general conformance before proceeding with fabrication.

Arcadis Professional Services (Canada) Inc.

ISSUE	S	
No.	DESCRIPTION	DATE
Α	50% SUBMISSION	2022-01-20
В	90% SUBMISSION	2022-02-22
С	ISSUED FOR PERMIT	2022-03-18
D	ISSUED FOR TENDER	2025-04-11

CONSULTANTS

SEA

PRIME CONSULTANT



100 - 175 Galaxy Blvd, Toronto, ON M9W 0C9, Canada tel 416 679 1930 www.arcadis.com

CITY OF TORONTO
ACCESSIBILITY UPGRADES

PROJECT ADDRESS

PROJECT NO:
9119- 19- 0162 / Arcadis 30279056

DRAWN BY: CHECKED BY:
V. MAC M. BOJIC

PROJECT MGR: F.BOLOURIAN SHEET TITLE

ELECTRICAL GENERAL NOTES

APPROVED BY: **P. WILLIAMS**

SHEET NUMBER
G03-G4003

D

2025-05-07 11:09:33 AM

CITY OF TORONTO ACCESSIBILITY UPGRADES

TOUCH AND FEEL INDEX							
SHEET#	SHEET TITLE						
Т00	COVER PAGE						
T01	WASHROOM						
T02	WASHROOM ACCESSORIES						
T02.1	WASHROOM ACCESSORIES						
Т03	WASHROOM FIXTURES & DRINKING FOUNTAIN						
T04	KITCHEN MATERIALS AND FIXTURES						
T05	RESERVED						
T06	TACTILE ATTENTION INDICATORS						
T07	TEXTURAL & COLOUR CONTRAST WARNING STRIP AND NOSING						
T08	DOOR THRESHOLDS						





100 - 175 Galaxy Blvd, Toronto, ON M9W 0C9, Canada tel 416 679 1930 www.arcadis.com

TOUCH AND FEEL INTERIOR FIXTURES AND MATERIALS

Project Number: 9119- 19- 0162 / Arcadis 30279056


Date: 2025-04-11


TOUCH-AND-FEEL DOCUMENT SHOULD BE READ IN CONJUNCTION WITH DRAWINGS AND SPECIFICATIONS

WASHROOM FINISHES						
WASHROOM / SHOWER WALLS	COLLECTION: COLOUR & DIMENSION					
CWT-1	COLOUR: ARCTIC WHITE MATTE					
	SIZE: 100mm X 400mm (4"X16")					
	SUPPLIER: OLYMPIA					
WASHINGON / OLIOWED WALL ACCENT	MATOU EVIOTINO					
WASHROOM / SHOWER WALL ACCENT CWT-2	MATCH EXISTING TILE SIZE IS INDICATED ON ROOM FINISH SCHEDULE					
	THE SIZE IS INSIGNATED STATES OF THE SIZE IS IN THE					
WASHROOM / SHOWER WALL ACCENT	COLLECTION: COLOUR & DIMENSION					
CWT-3	COLOUR: TAUPE, MATTE					
	SIZE: 100mm X 400mm (4"X16")					
	SUPPLIER: OLYMPIA					
WASHROOM / SHOWER WALL ACCENT	COLLECTION: COLOUR & DIMENSION					
CWT-4	COLOUR: DARK GREY MATTE					
0001-4	SIZE: 100mm X 400mm (4"X16")					
	SUPPLIER: OLYMPIA					
	SOLI ELEK. SELIMI IX					
FLOORS	COLLECTION: MICA, MATTE FINISH					
PFT-1	SIZE: 300mm X 600mm (12"X24")					
	MEETS DYNAMIC COEFFICIENT OF FRICTION					
	PREFERRED SUPPLIER: D9 / EMOTION					
SHOWER FLOORS	COLLECTION: STI MOSAICO					
PFT-2	COLOUR: MID GREY UNGLAZ					
	SIZE: 50mm X 50mm (2"X2")					
	MEETS DYNAMIC COEFFICIENT OF FRICTION					
	SUPPLIER: STONE TILE					
FLOORS	MATCH EXISTING					
PFT-3	TILE SIZE IS INDICATED ON ROOM FINISH SCHEDULE					
FLOORS	COLLECTION: CORE COLLECTION TERRA					
PFT-4	COLOUR: 200 SMOOTH (V)					
	SIZE: 304.8mm X 609.6mm (12"X24")					
	MEETS DYNAMIC COEFFICIENT OF FRICTION					
	SUPPLIER: MOSA TILE					

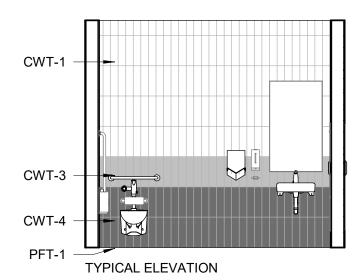
FOR WASHROOMS WHERE ALL FIXTURES AND WALLS ARE BEING REMOVED ONLY







PFT-4





PICTURE 1



PICTURE 2

NOTE: PICTURES ARE ONLY FOR ILLUSTRATION PURPOSES

ARCADIS

100 - 175 Galaxy Blvd, Toronto, ON M9W 0C9, Canada tel 416 679 1930 www.arcadis.com

AND STAKEHOLDERS



CITY OF TORONTO ACCESSIBILITY UPGRADES CITY OF TORONTO ACCESSIBILITY UPGRADES

NOTE: THE FINISHES PRESENTED ON THIS PAGE ARE THE BASIS OF DESIGN - ANY ALTERNATES ARE SUBJECT TO APPROVAL BY CITY OF TORONTO, PROJECT MANAGER, FACILITY MANAGER

DRAWING TITLE:

WASHROOM

Project No: 9119- 19- 0162 / Arcadis 30279056

Date: 2025-04-11

Issue: ISSUED FOR TENDER

NO.



SHELF: SHLF GAMCO MS-18 STAINLESS STEEL MIRROR SHELF – 18"



SOAP DISH: SDI-1

SOAP DISH: SDI-2

BRADLEY MODEL NO. SA16

RECESSED MOUNTED SOAP DISH, HEAVY

DUTY STAIN FINISH STAINLESS STEEL.

SURFACE MOUNTED, STAINLESS STEEL, TYPE 304 FLANGE. BRADLEY MODEL NO. 901

COAT HOOK: CTH-2
B-2116 12-GAUGE (2.7mm)
CASE HARDENED STEEL.
ONE PIECE BRASS
CASTING WITH SATIN
NICKEL-PLATED FINISH

COAT HOOK: CTH-1

EDGES.

B-983 STAINLESS STEEL, 14-

GAUGE AUTO-RELEASE

EXPOSED STAIN FINISH,

FACEPLATE WITH SLOPED

CLOTHES HOOK WITH



HAND DRYER: HNDR
DYSON SPRAYED NICKEL 307174-01,
NET WEIGHT: 2.9 KG / 6.17 LBS.
H:39.3CM X W:19CM X D:10CM



TOILET TISSUE DISPENSER: TPD SURFACE-MOUNTED TWIN JUMBO-ROLL B-2892: 18-8, TYPE-304, 20-GAUGE (1.0MM) STAINLESS STEEL WITH SATIN-FINISH. EQUIPPED WITH A TUMBLER LOCK KEYED LIKE OTHER BOBRICK WASHROOM ACCESSORIES.



MIRROR: MIR
6 MM" FLOAT GLASS, SELECTED FOR
SILVERING, ELECTROLYTICALLY
COPPER-PLATED BY GALVANIC
PROCESS FURNISH UNITS IN TYPE 430
STAINLESS STEEL FRAMING



SOAP DISPENSER: SD-1
WALL MOUNTED, AUTOMATIC STAINLESS
STEEL WITH STAIN FINISH, CLEAR ACRYLIC
REFILL INDICATOR WINDOW AND KEY LOCK.
BRADLEY 6A00-11.



SOAP DISPENSER: SD-2
COUNTER MOUNTED, TOUCH FREE, ONE
PIECE, CAST BRASS CONSTRUCTION ABOVE
DECK, SINGLE MOUNT FOAM SOAP
DISPENSER WITH ADJUSTABLE SENSOR.
MOEN, MODEL NO. 8560



L-SHAPED GRAB: GRB-1
SATIN FINISH WITH PEENED GRIPPING
SURFACE; 18-GAUGE (1.2MM) STAINLESS
STEEL TUBING WITH SATIN-FINISH. 38MM
OUTSIDE DIAMETER. ENDS ARE HELIARC
WELDED TO FLANGES. CLEARANCE
BETWEEN THE GRAB BAR AND WALL IS
38MM. 30" X 30"
762MM X 762MM)



L-SHAPED GRAB: GRB-2
SATIN FINISH WITH PEENED GRIPPING
SURFACE; 18-GAUGE (1.2MM) STAINLESS
STEEL TUBING WITH SATIN-FINISH. 38MM
OUTSIDE DIAMETER. ENDS ARE HELIARC
WELDED TO FLANGES. CLEARANCE
BETWEEN THE GRAB BAR AND WALL IS
38MM. 40" X 30"
(1016MM X 762MM)





GRAB BAR: GRB-3

SATIN FINISH WITH PEENED GRIPPING SURFACE; 18-GAUGE (1.2MM) STAINLESS STEEL TUBING WITH SATIN-FINISH. 38MM OUTSIDE DIAMETER. ENDS ARE HELIARC WELDED TO FLANGES. CLEARANCE BETWEEN THE GRAB BAR AND WALL IS 38MM. 30" (762MM) **GRAB BAR: GRB-4**

SATIN FINISH WITH PEENED GRIPPING SURFACE; 18-GAUGE (1.2MM) STAINLESS STEEL TUBING WITH SATIN-FINISH. 38MM OUTSIDE DIAMETER. ENDS ARE HELIARC WELDED TO FLANGES. CLEARANCE BETWEEN THE GRAB BAR AND WALL IS 38MM. 36" (914MM) GRAB BAR: GRB-5

SATIN FINISH WITH PEENED GRIPPING SURFACE; 18-GAUGE (1.2MM) STAINLESS STEEL TUBING WITH SATIN-FINISH. 38MM OUTSIDE DIAMETER. ENDS ARE HELIARC WELDED TO FLANGES. CLEARANCE BETWEEN THE GRAB BAR AND WALL IS 38MM. 40" (1016MM)



100 - 175 Galaxy Blvd, Toronto, ON M9W 0C9, Canada tel 416 679 1930 www.arcadis.com



CITY OF TORONTO
ACCESSIBILITY UPGRADES
CITY OF TORONTO

CITY OF TORONTO ACCESSIBILITY UPGRADES DRAWING TITLE:

WASHROOM ACCESSORIES

Project No: 9119- 19- 0162 / Arcadis 30279056

Date: 2025-04-11

Issue: ISSUED FOR TENDER

NO.



PAPER TOWEL DISPENSER & WASTE RECEPTACLE: PTD/WR (SR) WASTE RECEPTACLE: PTD/WR (R) **SEMI-RECESSED** B-38032: 18-8, TYPE 304, HEAVY-GAUGE STAINLESS STEEL. ALL-WELDED CONSTRUCTION.



PAPER TOWEL DISPENSER AND RECESSED CONVERTIBLE B-3940: 18-8, TYPE 304, HEAVY-GAUGE STAINLESS STEEL. EXPOSED SURFACES HAVE STAIN-FINISH.



PAPER TOWEL DISPENSER AND WASTE RECEPTACLE: PTD/WR (S) SURFACE-MOUNTED B-3699: 18-8, TYPE 304, 22-GAUGE (0.8mm) STAINLESS STEEL. ALL-WELDED CONSTRUCTION. EXPOSED SURFACES HAVE STAIN-FINISH.





PAPER TOWEL DISPENSER: PTD (S) PAPER TOWEL DISPENSER: PTD (R) SURFACE MOUNTED B-2974: TYPE RECESSED B-35903: TYPE 304, 304, 18 GUAGE STAINLESS STEEL. ALL-WELDED CONSTRUCTION.

HEAVY-GAUGE STAINLESS STEEL. ALL-WELDED CONSTRUCTION. EXPOSED SURFACES HAVE STAIN-FINISH.



100 - 175 Galaxy Blvd, Toronto, ON M9W 0C9, Canada tel 416 679 1930 www.arcadis.com



CITY OF TORONTO ACCESSIBILITY UPGRADES CITY OF TORONTO

ACCESSIBILITY UPGRADES

DRAWING TITLE:

WASHROOM ACCESSORIES

Project No: 9119- 19- 0162 / Arcadis 30279056

Date: 2025-04-11

Issue: ISSUED FOR TENDER

T02.1



WALL MOUNTED SINK:
(BARRIER FREE USE) L1H
DECORUM WALL HUNG
LAVATORY WITH EVERCLEAN
9024.001EC.020 - VITREOUS
CHINA, WHITE FINISH, WITH
SINGLE FAUCET HOLE AND
OVERFLOW



COUNTER-MOUNTED SINK: L1
WHITE, SELF-RIMMING,
REAR/FRONT OVERFLOW,
DRILLED FOR 100 MM SUPPLY
FITTING.
AMERICAN STANDARD
"AQUALYN" #0475.047.020 518 X
441 MM



COUNTER-MOUNTED SINK: (BARRIER FREE USE) L2H WHITE, FOR BARRIER FREE USE, SELF-RIMMING WITH SEALANT, OVERFLOW, DRILLED FOR 100 MM SUPPLY FITTING. AMERICAN STANDARD "AQUALYN" #0475.047.020 518 X 441 MM



WALL MOUNTED SINK C/O WITH SHROUD: (BARRIER FREE USE)
L3H
DECORUM WALL HUNG
LAVATORY WITH EVERCLEAN
NO.
9134.001EC/0059.020EC
SHROUD - VITREOUS CHINA,
WHITE FINISH, WITH SINGLE

FAUCET HOLE AND OVERFLOW



UNDER-MOUNTED SINK: (BARRIER FREE USE) L4H WHITE, FOR BARRIER FREE USE WITH REAR OVERFLOW AND UNDERMOUNT CLIPS AMERICAN STANDARD OVALYN UNICERSAL ACCESS 9482.000 489 X 400MM

DRINKING FOUNTAIN



DRINKING FOUNTAIN: DF
EZSDWSLK GALVANIZED STEEL WALL MOUNTED,
WHEELCHAIR TYPE WATER COOLER WITH STAINLESS
STEEL TOP, FRONT AND SIDE MOUNTED PUSH TO
OPERATE LEVER(S), SENSOR, TOUCHLESS
ACTIVATION WITH AUTO SHUT OFF BOTTLE FILLER,
FLEXI-GUARD SAFETY BUBBLER, AND TRAP PACKAGE.

FAUCET: TO BE USED WITH ALL LAVATORY TYPES

MOEN ALIGN SENSOR FAUCET - 8559 ELECTRONIC 'NO-TOUCH' HARDWIRED POWERED FAUCET



TOILET: W1H<u>WALL HUNG</u> - WHITE FINISH - VITREOUS
CHINA WITH EVERCLEAN ANTIMICROBIAL
SURFACE. NO. 3351.101.002



TOILET: W2H<u>FLOOR MOUNTED</u> WHITE FINISH - VITREOUS CHINA WITH EVERCLEAN ANTIMICROBIAL SURFACE. NO. 3461.001.020



TOILET WITH TANK: W3H<u>FLOOR MOUNTED</u> WHITE FINISH - VITREOUS CHINA WITH EVERCLEAN ANTIMICROBIAL SURFACE. PA TANK, 1.1 GPF WHITE



URINAL: U1H
WALL HUNG 6590.001.020 - WASHBROOK FLOWISE EXTENDED SIDES FOR PRIVACY - WASHDOWN
ACTION - FLUSHING RIM - 19 MM DIA.



100 - 175 Galaxy Blvd, Toronto, ON M9W 0C9, Canada tel 416 679 1930 www.arcadis.com



CITY OF TORONTO ACCESSIBILITY UPGRADES CITY OF TORONTO ACCESSIBILITY UPGRADES DRAWING TITLE:

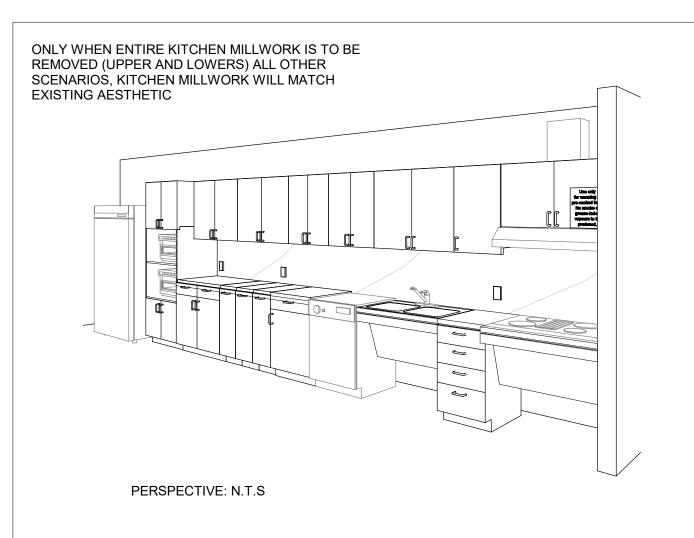
WASHROOM FIXTURES & DRINKING FOUNTAIN

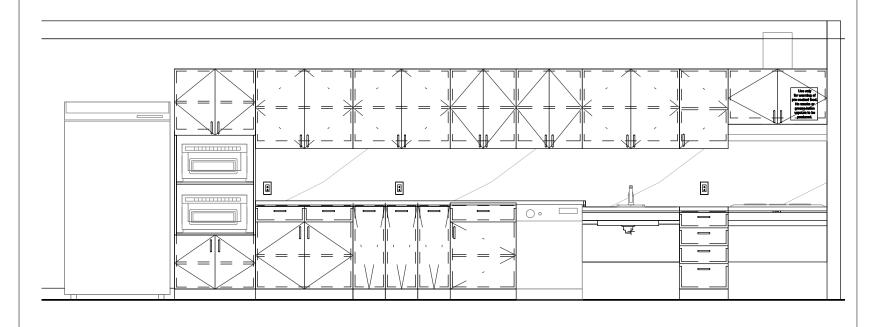
Project No: 9119- 19- 0162 / Arcadis 30279056

Date: 2025-04-11

Issue: ISSUED FOR TENDER

NO.





ELEVATION: N.T.S


PERSPECTIVE & ELEVATION VIEWS ARE REPRESENTATIVE ONLY - REFER TO BUILDING-SPECIFIC DRAWINGS




COUNTERTOP AND
BACKSPLASH: Q-1
CAESARSTONE - QUARTZ
SUPERNATURAL COLLECTION
SEA D90
1111 VIVID WHITE



CABINETS: PLAM-1 PLASTIC LAMINATE WILSONART NORTH SEA D90



PAINT: PT-1 SHERWIN WILLIAMS SW 7004 SNOWBOUND PAINT SHIELD EGGSHEL SHEEN



UPPER CABINETS: PLAM-2 PLASTIC LAMINATE WILSONART ALABASTER D431



FAUCET:
AMERICAN STANDARD NO.
7074100.00
SINK:
UCS6105P-1 SINGLE BOWL



FAUCET:
AMERICAN STANDARD NO.
7074100.00
SINK:
FRANKE COMMERCIAL
UCD6405P



FAUCET:
MOEN ALIGN WITH
MOTIONSENSE NO. 7565EC
SINK:
UCS6105P-1 SINGLE BOWL



FAUCET:
MOEN ALIGN WITH
MOTIONSENSE NO. 7565EC
SINK:
FRANKE COMMERCIAL
UCD6405P



100 - 175 Galaxy Blvd, Toronto, ON M9W 0C9, Canada tel 416 679 1930 www.arcadis.com



CITY OF TORONTO ACCESSIBILITY UPGRADES CITY OF TORONTO ACCESSIBILITY UPGRADES DRAWING TITLE:


KITCHEN MATERIALS AND FIXTURES

Project No: 9119- 19- 0162 / Arcadis 30279056

Date: 2025-04-11

Issue: ISSUED FOR TENDER

NO.



RESERVED



100 - 175 Galaxy Blvd, Toronto, ON M9W 0C9, Canada tel 416 679 1930 www.arcadis.com



CITY OF TORONTO ACCESSIBILITY UPGRADES CITY OF TORONTO ACCESSIBILITY UPGRADES DRAWING TITLE:


RESERVED

Project No: 9119- 19- 0162 / Arcadis 30279056

Date: 2025-04-11

Issue: ISSUED FOR TENDER

NO



TA - 1a (SURFACE MOUNTED) INTERIOR AND EXTERIOR TA - 1b (CAST IN PLACE) EXTERIOR

TA - 1c (SURFACE MOUNTED FIRE RATED) INTERIOR



TA - 2a (SURFACE MOUNTED) INTERIOR AND EXTERIOR TA - 2b (CAST IN PLACE) EXTERIOR





WAYFINDING BARS





TRUNCATED DOMES

WAYFINDING BARS

TA - 4

POLYMER, COMPOSITE TACTILE INDICATORS

- SURFACE APPLIED SUITABLE FOR INTERIOR APPLICATIONS
- FIRE RATED TILES FOR INTERIOR APPLICATIONS HIGHER THAN 6 FLOORS
- CAST IN PLACE SUITABLE FOR EXISTING

ENGINEERED POLYMER COMPOSITE TACTILE INDICATORS


- EXTERIOR APPLICATIONS
- FOR NEWLY CONSTRUCTED CURBS RAMPS, STAIRS, RAMPS, OR PLATFORM EDGES

RESILIENT POLYMER TACTILE INDICATORS

- INTERIOR OR EXTERIOR APPLICATIONS
- TRUNCATED DOME OR WAYFINDING BAR VARIANTS.
- FOR SKATE RINK EDGES OR USE WITH VCT FLOORING

PORCELAIN TACTILE INDICATORS

- INTERIOR OR EXTERIOR APPLICATIONS
- TRUNCATED DOME OR WAYFINDING BAR VARIANTS.
- FOR USE WITH PORCELAIN TILE FLOORING



TA - 5



TA - 6

INDICATORS



TA - 7

TA - 3



TA - 8

CAST IRON CAST IN PLACE TACTILE INDICATORS

- EXTERIOR APPLICATION
- HIGHLY DURABLE
- FOR NEW CONSTRUCTION HIGH TRAFFIC AREAS

INDIVIDUAL STAINLESS STEEL PLATE TACTILE

- INTERIOR OR EXTERIOR APPLICATIONS
- FOR HIGH PROFILE ARCHITECTURAL SPACES
 WHERE AESTHETICS ARE IMPORTANT

TRUNCATED DOMES:

- INDIVIDUAL STAINLESS STEEL TACTILE INDICATORS
- INTERIOR OR EXTERIOR APPLICATIONS
- CAN BE INSTALLED ON ALL SURFACES
- FOR HIGH PROFILE ARCHITECTURAL SPACES WHERE AESTHETICS ARE IMPORTANT
- TO BE USED ON NON-HERITAGE DESIGNATED STAIRS

GUIDANCE BARS:

- INDIVIDUAL STAINLESS STEEL, BRASS, BRONZE OR ALUMINUM CARBORUNDUM NON-SLIP OR LINEAR GROOVE PATTERN.
- INTERIOR APPLICATIONS
- CAN BE INSTALLED ON ALL SURFACES
- FOR HIGH PROFILE ARCHITECTURAL SPACES WHERE AESTHETICS ARE IMPORTANT
- TO BE USED ON NON-HERITAGE DESIGNATED STAIRS



100 - 175 Galaxy Blvd, Toronto, ON M9W 0C9, Canada tel 416 679 1930 www.arcadis.com



CITY OF TORONTO ACCESSIBILITY UPGRADES CITY OF TORONTO ACCESSIBILITY UPGRADES DRAWING TITLE:

TACTILE ATTENTION INDICATORS

Project No: 9119- 19- 0162 / Arcadis 30279056

Date: 2025-04-11

Issue: ISSUED FOR TENDER

NO.



TA - 11 INTERIOR AND EXTERIOR TEXTURAL WARNING STRIP

- AFFIXED WITH ADHESIVE AND SCREWS
- SIZES: 50.8MM X 203MM
- REFER TO DRAWINGS FOR REQUIRED LENGTH AND WIDTH



WHEN CONCRETE IS POURED

SIZES: 50.8MM X 76.2MM WIDE

AND WIDTH

INSTALLED IN WET-SET CONCRETE.


TA - 12 EXTERIOR CAST IN PLACE CONTRAST AND TEXTURAL WARNING STRIP





TA - 16 INTERIOR AND EXTERIOR USE (ON EXISTING) ON SMOOTH SURFACES STAIR NOSING FOR:
TILE, CONC, WOOD, CARPET, VINYL.

- ANODIZED ALUMINUM NOSE, INSTALLED WITH EITHER NON-SLIP STRIP OR WITH PHOTOLUMINESCENT CONTRAST STRIP.
- AVAILABLE IN 5 DIFFERENT PROFILES TO MATCH
 THE DESIGN OF THE STEP EDGE
- AFFLICTED WITH ADHESIVE OR ADHESIVE AND SCREWS
- SIZES: 70.1MM 78.7MM WIDE
- REFER TO DRAWINGS FOR REQUIRED LENGTH AND WIDTH



TA - 17 INTERIOR USE ON NEW TILED SURFACES. STAIR NOSING.

- ALUMINUM NOSE SPECIFICALLY DESIGNED FOR INSTALLATION ON TILED STAIRS.
- 3.2MM TILED STAIRS OR 2.54MM TILED STAIRS.
- REFER TO DRAWINGS FOR REQUIRED LENGTH AND WIDTH



TA - 18 INTERIOR USE ON NEW CARPETED FLOORING. STAIR NOSING.

- ANODIZED ALUMINUM NOSE, SPECIFICALLY
 DESIGNED FOR CARPETED STAIRS, INSTALLED
 WITH EITHER NON-SLIP STRIP OR WITH
 PHOTOLUMINESCENCE CONTRAST STRIP
- INSTALLED WITH SCREWS
- SIZES: 66MM 89MM
- REFER TO DRAWINGS FOR REQUIRED LENGTH AND WIDTH



DESIGNED FOR INSTALLATION ON STEP EDGES


REFER TO DRAWINGS FOR REQUIRED LENGTH

TA - 19 EXTERIOR USE ON POURED CONCRETE. STAIR NOSING.

- HEAT TREATED EXTRUDED ALUMINUM ALLOY 6063-T-6, FILLED WITH A MIXTURE OF VIRGIN ALUMINUM OXIDE AND SILICON CARBIDE ABRASIVE GRANULES IN AN EPOXY BINDER.
- FULL LENGTH, INTEGRALLY EXTRUDED 5/8" ANCHOR.
- SIZES: 79.4MM X 25.4MM
- REFER TO DRAWINGS FOR REQUIRED LENGTH AND WIDTH
- TO BE USED ON NON-HERITAGE DESIGNATED STAIRS







TA - 20 INDOOR AND OUTDOOR USE ON NEW POURED CONCRETE STAIR NOSING.

- INSTALL INTO WET CONCRETE. USED ON CONCRETE STAIRS, CONCRETE-FILLED STEEL PAN STAIRS, AND PRE-CAST CONCRETE STAIRS.
- AVAILABLE IN CUT TO LENGTH SIZES. (TOLERANCE +OR- 1/8") STANDARD LENGTHS ARE 8FT AND 10FT.
- INSERTS ATTACHED OR UNATTACHED INSERTS UNATTACHED CAN BE INSTALLED LATER TO ENSURE THE PRODUCT IS CLEAN AND HAS NOT BEEN DAMAGED DURING CONSTRUCTION. INSERTS ARE INSTALLED WITH A PREMIUM POLYURETHANE ADHESIVE.
- A CLEAR PROTECTIVE TAPE WRAPS AROUND THE PRODUCT TO KEEP THE PRODUCT CLEAN DURING INSTALLATION. TO REMOVE, CUT THE TAPE ALONG THE EDGES AND PEEL AWAY.



100 - 175 Galaxy Blvd, Toronto, ON M9W 0C9, Canada tel 416 679 1930 www.arcadis.com



CITY OF TORONTO ACCESSIBILITY UPGRADES

CITY OF TORONTO
ACCESSIBILITY UPGRADES

DRAWING TITLE:

TEXTURAL & COLOUR CONTRAST WARNING STRIP AND NOSING

Project No: 9119- 19- 0162 / Arcadis 30279056

Date: 2025-04-11

Issue: ISSUED FOR TENDER

NO.



SMOOTH 6" WIDE THRESHOLD WITH ANTI-SLIP COATING



TH-2a

EXTERIOR APPLICATIONS - THERMALLY BROKEN METAL THRESHOLD ANY EXISTING FLOORING MATERIAL TO ANY EXISTING FLOORING MATERIAL



TH-3a

METAL THRESHOLD ANY EXISTING FLOORING MATERIAL TO ANY EXISTING FLOORING MATERIAL





TH-4a

ANODIZED ALUMINUM TRANSITION STRIP BETWWEEN NEW AND EXISTING FLOOR



Typical Wall .125





TH-5a

SATIN ANODIZED ALUMINUM TRANSITION STRIP FOR NEW FLOORING ON BOTH SIDE VARIES HEIGHTS (TILE TO ANY FLOOR SURFACE)



ARCADIS

100 - 175 Galaxy Blvd, Toronto, ON M9W 0C9, Canada tel 416 679 1930 www.arcadis.com



CITY OF TORONTO ACCESSIBILITY UPGRADES CITY OF TORONTO ACCESSIBILITY UPGRADES DRAWING TITLE:

DOOR THRESHOLDS & TRANSITIONS

Project No: 9119- 19- 0162 / Arcadis 30279056

Date: 2025-04-11

Issue: ISSUED FOR TENDER

NO.

CITY OF TORONTO ACCESSIBILITY UPGRADES

Arcadis 30279056

SQUIRRELS' NEST CHILD CARE CENTRE 1305 ELLESMERE RD.

SEQ 37

GROUP 03



CITY OF TORONTO

TORONTO

NOT FOR CONSTRUCTION

ISSUED FOR TENDER

ARCADIS

PROJECT NO: Arcadis 30279056

2025-05-06 SHEET NUMBER G03-037-G0001

GENERAL DRAWING INDEX						
SHEET NUMBER	SHEET NAME					
G0001	COVER SHEET					
0002	DRAWING LIST					
60003	OBC DATA MATRIX					

SIGNAGE GENERAL DRAWING INDEX							
SHEET NUMBER	SHEET NAME						
D1901	SIGNAGE & WAYFINDING DETAIL GENERAL SPECIFICATIONS						
D1902	SIGNAGE & WAYFINDING DETAILS B1.1: DIRECTIONAL SIGNAGE						
D1903	SIGNAGE & WAYFINDING DETAILS E2: ROOM ID						
D1904	SIGNAGE & WAYFINDING DETAILS E4: INSERT HOLDER						
D1905	SIGNAGE & WAYFINDING DETAILS H1.1: AMENITY ID						
D1906	SIGNAGE & WAYFINDING DETAILS H2.1: PROJECTING AMENITY ID						
D1907	SIGNAGE & WAYFINDING DETAILS J4: ACCESSIBLE ENTRANCE						
D1908	SIGNAGE & WAYFINDING DETAILS S1: STAIR ID						

SHEET NAME							
NUMBER							
A1201	SITE PLAN						
A1202	ENLARGED SITE PLAN						
A2000	SITE STAGING PLAN						
A2001	BASEMENT STAGING & EXITING PLAN						
A2011	FIRST FLOOR STAGING & EXITING PLAN						
A2101	BASEMENT DEMOLITION PLAN						
A2111	FIRST FLOOR DEMOLITION PLAN						
A2401	BASEMENT PROPOSED PLAN						
A2411	FIRST FLOOR PROPOSED PLAN						
A5011	WASHROOM PLANS/ELEVATIONS						
A5111	STAIRS A & C PLANS AND SECTION						
A5112	STAIR PLANS & SECTIONS						
A5211	ELEVATOR PLANS & ELEVATIONS						
A8000	SIGNAGE & WAYFINDING DETAILS BASEMENT LOCATION PLAI						
A8010	SIGNAGE & WAYFINDING DETAILS LEVEL 1 LOCATION PLAN						
A8100	SIGNAGE & WAYFINDING DETAILS MESSAGE SCHEDULE						
A8101	SIGNAGE & WAYFINDING DETAILS MESSAGE SCHEDULE						
A9001	DOOR AND ROOM FINISH SCHEDULES						

MECHANICAL DRAWING INDEX
SHEET NAME
MECHANICAL DRAWING LIST
PLUMBING - BASEMENT FLOOR
PLUMBING - GROUND FLOOR
DRAINAGE - BASEMENT FLOOR
DRAINAGE - GROUND FLOOR

ELECTRICAL DRAWING INDEX						
SHEET NUMBER	SHEET NAME					
E0000	DRAWING LIST					
E1100	ELECTRICAL DEMOLITION PLAN BASEMENT					
E1101	ELECTRICAL DEMOLITION PLAN 1ST FLOOR					
E2100	POWER & SYSTEMS PLAN BASEMENT					
E2101	POWER & SYSTEMS PLAN 1ST FLOOR					

	STRUCTURAL DRAWING INDEX				
SHEET NUMBER SHEET NAME					
S0001	DRAWING LIST				
S1201	SITE PLAN				
S2000	DEMOLITION PLAN				
S2501	FIRST FLOOR PLAN				
S5200	PLANS, SECTION - STAIRS				

CLIENT CITY OF TORONTO Corporate Real Estate Management Project Management Office Metro Hall Toronto, ON M5V 3C6

COPYRIGHT

This drawing has been prepared solely for the intended use, thus any reproduction or distribution for any purpose other than authorized by IBI Group is forbidden. Written dimensions shall have precedence over scaled dimensions. Contractors shall verify and be responsible for all dimensions and conditions on the job, and IBI Group shall be informed of any variations from the dimensions and conditions shown on the drawing. Shop drawings shall be submitted to IBI Group for general conformance before proceeding with fabrication.

IBI Group Professional Services (Canada) Inc. is a member of the IBI Group of companies

	ISSUE	:S	
	No.	DESCRIPTION	DATE
	Α	50% SUBMISSION	2022-04-27
	В	90% SUBMISSION	2022-07-29
ĺ	С	ISSUED FOR PERMIT	2022-08-24
	D	ISSUED FOR TENDER	2025-04-11

CONSULTANTS

SEAL



100 - 175 Galaxy Blvd, Toronto, ON M9W 0C9, Canada tel 416 679 1930 www.arcadis.com

PROJECT TITLE
CITY OF TORONTO
ACCESSIBILITY UPGRADES

PROJECT ADDRESS

SQUIRRELS' NEST CHILD CARE CENTRE 1305 ELLESMERE RD.

PROJECT NO: Arcadis 30279056 DRAWN BY:

CHECKED BY: L. BANDIERA A. BOYNARIAN PROJECT MGR: N. FRISCIC APPROVED BY:
M. KOTBY

SHEET TITLE DRAWING LIST

G03-037-G0002 ISSUE

Firm Name: IBI GROUP ARCHITECTS (CANADA) INC. CERTIFICATE OF PRACTICE NUMBER 5605 100-175 Galaxy Boulevard Toronto, ON M9W OC9 T 416 679 1930 F 416 675 4620	Location 1305 ELLESMERE R	D. DRONTO ON M1P 2Y2			REQUIRED FIRE FRR OF S MEMBERS	Ontario's 2012 Buildin Data Matrix Part 3 or UPPORTING S		2)	Refere	OBC REFERNCE nces are to Division B unless no Division A or (C) for Division C	oted	REMARKS	
M Ontario's 2012 Building Code Data Matrix Part 3 or 9	OBC REFERNCE References are to Division B unless noted (A) for Division A or (C) for Division C		REMARKS	-	(FRR)	NO CHANGE							
PROJECT DESCRIPTION New Addition	⊠ PART 3	□ PART 9		-	ROOF MEZZANII	NO CHANGE NE							
☐ CHANGE OF USE ☑ Alteration 11.1 to 11.4	1.1.2. [A]	1.1.2. [A] & 9.10.1.3.											
MAJOR OCCUPANCY(S) GROUP A - DIVISION 2 - ASSEMBLY OCCUPANCIES NOT ELSEWHERE CLASSIFIED IN GROUP A SUBSIDIARY OCCUPANCY(S) GROUP D - BUSINESS AND PERSONAL SERVICES OCCUPANCIES	3.1.2.1. (1)	9.10.2.	EXISTING NO CHANGE		SPATIAL SEPARATION - CONSTRU WALL AREA OF EBF (m²) LD (M) L/H OR H/L NORTH NORTH AREA OF (M) AREA OF (M)		PROPOSED % FRR		OMB. COMB. CON NONC. CLAT	9.10.14. ST. NON-COMB. DDING CONST.		EXISTING NO CHANGE	
BUILDING AREA (m²) EXISTING - 650 NEW - 0 TOTAL - 650	1.4.1.2. [A]	1.4.1.2. [A]			SOUTH EAST		- 0 - 0	-					
GROSS AREA (m²) EXISTING - 650 NEW - 0 TOTAL - 650	1.4.1.2. [A]	1.4.1.2. [A]	EXISTING NO CHANGE		WEST	ITS	- 0	-					
NUMBER OF STOREYS ABOVE GRADE - 1 BELOW GRADE - 1	1.4.1.2. [A] & 3.2.1.1.	1.4.1.2. [A] & 9.10.4.		_	FLOMBING FIXTORE REQUIREMEN	113			<u>-</u>		ОВО	CREFERENCE	
NUMBER OF STREETS/FIRE FIGHTER ACCESS - 1 EXISTING NO CHANGE	3.2.2.10. & 3.2.5.	9.10.20.			MALE / FEMALE COUNT @ 9	% / %	EXISTING NO CHAN	GE			PART	3 🗆 PART 9	
BUILDING CLASSIFICATION - EXISTING NO CHANGE	3.2.2.25	9.10.20.		-	EXCEPT AS NOTED OTHERWISE		OCCUPANT LOAD	OBC TABLE NUMB	FIXTURES REQUIRED	FIXTURES PROVIDED			
SPRINKLER SYSTEM PROPOSED ENTIRE BUILDING	3.2.2.25	9.10.8.2	EXISTING NO CHANGE		MAJOR OCCUPANCY		X MALE	3.7.4.9.	X	X 3.7.4	l.9.		
□ SELECTED COMPARTMENTS	3.2.1.5						X FEMALE	3.7.4.9.	Х	X 3.7.4	l.9.		
 □ SELECTED FLOOR AREAS □ BASEMENT □ IN LIEU OF ROOF RATING □ NOT REQUIRED 	3.2.2.17 INDEX	INDEX		21.	EXITS/ ACCESS TO EXIT-				I		EXI	STING NO CHANGE	
STANDPIPE REQUIRED	3.2.9.	N/A	EXISTING NO CHANGE	22	OTHER (DESCRIBE) -								
FIRE ALARM REQUIRED	3.2.4.	9.10.18.	EXISTING NO CHANGE	ITEM		ildion Code Data Materia	rix - Part 11 - Renovation of	Friedin o Prildin o		OBC REREFENCE	_	REMARKS	
. WATER SERVICE/SUPPLY	3.2.5.7.	N/A	EXISTING NO CHANGE		EXISTING BUILDING	DESCRIBE EXIST		Existing building		11.2.1.	=	REWARKS	
HIGH BUILDING □ YES ☒ NO	3.2.6.	N/A			CLASSIFICATION:	USE: CONSTRUCTION				TABLE 11.2.1.1.A.			
. CONSTRUCTION RESTRICTIONS COMBUSTIBLE NON-COMBUSTIBLE BOTH PERMITTED REQUIRED	3.2.2.25	9.10.6.	EXISTING NO CHANGE	_		HAZARD INDEX:		IOD COCUDANOV		TABLE 11.2.1.1.B.			
ACTUAL CONSTRUCTION				11.2	ALTERATION TO EXISTING	BASIC RENOVATI	ABLE (NO CHANGE OF MA	JOR OCCUPANCY) ⊠		TON			
					BUILDING IS:	EXTENSIVE RENO				11.3.3.1.			
MEZZANINE (S) AREA m² N/A	3.2.1.1. (3) - (8)	9.10.4.1.		11.3	REDUCTION IN	EXTENSIVE RENC	JVATION			11.3.3.2.			
DESIGN OF BUILDING 1ST FLOOR: OCCUPANCY LOAD PERSONS 2ND FLOOR: OCCUPANCY LOAD PERSONS	3.1.17.	4.9.13.	EXISTING NO CHANGE		PERFORMANCE LEVEL:		OCCUPANT LOAD: MAJOR OCCUPANCY:	NONONONONONONO	☐ YES ☐ YES ☐ YES ☐ YES ☐ YES ☐ YES	11.4.2. 11.4.2.1. 11.4.2.2. 11.4.2.3.			
MEZZANINE FLOOR: OCCUPANCY LOAD PERSONS				11.4	COMPENSATING CONSTRUCTION:	STRUCTURAL:	**	⊠ NO	☐ YES (EXPLAIN	11.4.3 N) 11.4.3.2			
BARRIER FREE DESIGN ⊠ YES □ NO (EXPLAIN)	3.8.		ONLY PROPOSED AREA OF WORK - COMPLIANT WITH CITY OF TORONTO ACCESSIBILITY DESIGN				OCCUPANT LOAD:	⊠ NO	☐ YES (EXPLAIN				
			GUIDELINE DRAFT 2016 WHEN POSSIBLE			BY CHANGE OF M	MAJOR OCCUPANCY:	⊠ NO	☐ YES (EXPLAIN	N) 11.4.3.4			
7. HAZARDOUS SUBSTANCES □ YES ☒ NO	3.3.1.2 & 3.3.1.19	9.10.1.3.(4)				PLUMBING:		⊠ NO	☐ YES (EXPLAIN	N) 11.4.3.5			
REQUIRED FIRE HORIZONTAL ASSEMBLIES LISTED DESIGN NO. FRR (HOURS) OR DESCRIPTION (SB-2)	3.2.2.25 & 3.2.1.4.	9.10.8. 9.10.9.				SEWAGE SYSTEM	1 :	⊠ NO	☐ YES (EXPLAIN	N) 11.4.3.6			
FLOORS NO CHANGE (FRR) ROOF NO CHANGE				11.5	COMPLIANCE	⊠ NO				11.5.1			

CLIENT

CITY OF TORONTO Corporate Real Estate Management Project Management Office Metro Hall Toronto, ON M5V 3C6

COPYRIGHT

This drawing has been prepared solely for the intended use, thus any reproduction or distribution for any purpose other than authorized by IBI Group is forbidden. Written dimensions shall have precedence over scaled dimensions. Contractors shall verify and be responsible for all dimensions and conditions on the job, and IBI Group shall be informed of any variations from the dimensions and conditions shown on the drawing. Shop drawings shall be submitted to IBI Group for general conformance before proceeding with fabrication.

IBI Group Professional Services (Canada) Inc. is a member of the IBI Group of companies

ISSUE	S	
No.	DESCRIPTION	DATE
Α	50% SUBMISSION	2022-04-27
В	90% SUBMISSION	2022-07-29
С	ISSUED FOR PERMIT	2022-08-24
D	ISSUED FOR TENDER	2025-04-11

CONSULTANTS

SEAL

PRIME CONSULTANT ARCADIS

100 - 175 Galaxy Blvd, Toronto, ON M9W 0C9, Canada tel 416 679 1930 www.arcadis.com

PROJECT TITLE
CITY OF TORONTO
ACCESSIBILITY UPGRADES

PROJECT ADDRESS

SQUIRRELS' NEST CHILD CARE CENTRE
1305 ELLESMERE RD.

PROJECT NO: Arcadis 30279056

CHECKED BY: L. BANDIERA DRAWN BY: A. BOYNARIAN PROJECT MGR: N. FRISCIC APPROVED BY:
M. KOTBY

SHEET TITLE OBC DATA MATRIX

G03-037-G0003 D

2 KEY PLAN

REMOVE EXISTING YELLOW PAINT MARKINGS. PREPARE

SURFACE TO RECEIVE NEW PAINT MARKING LINES TYPICAL.

PAINT ASPHALT WITH NEW LINE MARKINGS TO ACCOMODATE EXISTING PARKING SPACES

5600mm x 2700mm TYPICAL.

REMOVE EXISTING YELLOW PAINT MARKINGS. PREPARE

SURFACE TO RECEIVE NEW

PAINT MARKING LINES TYPICAL.

1 SITE PLAN

∖ A1201 / Scale: 1 : 250

A1201 Scale: NTS



ELLESMERE RD PAINT ASPHALT WITH NEW LINE MARKINGS TO ACCOMODATE EXISTING PARKING SPACES 5600mm x 2700mm TYPICAL. EXISTING EXIT EXISTING 1 STOREY BUILDING **BASEMENT** EXISTING A1202 / EXISTING ENTRANCE _._._.

PROPOSED LOCATION FOR GARBAGE BIN AND PORTABLE WASHROOM FOR CONSTRUCTION. REPAIR ALL SODDED AREAS AFTER CONSTRUCTION COMPLETION AND REMOVAL OF TEMPORARY ITEMS

PAINT ASPHALT WITH NEW LINE MARKINGS TO ACCOMODATE EXISTING PARKING SPACES 5600mm x 2700mm TYPICAL. REFER TO SPECS.

REMOVE EXISTING YELLOW PAINT MARKINGS. PREPARE SURFACE TO RECEIVE NEW PAINT MARKING LINES TYPICAL.

SITE LEGEND



NEW BARRIER FREE PARKING SPACE - REFER TO DETAIL 1/D1701 & 5/D1701



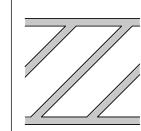
ACCESSIBLE PARKING SIGN ON POST - REFER TO DETAIL 2/D1702



EXISTING MAIN ENTRANCE



EXISTING EXIT TO REMAIN



NEW PAINTED LINE MARKING DETAIL - REFER TO DETAIL 3/D1701



NEW PAINTED LINE MARKING DETAIL - REFER TO DETAIL 4/D1701



DASHED AREA INDICATES AREA OF WORK

SITE PLAN GENERAL NOTES

SITE PLAN DIMENSIONS ARE APPROXIMATE BASED ON GOOGLE MAPS. CONTRACTOR TO VERIFY ALL DIMENSIONS AND EXISTING SITE SERVICES. REPORT ANY DISCREPANCY TO THE CONSULTANT AND OWNERBEFORE COMMENCING

CONTRACTOR TO COORDINATE HOARDING AND FENCING FOR ENTRANCES WITH OWNER. RESTORE AFFECTED WALKWAY, DRIVEWAY, PAVING AND ALL SOFT LANDSCAPING AT EXCAVATED AREAS POST CONSTRUCTION. MATCH

VERIFY ALL UNDERGROUND UTILITIES PRIOR TO DIGGING AND REPORT ANY CONFLICTS TO THE CONSULTANT.



PHOTO 1: EXISTING PAVER, LANDSCAPING AND PARKING PACE.



PHOTO 2: EXISTING PAVER, LANDSCAPING AND



PHOTO 3: LOCATION OF NEW TEXTURAL WARNING STRIP



PHOTO 4: LOCATION OF NEW TEXTURAL WARNING STRIP, AND ACCESSIBLE PARKING SPACE

PROJECT ADDRESS

PROJECT TITLE CITY OF TORONTO

PRIME CONSULTANT

ARCADIS

100 - 175 Galaxy Blvd, Toronto, ON M9W 0C9, Canada tel 416 679 1930 www.arcadis.com

SQUIRRELS' NEST CHILD CARE CENTRE 1305 ELLESMERE RD.

ACCESSIBILITY UPGRADES

CITY OF TORONTO

Corporate Real Estate Management

Project Management Office

Metro Hall Toronto, ON M5V 3C6

This drawing has been prepared solely for the intended use, thus any reproduction or distribution for any purpose other than authorized by IBI Group is forbidden. Written dimensions shall have precedence over scaled dimensions. Contractors shall verify and be responsible for all dimensions and conditions on the job, and IBI Group shall be informed of any variations from the dimensions and conditions shown on the drawing. Shop drawings shall be submitted to IBI Group for general conformance before proceeding with fabrication.

IBI Group Professional Services (Canada) Inc. is a member of the IBI Group of companies

DATE

2022-04-27

2022-07-29

2022-08-24

2025-04-11

DESCRIPTION

A 50% SUBMISSION

B 90% SUBMISSION

C ISSUED FOR PERMIT

D ISSUED FOR TENDER

COPYRIGHT

ISSUES

CONSULTANTS

SEAL

PROJECT NO: Arcadis 30279056 DRAWN BY:

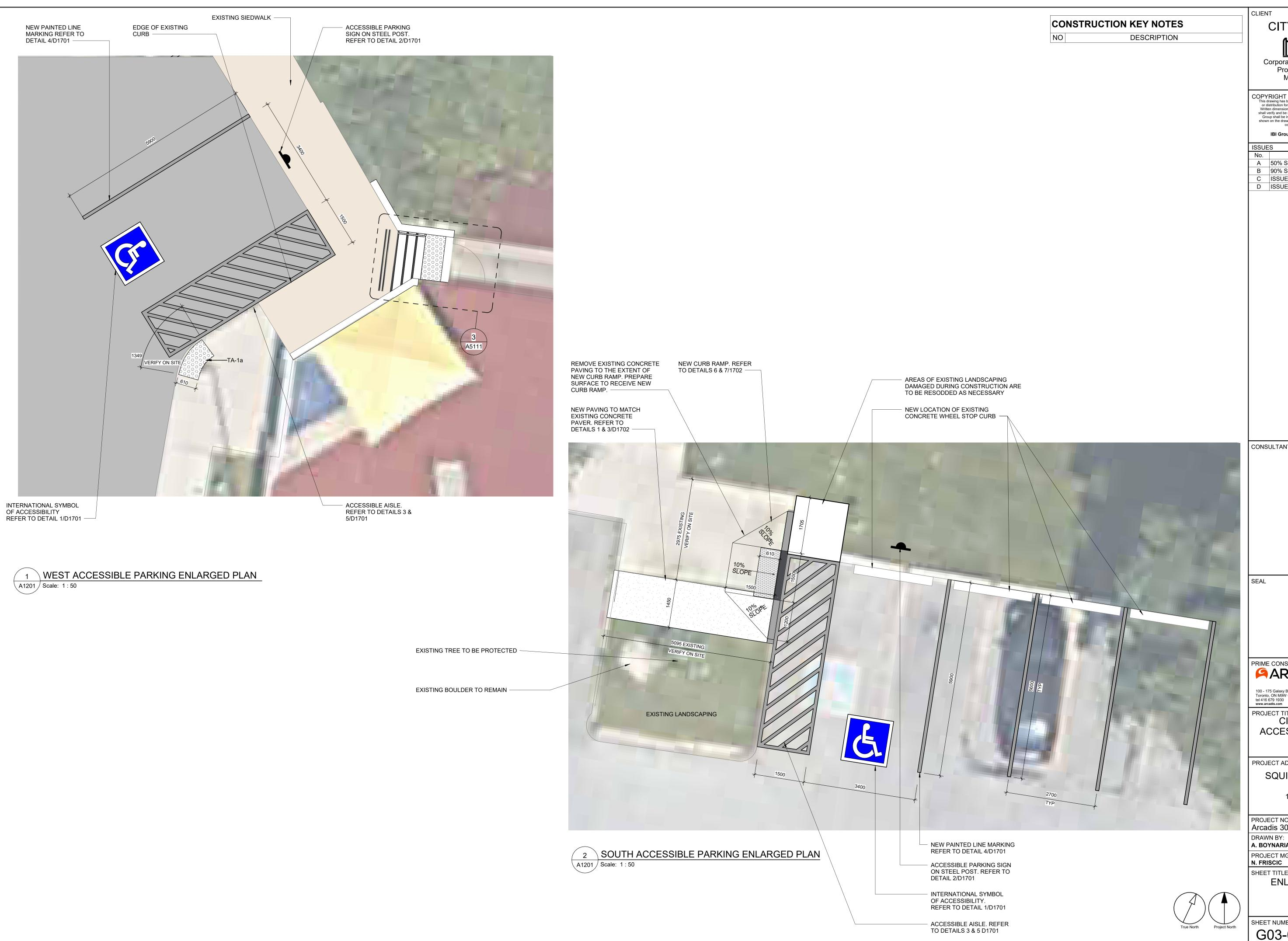
CHECKED BY: A. BOYNARIAN L. BANDIERA PROJECT MGR: APPROVED BY: N. FRISCIC M. KOTBY

SHEET TITLE

SITE PLAN

SHEET NUMBER

G03-037-A1201 D



CLIENT

CITY OF TORONTO

Corporate Real Estate Management Project Management Office Metro Hall Toronto, ON

COPYRIGHT

This drawing has been prepared solely for the intended use, thus any reproduction or distribution for any purpose other than authorized by IBI Group is forbidden. Written dimensions shall have precedence over scaled dimensions. Contractors shall verify and be responsible for all dimensions and conditions on the job, and IBI Group shall be informed of any variations from the dimensions and conditions shown on the drawing. Shop drawings shall be submitted to IBI Group for general conformance before proceeding with fabrication.

M5V 3C6

IBI Group Professional Services (Canada) Inc. is a member of the IBI Group of companies

ISSUES		
No.	DESCRIPTION	DATE
Α	50% SUBMISSION	2022-04-27
В	90% SUBMISSION	2022-07-29
С	ISSUED FOR PERMIT	2022-08-24
D	ISSUED FOR TENDER	2025-04-11

CONSULTANTS

PRIME CONSULTANT

ARCADIS

100 - 175 Galaxy Blvd, Toronto, ON M9W 0C9, Canada tel 416 679 1930 www.arcadis.com

PROJECT TITLE
CITY OF TORONTO ACCESSIBILITY UPGRADES

PROJECT ADDRESS

SQUIRRELS' NEST CHILD CARE CENTRE 1305 ELLESMERE RD.

PROJECT NO: Arcadis 30279056 DRAWN BY:

CHECKED BY: A. BOYNARIAN L. BANDIERA APPROVED BY: M. KOTBY PROJECT MGR:

ENLARGED SITE PLAN

SHEET NUMBER G03-037-A1202 D

A2000 | Scale: 1:200

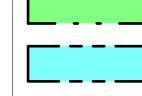
1 SITE STAGING PLAN

CONSTRUCTION STAGING LEGEND

STAGE 1

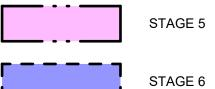


STAGE 2



STAGE 4

STAGE 3



TRAVEL PATH

STAGING GENERAL NOTES

- EXISTING FACILITY WILL REMAIN OPERATIONAL DURING CONSTRUCTION. CONSTRUCTION WORK CANNOT IMPACT FACILITY OPERATION WITHOUT FIRST NOTIFYING AND CONSULTING WITH THE OWNER.
- ALL STAGES ARE TO BE COMPLETED IN SEQUENTIAL ORDER IF AN EXIT WILL BE BLOCKED DUE TO CONSTRUCTION, THE GC IS TO PROVIDE A TEMPORARY EXIT LOCATION THAT IS APPROVED BY THE ARCHITECT AND THE FIRE DEPARTMENT. SHOULD THE WORK BE ABLE TO BE COMPLETED OVER THE COURSE OF A WEEKEND OR AFTER HOURS, THE GC IS TO OBTAIN APPROVAL FROM THE ARCHITECT PRIOR TO PROCEEDING WITH THE WORK.
- IF EXISTING FIRE ALARM SYSTEM NEEDS TO BE TEMPORARILY INTERRUPTED TO COMPLETE THE WORK, A FULL TIME FIRE WATCH SHALL BE PROVIDED.
- CONTRACTOR SHALL ALLOW FOR THE FOLLOWING: A) TEMPORARY SIGNAGE B) TEMPORARY ACCESS WITH ACCESSIBLE RAMPS AS REQUIRED BY ONTARIO REGULATION 191/11 80.13.
- ALL STAGING INCLUDES BOTH DEMOLITION AND NEW SCOPE PROVIDE AND MODIFY CONSTRUCTION BARRIER/SIGNAGE
- ETC. TO SUIT SITE CONDITION AND CONSTRUCTION
- WORK LISTED IN STAGES IS FOR REFERENCE ONLY. COMPLETE EACH STAGE PER CONTRACT DOCUMENTS BEFORE STARTING THE NEXT STAGE. CONSTRUCTION WORK SHALL NOT AFFECT NORMAL OPERATION OR EXITING OF THE FACILITY.
- KEEP EXITS CLEAR FROM OBSTRUCTIONS DURING CONSTRUCTION.
- FOR ALL OTHER REQUIREMENTS REFER TO SPECIFICATIONS.

CITY OF TORONTO

This drawing has been prepared solely for the intended use, thus any reproduction or distribution for any purpose other than authorized by IBI Group is forbidden. Written dimensions shall have precedence over scaled dimensions. Contractors shall verify and be responsible for all dimensions and conditions on the job, and IBI Group shall be informed of any variations from the dimensions and conditions shown on the drawing. Shop drawings shall be submitted to IBI Group for general conformance before proceeding with fabrication.

IBI Group Professional Services (Canada) Inc. is a member of the IBI Group of companies

Corporate Real Estate Management

Project Management Office Metro Hall Toronto, ON

M5V 3C6

ISSUE	S	
No.	DESCRIPTION	DATE
Α	50% SUBMISSION	2022-04-27
В	90% SUBMISSION	2022-07-29
С	ISSUED FOR PERMIT	2022-08-24
D	ISSUED FOR TENDER	2025-04-11

CONSULTANTS

PRIME CONSULTANT

ARCADIS

100 - 175 Galaxy Blvd, Toronto, ON M9W 0C9, Canada tel 416 679 1930 www.arcadis.com

PROJECT TITLE
CITY OF TORONTO ACCESSIBILITY UPGRADES

PROJECT ADDRESS

SQUIRRELS' NEST CHILD CARE CENTRE 1305 ELLESMERE RD.

PROJECT NO: Arcadis 30279056 DRAWN BY:

CHECKED BY: A. BOYNARIAN L. BANDIERA PROJECT MGR: N. FRISCIC

SHEET NUMBER G03-037-A2000 D

APPROVED BY: M. KOTBY SITE STAGING PLAN

CONSTRUCTION STAGING LEGEND

STAGE 1



STAGE 2

STAGE 3



STAGE 4



STAGE 5

STAGE 6



STAGING GENERAL NOTES

EXISTING FACILITY WILL REMAIN OPERATIONAL DURING CONSTRUCTION. CONSTRUCTION WORK CANNOT IMPACT FACILITY OPERATION WITHOUT FIRST NOTIFYING AND CONSULTING WITH THE OWNER.

ALL STAGES ARE TO BE COMPLETED IN SEQUENTIAL ORDER IF AN EXIT WILL BE BLOCKED DUE TO CONSTRUCTION, THE GC IS TO PROVIDE A TEMPORARY EXIT LOCATION THAT IS APPROVED BY THE ARCHITECT AND THE FIRE DEPARTMENT. SHOULD THE WORK BE ABLE TO BE COMPLETED OVER THE COURSE OF A WEEKEND OR AFTER HOURS, THE GC IS TO OBTAIN APPROVAL FROM THE ARCHITECT PRIOR TO PROCEEDING WITH THE WORK.

IF EXISTING FIRE ALARM SYSTEM NEEDS TO BE TEMPORARILY INTERRUPTED TO COMPLETE THE WORK, A

CONTRACTOR SHALL ALLOW FOR THE FOLLOWING: A) TEMPORARY SIGNAGE B) TEMPORARY ACCESS WITH ACCESSIBLE RAMPS AS

ALL STAGING INCLUDES BOTH DEMOLITION AND NEW SCOPE

WORK LISTED IN STAGES IS FOR REFERENCE ONLY. COMPLETE EACH STAGE PER CONTRACT DOCUMENTS BEFORE STARTING THE NEXT STAGE. CONSTRUCTION WORK SHALL NOT AFFECT NORMAL OPERATION OR EXITING OF

FOR ALL OTHER REQUIREMENTS - REFER TO

CLIENT CITY OF TORONTO

Corporate Real Estate Management Project Management Office Metro Hall Toronto, ON M5V 3C6

This drawing has been prepared solely for the intended use, thus any reproduction or distribution for any purpose other than authorized by IBI Group is forbidden. Written dimensions shall have precedence over scaled dimensions. Contractors shall verify and be responsible for all dimensions and conditions on the job, and IBI Group shall be informed of any variations from the dimensions and conditions shown on the drawing. Shop drawings shall be submitted to IBI Group for general conformance before proceeding with fabrication.

IBI Group Professional Services (Canada) Inc. is a member of the IBI Group of companies

ISSUES				
No.	DESCRIPTION	DATE		
Α	50% SUBMISSION	2022-04-27		
В	90% SUBMISSION	2022-07-29		
С	ISSUED FOR PERMIT	2022-08-24		
D	ISSUED FOR TENDER	2025-04-11		

FULL TIME FIRE WATCH SHALL BE PROVIDED.

REQUIRED BY ONTARIO REGULATION 191/11 80.13.

PROVIDE AND MODIFY CONSTRUCTION BARRIER/SIGNAGE ETC. TO SUIT SITE CONDITION AND CONSTRUCTION

THE FACILITY.

KEEP EXITS CLEAR FROM OBSTRUCTIONS DURING CONSTRUCTION.

SPECIFICATIONS.

SEAL

CONSULTANTS

PRIME CONSULTANT
ARCADIS

100 - 175 Galaxy Blvd, Toronto, ON M9W 0C9, Canada tel 416 679 1930 www.arcadis.com

PROJECT TITLE
CITY OF TORONTO ACCESSIBILITY UPGRADES

PROJECT ADDRESS

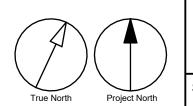
SQUIRRELS' NEST CHILD CARE CENTRE 1305 ELLESMERE RD.

PROJECT NO: Arcadis 30279056 DRAWN BY:

CHECKED BY: L. BANDIERA A. BOYNARIAN PROJECT MGR: APPROVED BY: N. FRISCIC M. KOTBY

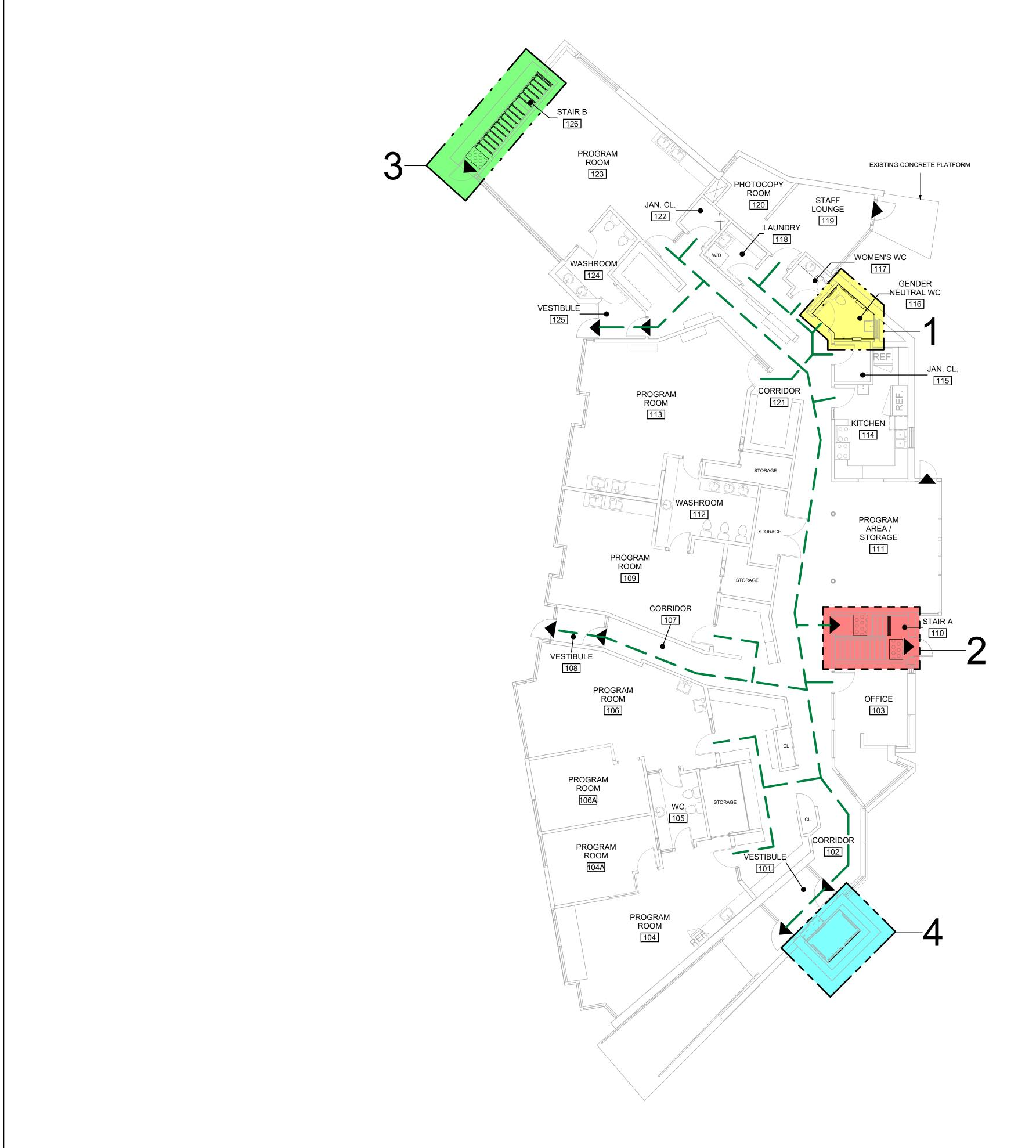
> BASEMENT STAGING & **EXITING PLAN**

SHEET NUMBER G03-037-A2001



10 m

ISSUE



CONSTRUCTION STAGING LEGEND

STAGE 1 STAGE 2

STAGE 3 STAGE 4

STAGE 5

STAGE 6

STAGING GENERAL NOTES

TRAVEL PATH

- EXISTING FACILITY WILL REMAIN OPERATIONAL DURING CONSTRUCTION. CONSTRUCTION WORK CANNOT IMPACT FACILITY OPERATION WITHOUT FIRST NOTIFYING AND CONSULTING WITH THE OWNER.
- ALL STAGES ARE TO BE COMPLETED IN SEQUENTIAL ORDER IF AN EXIT WILL BE BLOCKED DUE TO CONSTRUCTION, THE GC IS TO PROVIDE A TEMPORARY EXIT LOCATION THAT IS APPROVED BY THE ARCHITECT AND THE FIRE DEPARTMENT. SHOULD THE WORK BE ABLE TO BE COMPLETED OVER THE COURSE OF A WEEKEND OR AFTER HOURS, THE GC IS TO OBTAIN APPROVAL FROM THE ARCHITECT PRIOR TO PROCEEDING WITH THE WORK.
- IF EXISTING FIRE ALARM SYSTEM NEEDS TO BE TEMPORARILY INTERRUPTED TO COMPLETE THE WORK, A FULL TIME FIRE WATCH SHALL BE PROVIDED.
- CONTRACTOR SHALL ALLOW FOR THE FOLLOWING: A) TEMPORARY SIGNAGE B) TEMPORARY ACCESS WITH ACCESSIBLE RAMPS AS REQUIRED BY ONTARIO REGULATION 191/11 80.13.
- ALL STAGING INCLUDES BOTH DEMOLITION AND NEW SCOPE PROVIDE AND MODIFY CONSTRUCTION BARRIER/SIGNAGE ETC. TO SUIT SITE CONDITION AND CONSTRUCTION
- WORK LISTED IN STAGES IS FOR REFERENCE ONLY. COMPLETE EACH STAGE PER CONTRACT DOCUMENTS BEFORE STARTING THE NEXT STAGE. CONSTRUCTION WORK SHALL NOT AFFECT NORMAL OPERATION OR EXITING OF THE FACILITY.
- KEEP EXITS CLEAR FROM OBSTRUCTIONS DURING CONSTRUCTION.
- FOR ALL OTHER REQUIREMENTS REFER TO SPECIFICATIONS.

CLIENT

CITY OF TORONTO

Corporate Real Estate Management Project Management Office Metro Hall Toronto, ON M5V 3C6

This drawing has been prepared solely for the intended use, thus any reproduction or distribution for any purpose other than authorized by IBI Group is forbidden. Written dimensions shall have precedence over scaled dimensions. Contractors shall verify and be responsible for all dimensions and conditions on the job, and IBI Group shall be informed of any variations from the dimensions and conditions shown on the drawing. Shop drawings shall be submitted to IBI Group for general conformance before proceeding with fabrication.

IBI Group Professional Services (Canada) Inc. is a member of the IBI Group of companies

	· · ·		
ISSUES			
No.	DESCRIPTION	DATE	
Α	50% SUBMISSION	2022-04-27	
В	90% SUBMISSION	2022-07-29	
С	ISSUED FOR PERMIT	2022-08-24	
D	ISSUED FOR TENDER	2025-04-11	

CONSULTANTS

SEAL

PRIME CONSULTANT

ARCADIS

100 - 175 Galaxy Blvd, Toronto, ON M9W 0C9, Canada tel 416 679 1930 www.arcadis.com

PROJECT TITLE
CITY OF TORONTO ACCESSIBILITY UPGRADES

PROJECT ADDRESS

SQUIRRELS' NEST CHILD CARE CENTRE 1305 ELLESMERE RD.

PROJECT NO: Arcadis 30279056

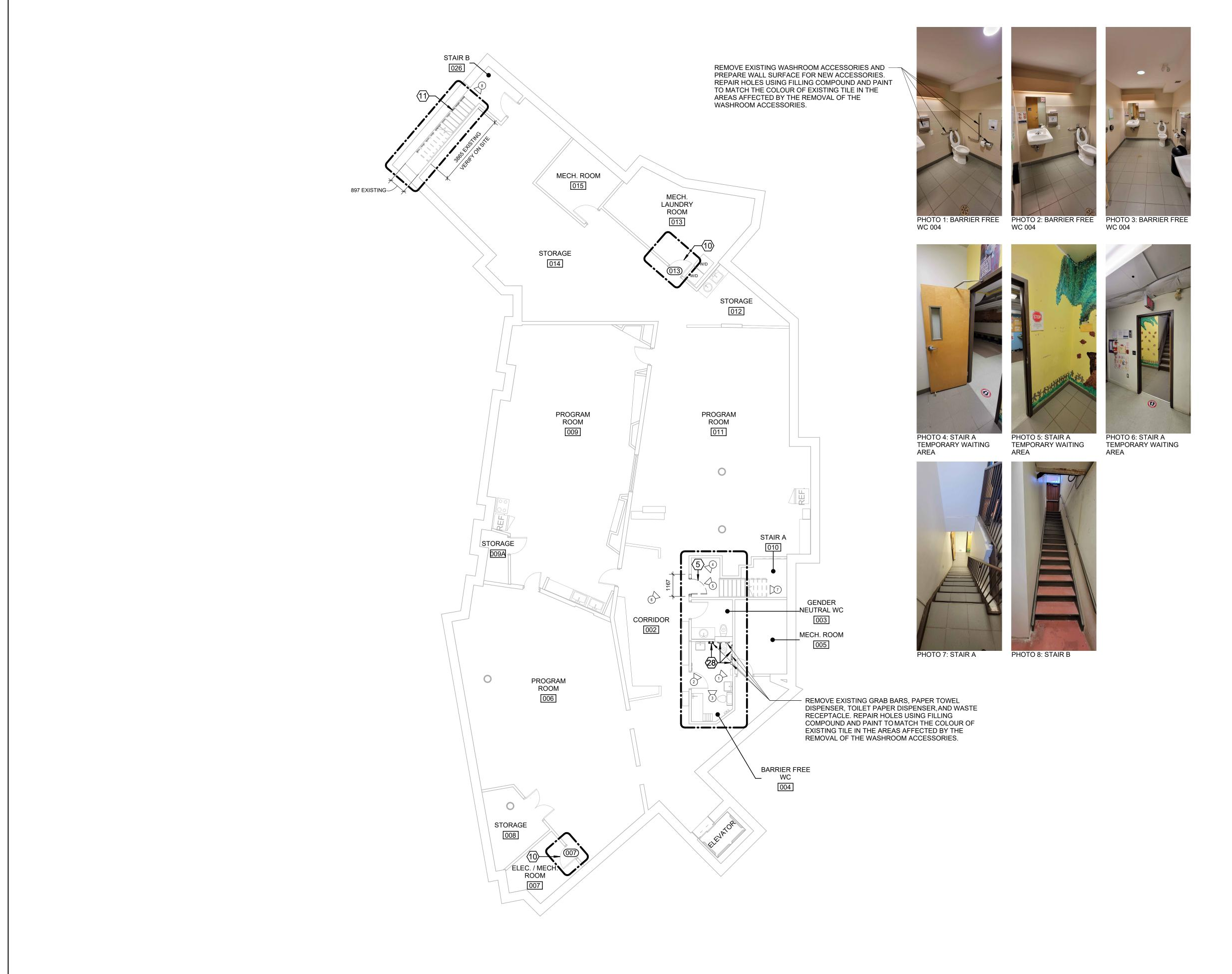
DRAWN BY: CHECKED BY: L. BANDIERA A. BOYNARIAN PROJECT MGR: APPROVED BY: N. FRISCIC M. KOTBY

SHEET TITLE FIRST FLOOR STAGING & **EXITING PLAN**

ISSUE

SHEET NUMBER G03-037-A2011

10 m



DEMOLITION KEY LEGEND

---- EXISTING TO BE DEMOLISHED

_ _ _ _ _ EXISTING INTERIOR PARTITION ---- TO BE DEMOLISHED

EXISTING EXTERIOR WALL TO REMAIN

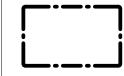
EXISTING PARTITION TO REMAIN



EXISTING DOOR, FRAME, AND ASSOCIATED HARDWARE TO BE REMOVED



EXISTING DOOR TO REMAIN



DASHED AREA INDICATES AREA OF WORK

DEMOLITION GENERAL NOTES

STAIR A: MAKE GOOD SURFACE TO RECEIVE NEW TACTILE ATTENTION INDICATORS IN LOCATIONS SHOWN. REFER TO

STAIR B: MAKE GOOD SURFACE TO RECEIVE NEW TACTILE ATTENTION INDICATORS IN LOCATIONS SHOWN. REFER TO

DEMOLITION KEY NOTES

NO	DESCRIP1

REMOVE EXISTING DOOR AND FRAME. CUT PARTITION TO ACCOMMODATE NEW DOOR AND FRAME. REPAIR ADJACENT AFFECTED WALL SURFACES. REFER TO DETAIL D1002 AND

SCHEDULE A9001 AND HARDWARE SCHEDULE WITHIN

REMOVE EXISTING GUARDRAIL, HANDRAIL AND/OR HANDRAIL POST BASE. REPAIR AND MAKE GOOD ALL SURFACES.

REMOVE EXISTING WASHROOM ACCESSORIES AND PREPARE WALL SURFACE FOR NEW ACCESSORIES. PATCH, REPAIR AND MAKE GOOD EXISTING WALL AND WALL FINISHES.

CITY OF TORONTO Corporate Real Estate Management

M5V 3C6

COPYRIGHT This drawing has been prepared solely for the intended use, thus any reproduction or distribution for any purpose other than authorized by IBI Group is forbidden. Written dimensions shall have precedence over scaled dimensions. Contractors shall verify and be responsible for all dimensions and conditions on the job, and IBI Group shall be informed of any variations from the dimensions and conditions shown on the drawing. Shop drawings shall be submitted to IBI Group for general conformance before proceeding with fabrication.

Project Management Office

Metro Hall Toronto, ON

IBI Group Professional Services (Canada) Inc. is a member of the IBI Group of companies

ISSUES			
No.	DESCRIPTION	DATE	
Α	50% SUBMISSION	2022-04-27	
В	90% SUBMISSION	2022-07-29	
С	ISSUED FOR PERMIT	2022-08-24	
D	ISSUED FOR TENDER	2025-04-11	

DESCRIPTI

10 REMOVE EXISTING DOOR HARDWARE AS INDICATED IN DOOR SPECIFICATIONS.

KEYPLAN

CONSULTANTS

SEAL

PRIME CONSULTANT

ARCADIS

100 - 175 Galaxy Blvd, Toronto, ON M9W 0C9, Canada tel 416 679 1930 www.arcadis.com

PROJECT TITLE
CITY OF TORONTO ACCESSIBILITY UPGRADES

PROJECT ADDRESS

SQUIRRELS' NEST CHILD CARE CENTRE 1305 ELLESMERE RD.

PROJECT NO: Arcadis 30279056

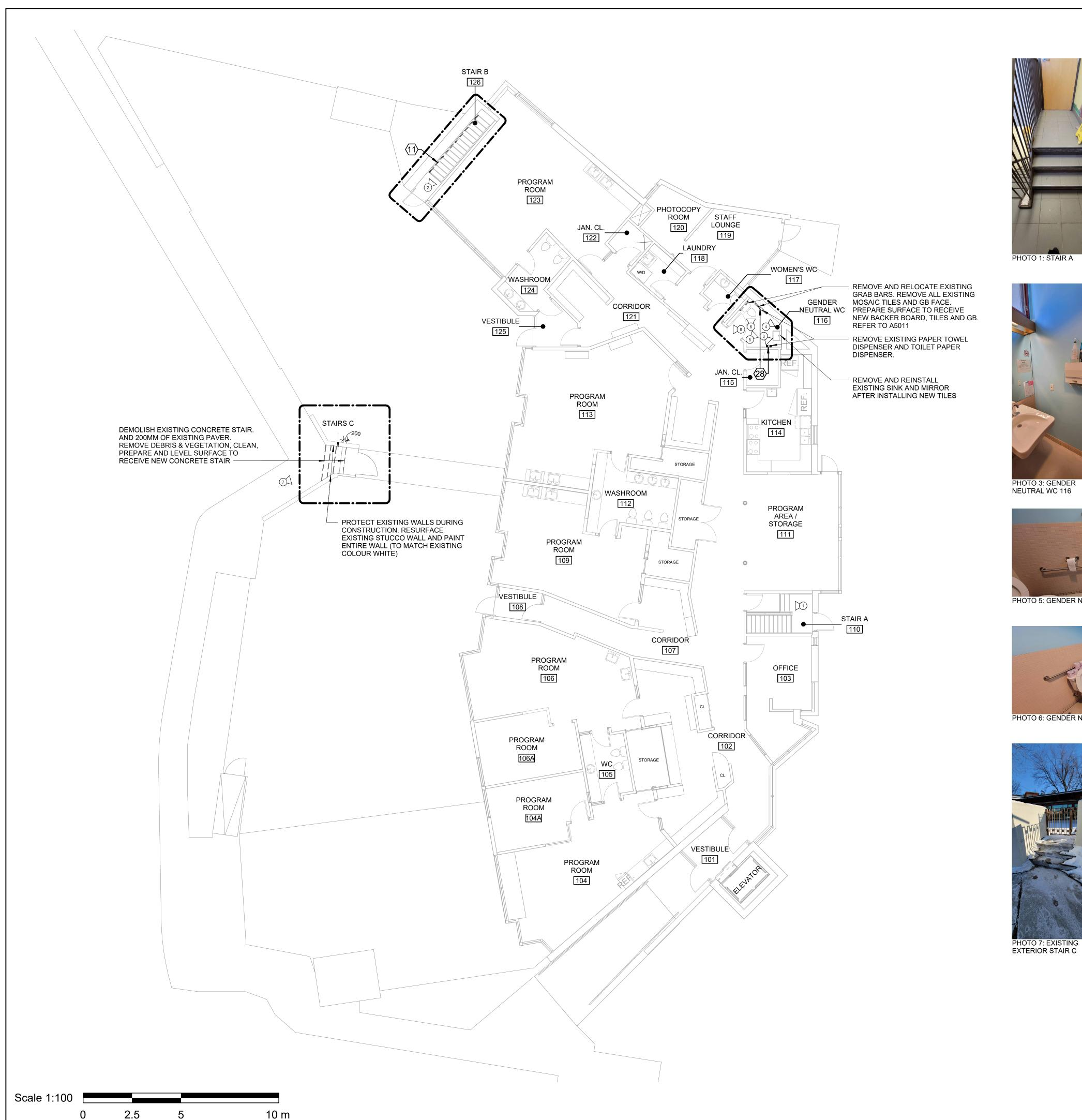
DRAWN BY: CHECKED BY: L. BANDIERA A. BOYNARIAN PROJECT MGR: APPROVED BY: N. FRISCIC M. KOTBY

BASEMENT DEMOLITION PLAN

SHEET NUMBER

ISSUE G03-037-A2101

10 m







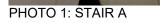




PHOTO 2: STAIR B



PHOTO 3: GENDER **NEUTRAL WC 116**



NEUTRAL WC 116







PHOTO 8: GENDER NEUTRAL WC 116

DEMOLITION KEY LEGEND

---- TO BE DEMOLISHED

---- EXISTING TO BE DEMOLISHED _ _ _ _ _ EXISTING INTERIOR PARTITION

EXISTING EXTERIOR WALL TO REMAIN

EXISTING PARTITION TO REMAIN



EXISTING DOOR, FRAME, AND ASSOCIATED HARDWARE TO BE REMOVED

EXISTING DOOR TO REMAIN



DASHED AREA INDICATES AREA OF WORK

DEMOLITION GENERAL NOTES

STAIR A: MAKE GOOD SURFACE TO RECEIVE NEW TACTILE ATTENTION INDICATORS IN LOCATIONS SHOWN. REFER TO

STAIR B: MAKE GOOD SURFACE TO RECEIVE NEW TACTILE ATTENTION INDICATORS IN LOCATIONS SHOWN. REFER TO

DEMOLITION KEY NOTES

10	DESCRIPTI

REMOVE EXISTING GUARDRAIL, HANDRAIL AND/OR HANDRAIL POST BASE. REPAIR AND MAKE GOOD ALL SURFACES.

28 REMOVE EXISTING WASHROOM ACCESSORIES AND PREPARE WALL SURFACE FOR NEW ACCESSORIES. PATCH, REPAIR AND MAKE GOOD EXISTING WALL AND WALL FINISHES.

CLIENT

CITY OF TORONTO

Corporate Real Estate Management Project Management Office Metro Hall Toronto, ON M5V 3C6

COPYRIGHT

This drawing has been prepared solely for the intended use, thus any reproduction or distribution for any purpose other than authorized by IBI Group is forbidden. Written dimensions shall have precedence over scaled dimensions. Contractors shall verify and be responsible for all dimensions and conditions on the job, and IBI Group shall be informed of any variations from the dimensions and conditions shown on the drawing. Shop drawings shall be submitted to IBI Group for general conformance before proceeding with fabrication.

IBI Group Professional Services (Canada) Inc. is a member of the IBI Group of companies

ISSUES			
No.	DESCRIPTION	DATE	
Α	50% SUBMISSION	2022-04-27	
В	90% SUBMISSION	2022-07-29	
С	ISSUED FOR PERMIT	2022-08-24	
D	ISSUED FOR TENDER	2025-04-11	

CONSULTANTS

SEAL

PRIME CONSULTANT

ARCADIS

100 - 175 Galaxy Blvd, Toronto, ON M9W 0C9, Canada tel 416 679 1930 www.arcadis.com

PROJECT TITLE CITY OF TORONTO ACCESSIBILITY UPGRADES

PROJECT ADDRESS

SQUIRRELS' NEST CHILD CARE CENTRE 1305 ELLESMERE RD.

PROJECT NO: Arcadis 30279056

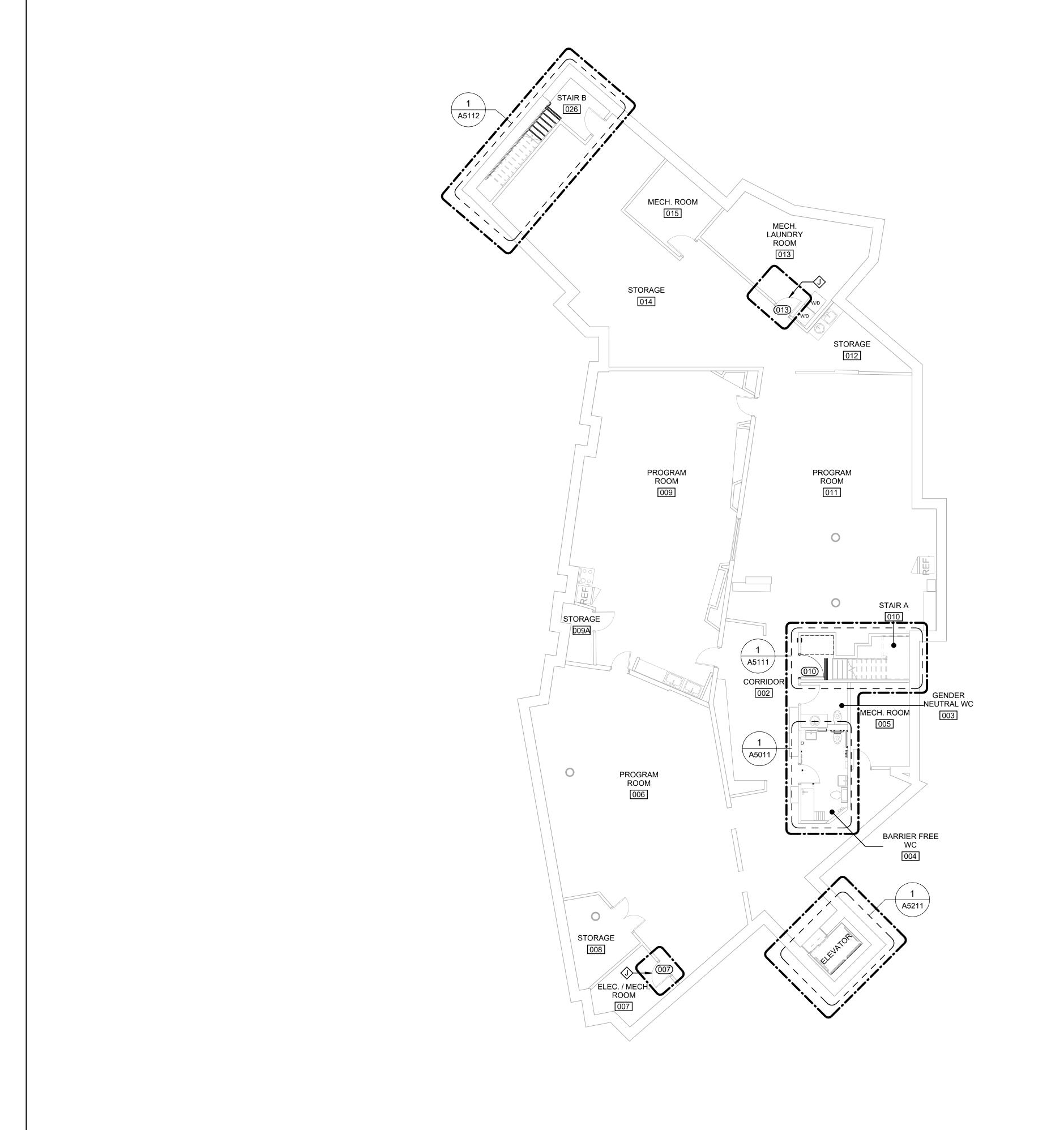
DRAWN BY: CHECKED BY: L. BANDIERA A. BOYNARIAN PROJECT MGR: APPROVED BY: M. KOTBY

N. FRISCIC SHEET TITLE

FIRST FLOOR **DEMOLITION PLAN**

SHEET NUMBER

ISSUE G03-037-A2111 D



CONSTRUCTION KEY LEGEND

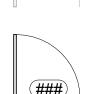
EXISTING EXTERIOR WALL TO REMAIN

EXISTING PARTITION TO REMAIN

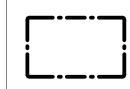
NEW EXTERIOR WALL REFER TO WALL SCHEDULE

NEW PARTITION REFER TO PARTITION SCHEDULE

EXISTING DOOR TO REMAIN



NEW DOOR AND/ OR **NEW HARDWARE**



DASHED AREA INDICATES AREA OF WORK

CONSTRUCTION GENERAL NOTES

REPAINT ENTIRE WALL AFTER WALL-MOUNTED HANDRAIL REPLACEMENT – UNLESS OTHERWISE NOTED. COLOUR AND FINISH TO MATCH EXISTING.

CONSTRUCTION KEY NOTES

EXISTING DOOR TO REMAIN. DOOR HARDWARE TO BE CHANGED AS PER DOOR SCHEDULE ON A9001 AND DOOR HARDWARE SCHEDULE IN THE SPECIFICATIONS.

DESCRIPTION

CLIENT

CITY OF TORONTO

Corporate Real Estate Management Project Management Office Metro Hall Toronto, ON M5V 3C6

COPYRIGHT

This drawing has been prepared solely for the intended use, thus any reproduction or distribution for any purpose other than authorized by IBI Group is forbidden. Written dimensions shall have precedence over scaled dimensions. Contractors shall verify and be responsible for all dimensions and conditions on the job, and IBI Group shall be informed of any variations from the dimensions and conditions shown on the drawing. Shop drawings shall be submitted to IBI Group for general conformance before proceeding with fabrication.

IBI Group Professional Services (Canada) Inc. is a member of the IBI Group of companies

ISSUES			
No.	DESCRIPTION	DATE	
Α	50% SUBMISSION	2022-04-27	
В	90% SUBMISSION	2022-07-29	
С	ISSUED FOR PERMIT	2022-08-24	
D	ISSUED FOR TENDER	2025-04-11	

CONSULTANTS

SEAL

PRIME CONSULTANT

ARCADIS

100 - 175 Galaxy Blvd, Toronto, ON M9W 0C9, Canada tel 416 679 1930 www.arcadis.com

PROJECT TITLE
CITY OF TORONTO ACCESSIBILITY UPGRADES

PROJECT ADDRESS

SQUIRRELS' NEST CHILD CARE CENTRE 1305 ELLESMERE RD.

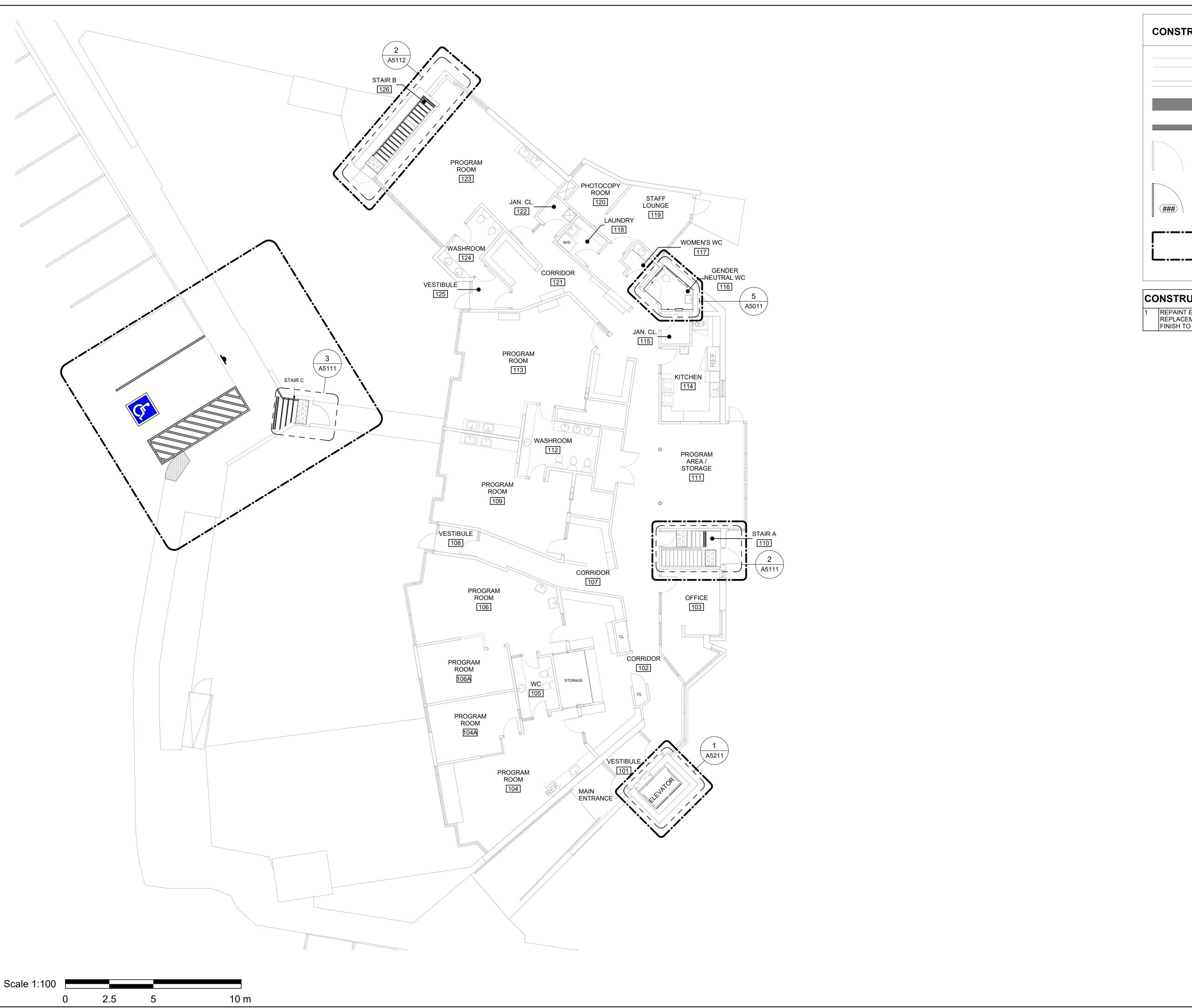
PROJECT NO: Arcadis 30279056

DRAWN BY: CHECKED BY: A. BOYNARIAN L. BANDIERA APPROVED BY: M. KOTBY PROJECT MGR: N. FRISCIC

> BASEMENT PROPOSED PLAN

SHEET NUMBER

ISSUE G03-037-A2401



CONSTRUCTION KEY LEGEND

EXISTING EXTERIOR WALL TO REMAIN

EXISTING PARTITION TO REMAIN

NEW EXTERIOR WALL REFER TO WALL SCHEDULE

NEW PARTITION REFER TO PARTITION SCHEDULE

EXISTING DOOR TO REMAIN

NEW DOOR AND/ OR **NEW HARDWARE**

> DASHED AREA INDICATES AREA OF WORK

CONSTRUCTION GENERAL NOTES

REPAINT ENTIRE WALL AFTER WALL-MOUNTED HANDRAIL REPLACEMENT – UNLESS OTHERWISE NOTED. COLOUR AND FINISH TO MATCH EXISTING.

CLIENT

CITY OF TORONTO Corporate Real Estate Management

COPYRIGHT

This drawing has been prepared solely for the intended use, thus any reproduction or distribution for any purpose other than authorized by IBI Group is forbidden. Written dimensions shall have precedence over scaled dimensions. Contractors shall verify and be responsible for all dimensions and conditions on the job, and IBI Group shall be informed of any variations from the dimensions and conditions shown on the drawing. Shop drawings shall be submitted to IBI Group for general conformance before proceeding with fabrication.

Project Management Office Metro Hall Toronto, ON

M5V 3C6

IBI Group Professional Services (Canada) Inc. is a member of the IBI Group of companies

ISSUES				
No.	DESCRIPTION	DATE		
Α	50% SUBMISSION	2022-04-27		
В	90% SUBMISSION	2022-07-29		
С	ISSUED FOR PERMIT	2022-08-24		
D	ISSUED FOR TENDER	2025-04-11		

CONSULTANTS

SEAL

PRIME CONSULTANT
ARCADIS

100 - 175 Galaxy Blvd, Toronto, ON M9W 0C9, Canada tel 416 679 1930 www.arcadis.com

PROJECT TITLE
CITY OF TORONTO ACCESSIBILITY UPGRADES

PROJECT ADDRESS

SQUIRRELS' NEST CHILD CARE CENTRE 1305 ELLESMERE RD.

PROJECT NO: Arcadis 30279056

DRAWN BY: CHECKED BY: A. BOYNARIAN L. BANDIERA APPROVED BY: M. KOTBY PROJECT MGR: N. FRISCIC

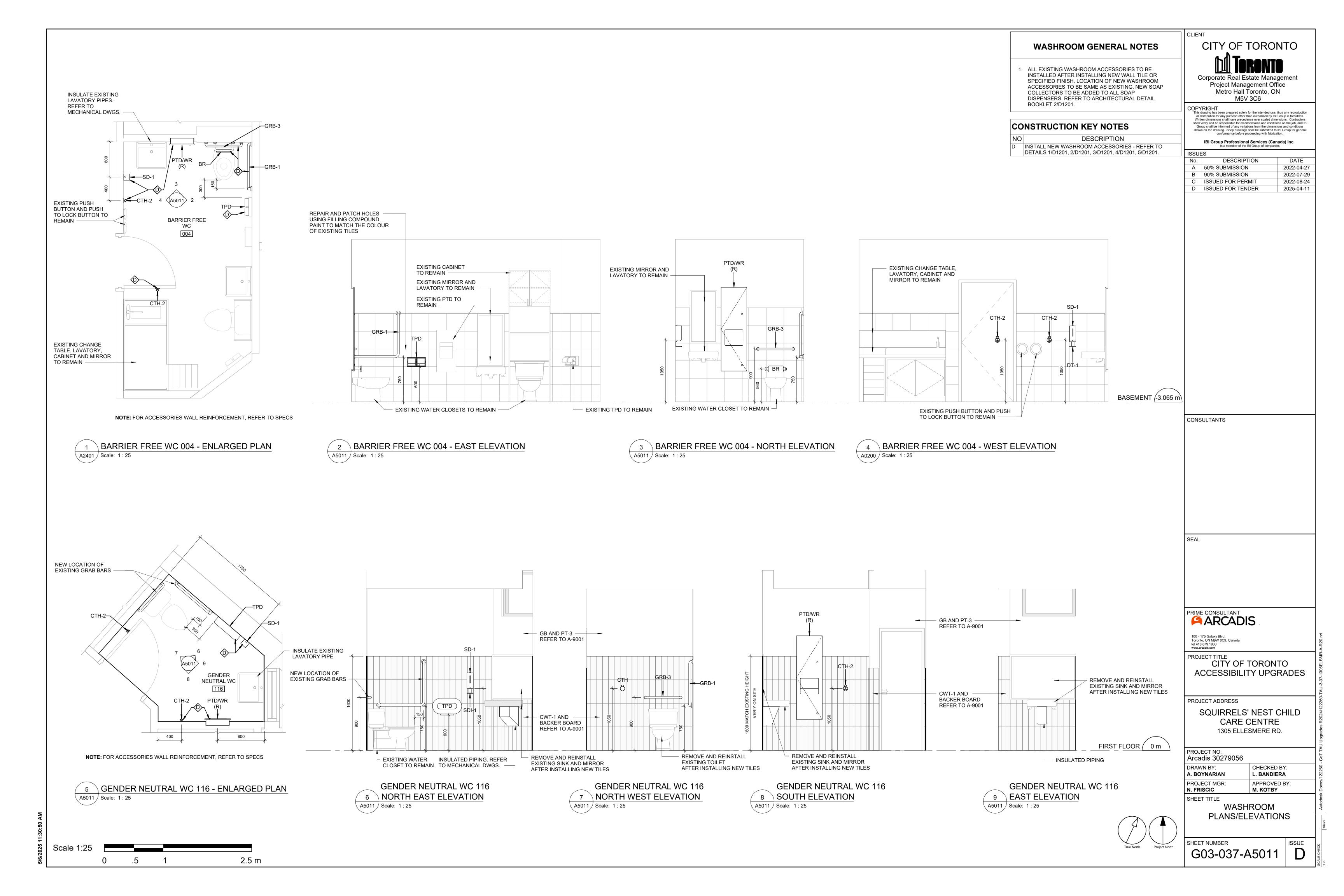
SHEET TITLE

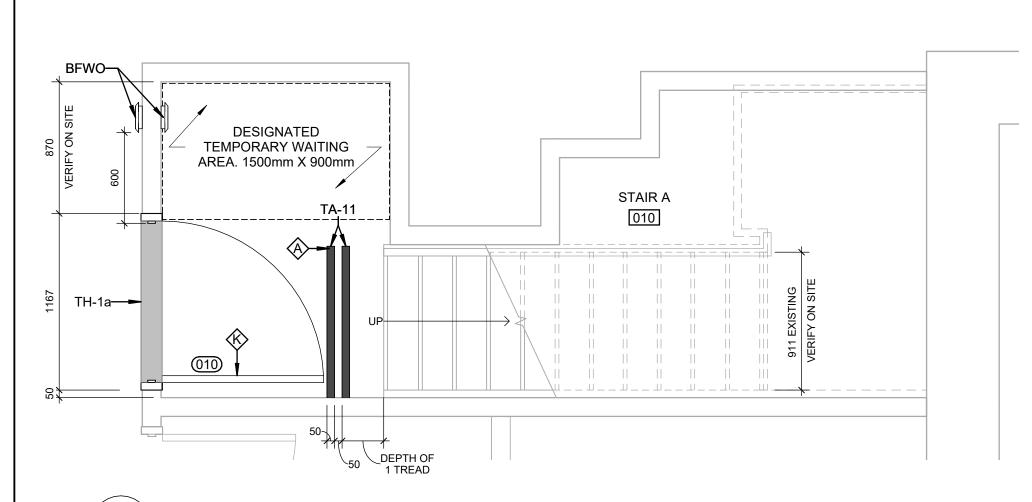
FIRST FLOOR PROPOSED PLAN

SHEET NUMBER

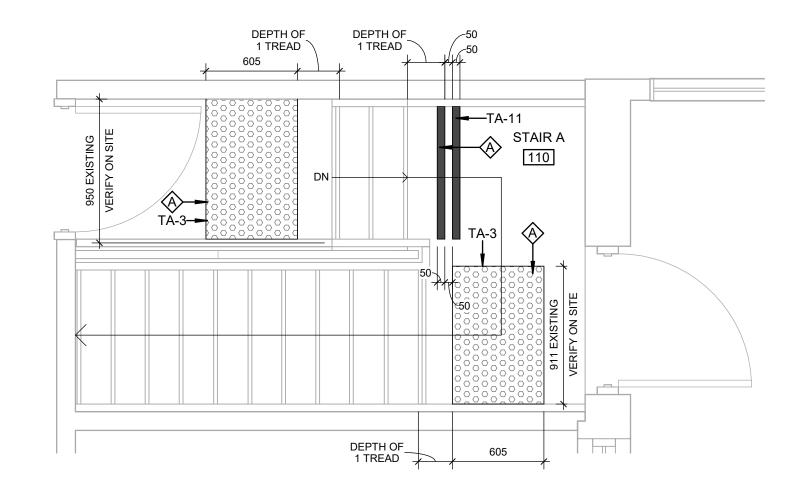
G03-037-A2411 D

ISSUE

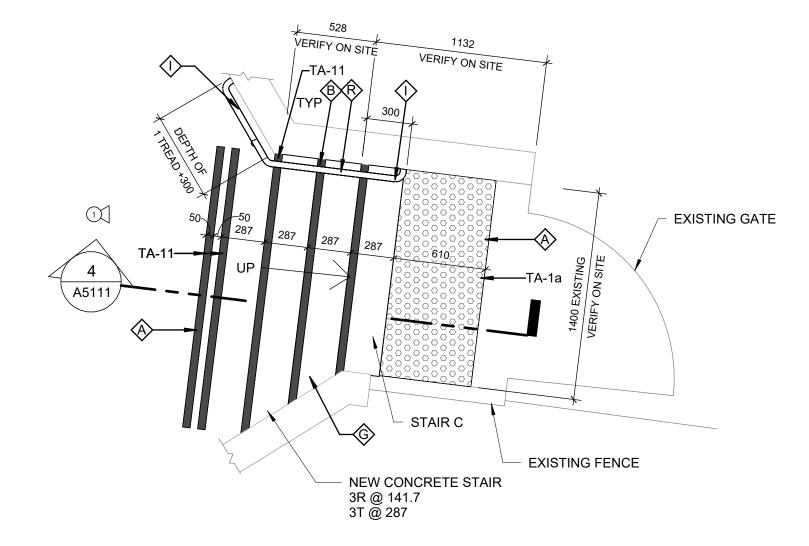




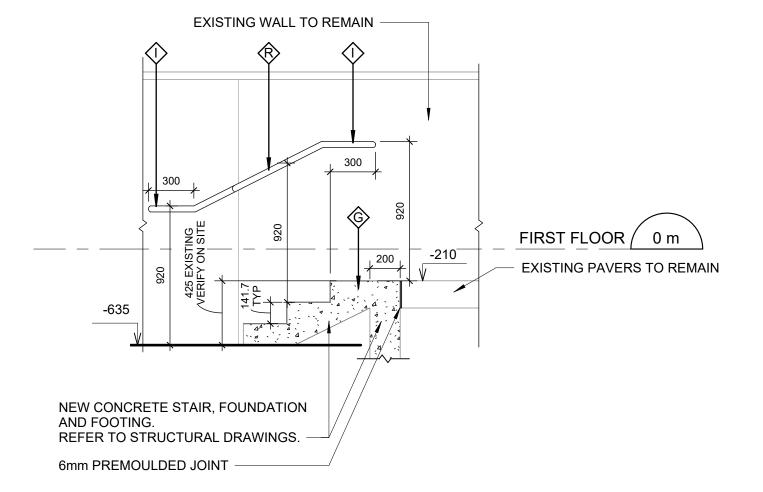
STAIR A - BASEMENT ENLARGED PLAN A2401 / Scale: 1:25



2 STAIR A - FIRST FLOOR ENLARGED PLAN A2411 | Scale: 1:25



EXTERIOR STAIR C - ENLARGED PLAN A1202 | Scale: 1:25



EXTERIOR STAIR C - SECTION ∖ A5111 / Scale: 1 : 25



STUCCO WALL AND PAINT ENTIRE WALL (TO MATCH EXISTING COLOUR WHITE)

CONSTRUCTION KEY NOTES

DESCRIPTION INSTALL TACTILE ATTENTION INDICATOR AND TACTILE WARNING STRIP - REFER TO TYPICAL DETAILS 1/D1402 AND

INSTALL COLOUR AND TEXTURE NOSING STRIP - REFER TO TYPICAL DETAIL 1/D1402.

INSTALL NEW CONCRETE STAIR AND LANDING - REFER TO DETAIL 4/D1402

INSTALL HANDRAIL WARNING STRIP - REFER TO DETAIL 8/D1405 AND 10/D1405.

INSTALL NEW DOOR AND FRAME. REFER TO DOOR SCHEDULE A9001, G0004 AND DOOR HARDWARE SCHEDULE IN THE SPECIFICATIONS.

INSTALL NEW HANDRAIL - REFER TO DETAIL 1/D1402, 4/D1402

CITY OF TORONTO

Corporate Real Estate Management Project Management Office Metro Hall Toronto, ON M5V 3C6

COPYRIGHT

CLIENT

This drawing has been prepared solely for the intended use, thus any reproduction or distribution for any purpose other than authorized by IBI Group is forbidden. Written dimensions shall have precedence over scaled dimensions. Contractors shall verify and be responsible for all dimensions and conditions on the job, and IBI Group shall be informed of any variations from the dimensions and conditions shown on the drawing. Shop drawings shall be submitted to IBI Group for general conformance before proceeding with fabrication.

IBI Group Professional Services (Canada) Inc. is a member of the IBI Group of companies

ISSUE	S	
No.	DESCRIPTION	DATE
Α	50% SUBMISSION	2022-04-27
В	90% SUBMISSION	2022-07-29
С	ISSUED FOR PERMIT	2022-08-24
D	ISSUED FOR TENDER	2025-04-11

CONSULTANTS

SEAL

PRIME CONSULTANT

ARCADIS

100 - 175 Galaxy Blvd, Toronto, ON M9W 0C9, Canada tel 416 679 1930 www.arcadis.com

PROJECT TITLE
CITY OF TORONTO ACCESSIBILITY UPGRADES

PROJECT ADDRESS

SQUIRRELS' NEST CHILD CARE CENTRE 1305 ELLESMERE RD.

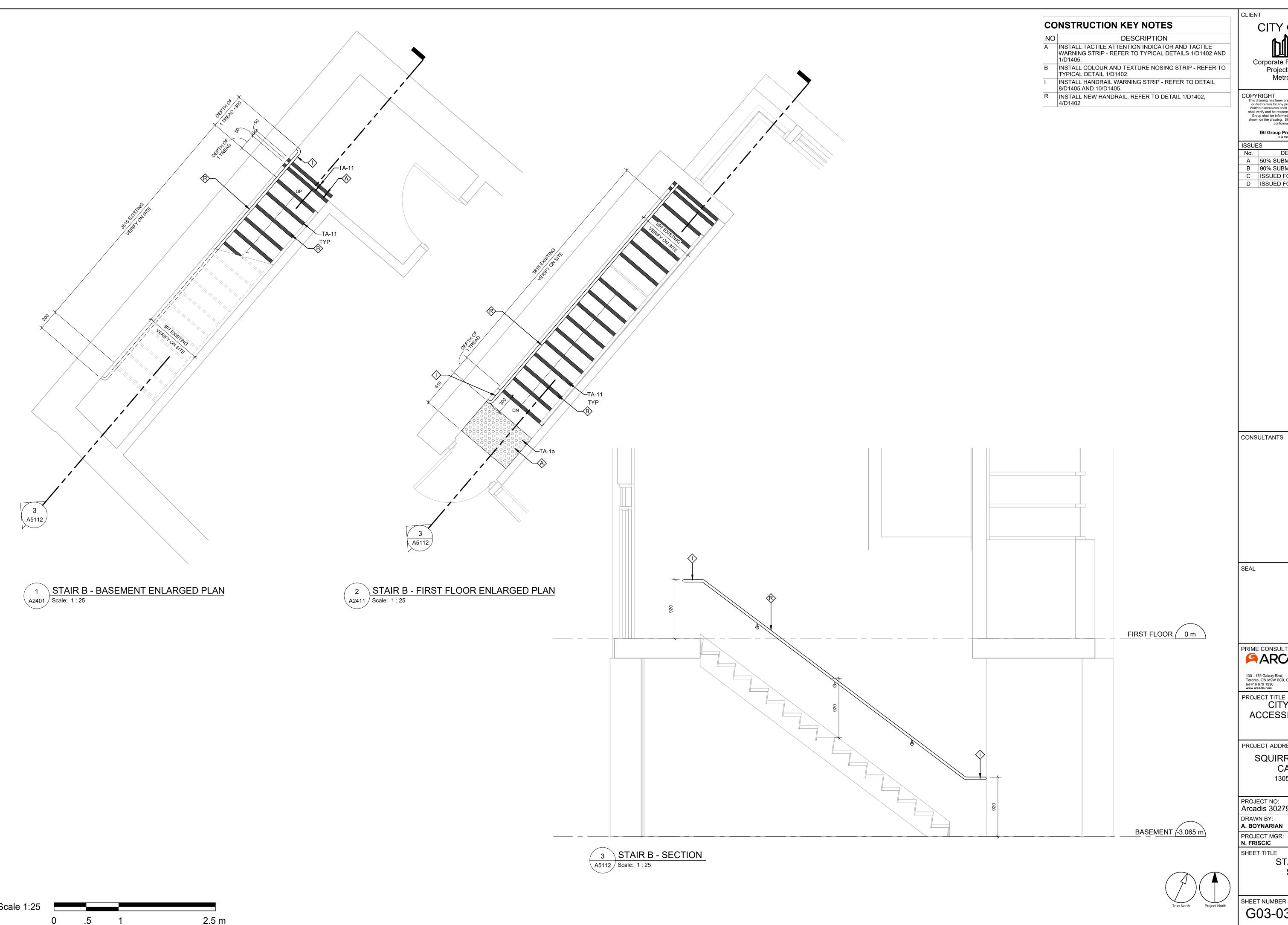
PROJECT NO: Arcadis 30279056

DRAWN BY: CHECKED BY: A. BOYNARIAN L. BANDIERA PROJECT MGR: APPROVED BY: N. FRISCIC M. KOTBY

SHEET TITLE STAIRS A & C PLANS

AND SECTION

SHEET NUMBER ISSUE G03-037-A5111 D



CITY OF TORONTO

Corporate Real Estate Management Project Management Office Metro Hall Toronto, ON M5V 3C6

COPYRIGHT

This drawing has been prepared solely for the intended use, thus any reproduction or distribution for any purpose other than authorized by IBI Group is forbidden. Written dimensions shall have precedence over scaled dimensions. Contractors shall verify and be responsible for all dimensions and conditions on the job, and IBI Group shall be informed of any variations from the dimensions and conditions shown on the drawing. Shop drawings shall be submitted to IBI Group for general conformance before proceeding with fabrication.

IBI Group Professional Services (Canada) Inc. is a member of the IBI Group of companies

ISSUE	:S	
No.	DESCRIPTION	DATE
Α	50% SUBMISSION	2022-04-27
В	90% SUBMISSION	2022-07-29
С	ISSUED FOR PERMIT	2022-08-24
D	ISSUED FOR TENDER	2025-04-11
		1

CONSULTANTS

PRIME CONSULTANT

ARCADIS

PROJECT TITLE
CITY OF TORONTO
ACCESSIBILITY UPGRADES

PROJECT ADDRESS

SQUIRRELS' NEST CHILD CARE CENTRE 1305 ELLESMERE RD.

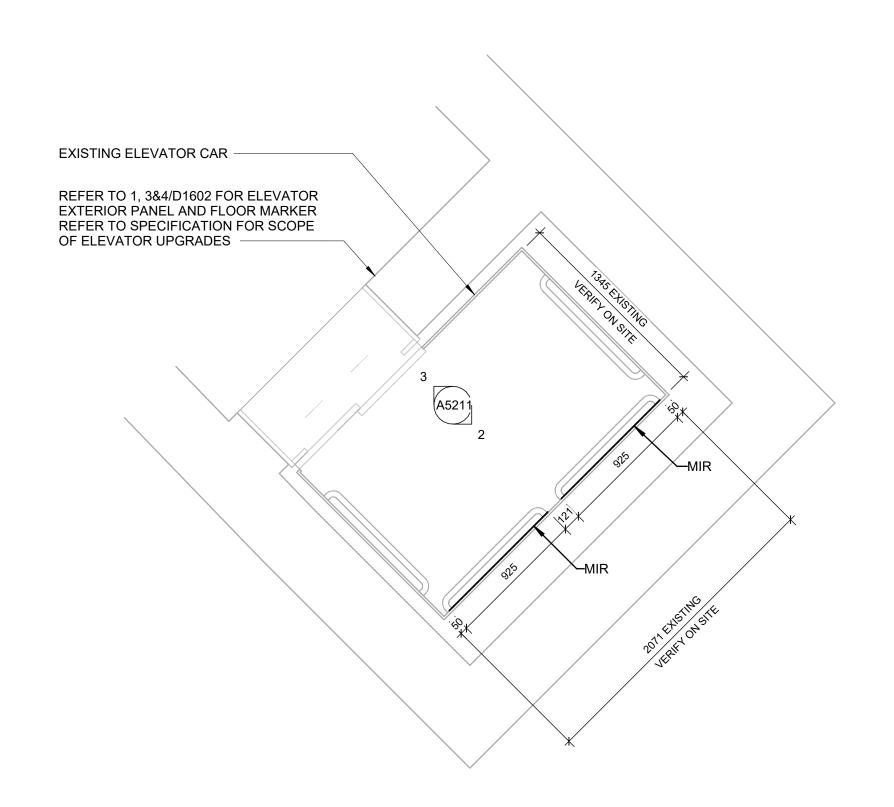
PROJECT NO: Arcadis 30279056

CHECKED BY: L. BANDIERA A. BOYNARIAN APPROVED BY: M. KOTBY

SHEET TITLE

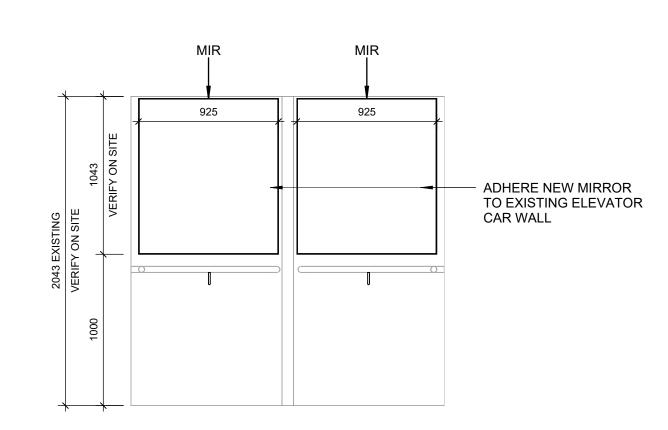
STAIR PLANS & SECTIONS

G03-037-A5112 ISSUE



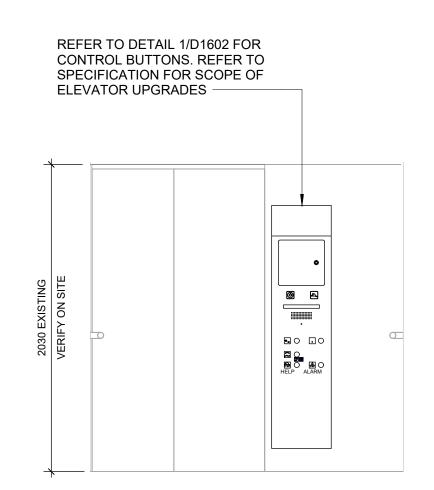
1 ELEVATOR ENLARGED PLAN - TYP. A2401 | Scale: 1:25

NOTE: REFER TO SPECIFICATIONS FOR ELEVATOR MODERNIZATION SCOPE



2 ELEVATOR - INTERIOR SOUTH EAST ELEVATION TYP.

A5211 Scale: 1:25



3 ELEVATOR - INTERIOR NORTH WEST ELEVATION TYP.

A5211 Scale: 1:25

CLIENT

CITY OF TORONTO Corporate Real Estate Management

Project Management Office Metro Hall Toronto, ON M5V 3C6

COPYRIGHT

This drawing has been prepared solely for the intended use, thus any reproduction or distribution for any purpose other than authorized by IBI Group is forbidden. Written dimensions shall have precedence over scaled dimensions. Contractors shall verify and be responsible for all dimensions and conditions on the job, and IBI Group shall be informed of any variations from the dimensions and conditions shown on the drawing. Shop drawings shall be submitted to IBI Group for general conformance before proceeding with fabrication.

IBI Group Professional Services (Canada) Inc. is a member of the IBI Group of companies

ISSUES							
No.	DESCRIPTION	DATE					
Α	50% SUBMISSION	2022-04-27					
В	90% SUBMISSION	2022-07-29					
С	ISSUED FOR PERMIT	2022-08-24					
D	ISSUED FOR TENDER	2025-04-11					

CONSULTANTS

SEAL



100 - 175 Galaxy Blvd, Toronto, ON M9W 0C9, Canada tel 416 679 1930 www.arcadis.com

PROJECT TITLE
CITY OF TORONTO ACCESSIBILITY UPGRADES

PROJECT ADDRESS

SQUIRRELS' NEST CHILD CARE CENTRE 1305 ELLESMERE RD.

PROJECT NO: Arcadis 30279056

DRAWN BY: CHECKED BY: A. BOYNARIAN L. BANDIERA APPROVED BY: M. KOTBY PROJECT MGR: N. FRISCIC

SHEET TITLE

ELEVATOR PLANS & ELEVATIONS

ISSUE

G03-037-A5211 D



									DOOR SCHE	DULE					
			DC	OOR			PANE	L	FRAME		DO	OR HARDWARE			
DOOR NO.		TYPE	WIDTH	HEIGHT	THICKNESS	MAT.	FIN.	GLASS	MAT.	FIN.	SECURITY ACCESS CONTROL DEVICE	BFPB/BFWO/ BFAO	PANIC DEVICE	FIRE RATING (MINUTES)	REMARKS
BASEME	ENT	<u>'</u>	'		-		'			'			1		
007	PROGRAM ROOM	EXIST	EXIST	EXIST	EXIST	EXIST	EXIST		EXIST	EXIST				EXIST	EXISTING DOOR TO REMAIN, REPLACE EXISTING DOOR LATCHSET. REFER TO HARDWARE SCHEDULE
010	STAIR A	G	1067	2135	45	WD	PT-3	FIRE RATED GLASS	HM	PT-3		YES		45 MIN	
013	STORAGE	EXIST	EXIST	EXIST	EXIST	EXIST	EXIST		EXIST	EXIST				EXIST	EXISTING DOOR TO REMAIN, REPLACE EXISTING DOOR LATCHSET. REFER TO HARDWARE SCHEDULE

								RO	OM FINISH S	SCHEDULE						
FLOOR BASE CEILING																
ROOM NUMBER	R ROOM NAME MAT. FIN. MAT. F		T FINI MAAT FINI	FINI MAT FINI	NAAT FINI	NOR	IORTH EAST		ST	SOUTH		WEST		MAT FI	N. HEIGHT	REMARKS
NOMBLIX		MAI. FIN. M	IAT. FIN.	MAT.	FIN.	MAT.	FIN.	MAT.	FIN.	MAT.	FIN.	IVIA I. FI	$-\mid$ MAT. \mid FIN. \mid HEIGH			
BASEMENT											•					
004	BARRIER FREE WC	EXIST EXIST EX	KIST EXIST TILE	EXIST	EXIST TILE	EXIST	EXIST TILE	EXIST	EXIST TILE	EXIST	EXIST	EXIST EX	ST EXIST	REPAIR AND PATCH HOLES USING FILLING COMPOUND PAINT MATCHING THE COLOUR OF EXISTING TILES		
FIRST FLOOI	२		<u> </u>								•		'			
116	GENDER NEUTRAL W	C EXIST EXIST EX	CWT-1 BAC	CKER BOARD & G	B CWT-1 + PT3 BA	CKER BOARD &	GB CWT-1 + PT3 F	ACKER BOARD & G	B CWT-1 + PT3 BA	CKER BOARD & GE	3 CWT-1 + PT	3 FXIST FX	ST FXIST	INSTALL NEW BACKER BOARD ON ALL WALL FACES TO RECEIVE NEW TILE		

	ROOM FINISH KEY SCHEDULE										
ABBRV	MATERIAL	COLOUR	FINISH	SIZE	REF	SUPPLIER	NOTES				
CWT-1	CERAMIC WALL TILE	ARCTIC WHITE	MATTE	100mm X 400mm (4"X16")	COLOUR AND DIMENSIONS SERIES	OLYMPIA TILE					
CWT-2	CERAMIC WALL TILE	MATCH EXISTING	MATCH EXISTING	MATCH EXISTING	MATCH EXISTING	MATCH EXISTING	GC TO PROVIDE SAMPLE FOR APPROVAL. TILE ENTIRE WALL AREA AS INDICATED IN DRAWINGS AND IN ROOM FINISH SCHEDULE.				
PFT-1	PORCELAIN FLOOR TILE	MICA	MATTE	300mm X 600 mm(12"X24")		D9/EMOTION					
PFT-3	PORCELAIN FLOOR TILE	MATCH EXISTING	MATCH EXISTING	MATCH EXISTING	MATCH EXISTING	MATCH EXISTING	GC TO PROVIDE SAMPLE FOR APPROVAL. TILE ENTIRE FLOOR AREA AS INDICATED IN DRAWINGS AND IN ROOM FINISH SCHEDULE.				
PLAM-2	PLASTIC LAMINATE	SEA D90	N/A	AS SPECIFIED IN DRAWINGS		WILSONART NORTH	CABINET MILWORKS UPPERS				
PT-1	PAINT	7004 SNOWBOUND	EGGSHELL	N/A		SHERWIN WILLIAMS SW					
PT-3	PAINT	MATCH EXISTING PAINT	TBD	N/A		BENJAMIN MOORE	GC TO PROVIDE SAMPLE ON 12"X12" CARD FOR APPROVAL. PAINT ENTIRE WALL OR CEILING AS SPECIFIED IN ROOM FINISH SCHEDULE.				
PT-4	PAINT	EBONY SLATE 2118-30	EGGSHELL	N/A		BENJAMIN MOORE					

DOOR SCHEDULE GENERAL NOTES

EXISTING DOOR HEIGHT AND IS TO BE SITE MEASURED. REFER TO ELECTRICAL DRAWINGS FOR DOOR CARD READER LOCATION ON EXISTING DOORS.

REFER TO DOOR HARDWARE SCHEDULE AND TO THE SPECIFICATIONS FOR A COMPLETE SET OF DOOR HARDWARE.

DOOR ABBREVIATIONS

* ALUM	DENOTES YES ALUMINUM
ANOD	ANODIZED
BFAO	BARRIER-FREE AUTOMATIC OPENER
BFPB	BARRIER-FREE PUSH BUTTON
BFWO	BARRIER-FREE WAVE TO OPEN
CR	CARD READER
EXIST	EXISTING
FBM	FINGER BIOMETRIC
GWG	GEORGIAN WIRE GLASS
HM	HOLLOW METAL
IHM	INSULATED HOLLOW METAL
ITGL	INSULATED TEMPERED (SAFETY) GLASS
KP	KEY PAD
OBM	OCULAR BIOMETRIC
PF	PRE FINISHED
PLAM	PLASTIC LAMINATE
PT	PAINT
SIM	SIMILAR
SS	STAINLESS STEEL
TGL	TEMPERED GLASS
WD	WOOD
***	11000

CLIENT CITY OF TORONTO DOOR HEIGHT IS FOR INFO ONLY DOOR HEIGHT TO MATCH

Corporate Real Estate Management Project Management Office Metro Hall Toronto, ON M5V 3C6

COPYRIGHT

This drawing has been prepared solely for the intended use, thus any reproduction or distribution for any purpose other than authorized by IBI Group is forbidden. Written dimensions shall have precedence over scaled dimensions. Contractors shall verify and be responsible for all dimensions and conditions on the job, and IBI Group shall be informed of any variations from the dimensions and conditions shown on the drawing. Shop drawings shall be submitted to IBI Group for general conformance before proceeding with fabrication.

IBI Group Professional Services (Canada) Inc. is a member of the IBI Group of companies

ISSUE	ISSUES								
No.	DESCRIPTION	DATE							
Α	50% SUBMISSION	2022-04-27							
В	90% SUBMISSION	2022-07-29							
С	ISSUED FOR PERMIT	2022-08-24							
D	ISSUED FOR TENDER	2025-04-11							

CONSULTANTS

SEAL

PRIME CONSULTANT

ARCADIS

100 - 175 Galaxy Blvd, Toronto, ON M9W 0C9, Canada tel 416 679 1930 www.arcadis.com

PROJECT TITLE CITY OF TORONTO ACCESSIBILITY UPGRADES

PROJECT ADDRESS

SQUIRRELS' NEST CHILD CARE CENTRE 1305 ELLESMERE RD.

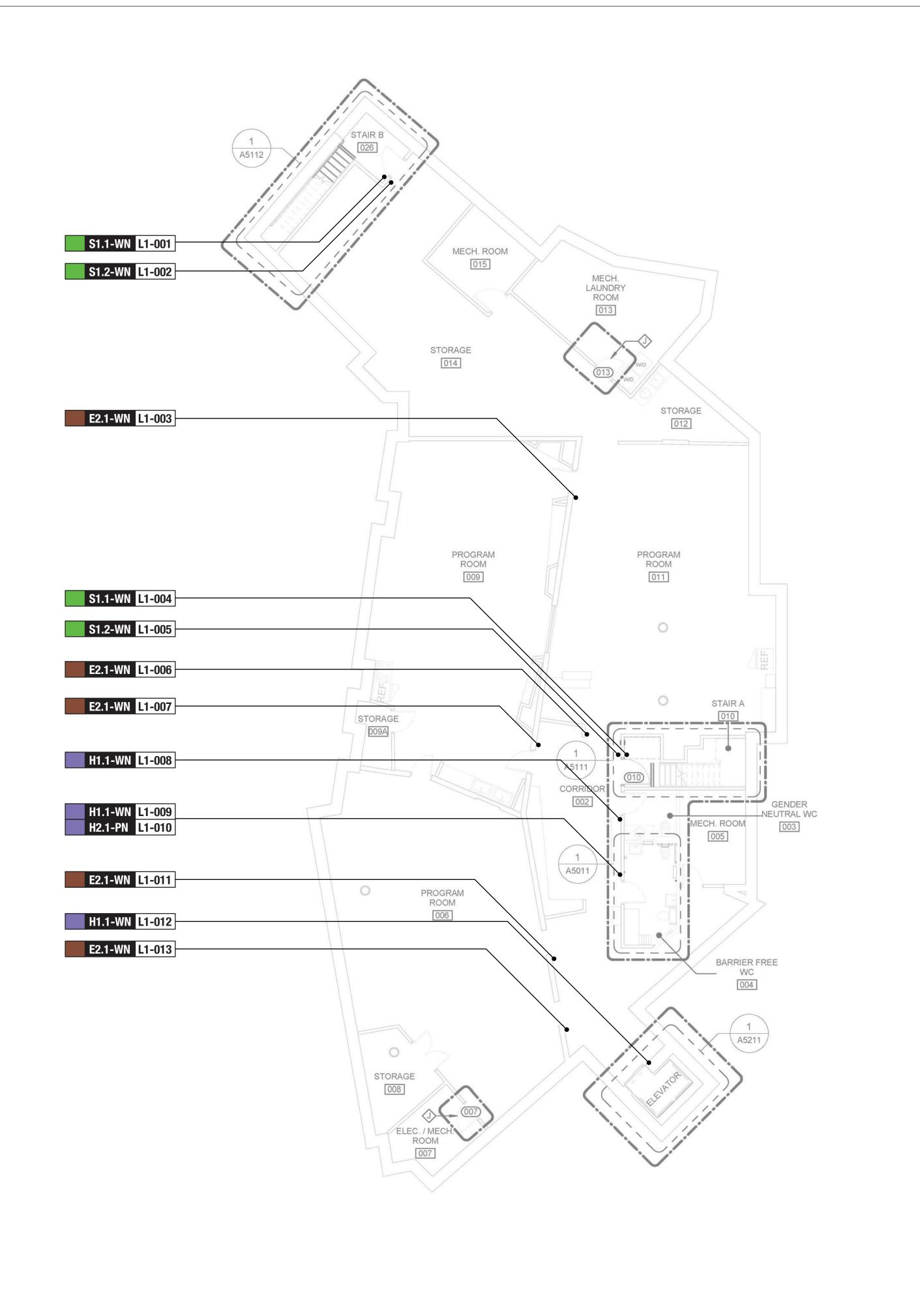
PROJECT NO: Arcadis 30279056 DRAWN BY: CHECKED BY:

A. BOYNARIAN L. BANDIERA PROJECT MGR: N. FRISCIC APPROVED BY: M. KOTBY

SHEET TITLE DOOR AND ROOM FINISH SCHEDULES

SHEET NUMBER ISSUE

G03-037-A9001 D





EXISTING EXTERIOR WALL TO REMAIN

EXISTING PARTITION TO REMAIN NEW EXTERIOR WALL REFER TO WALL SCHEDULE

> **NEW PARTITION** REFER TO PARTITION SCHEDULE

EXISTING DOOR TO REMAIN

NEW DOOR AND/ OR ### **NEW HARDWARE**

DASHED AREA INDICATES AREA OF WORK

CONSTRUCTION GENERAL NOTES

REPAINT ENTIRE WALL AFTER WALL-MOUNTED HANDRAIL REPLACEMENT – UNLESS OTHERWISE NOTED. COLOUR AND FINISH TO MATCH EXISTING.

CONSTRUCTION KEY NOTES

DESCRIPTION

EXISTING DOOR TO REMAIN. DOOR HARDWARE TO BE CHANGED AS PER DOOR SCHEDULE ON A9001 AND DOOR HARDWARE SCHEDULE IN THE SPECIFICATIONS.

CITY OF TORONTO

55 John ST. TORONTO, ON M5V 3C6

COPYRIGHT

This drawing has been prepared solely for the intended use, thus any reproduction or distribution for any purpose other than authorized by IBI Group is forbidden. Written dimensions shall have precedence over scaled dimensions. Contractors shall verify and be responsible for all dimensions and conditions on the job, and IBI Group shall be informed of any variations from the dimensions and conditions shown on the drawing. Shop drawings shall be submitted to IBI Group for general conformance before proceeding with fabrication.

IBI Group Professional Services (Canada) Inc. is a member of the IBI Group of companies

ISSUES DATE DESCRIPTION A ISSUED FOR TENDER 2022-12-09

CONSULTANTS ENTRO 33 Harbour Square, Suite 202 Toronto, Canada M5J 2G2

PRIME CONSULTANT ARCADIS

100 - 175 Galaxy Blvd, Toronto, ON M9W 0C9, Canada tel 416 679 1930 www.arcadis.com

PROJECT TITLE
CITY OF TORONTO ACCESSIBILITY UPGRADES

PROJECT ADDRESS SQUIRREL'S NEST CHILD CARE CENTRE 1305 ELLESMERE RD.

PROJECT NO: 9119 – 19 – 0162 / Arcadis 30279056 CHECKED BY: C.D. SCHNOBB DRAWN BY:

M.LOW PROJECT MGR: R. DALY APPROVED BY:

SHEET TITLE
SIGNAGE & WAYFINDING **DETAILS**

BASEMENT LOCATION PLAN

ISSUE

SHEET NUMBER G03-037-A8000

10 m

Mounting Style:

P Projecting G Glass
S Suspended C Column
F Freestanding D Door
W Wall-mounted T Transom

SIGN TAG LEGEND

SIGN TAG LEGEND

B LX-000 Directional **E LX-000** Room ID

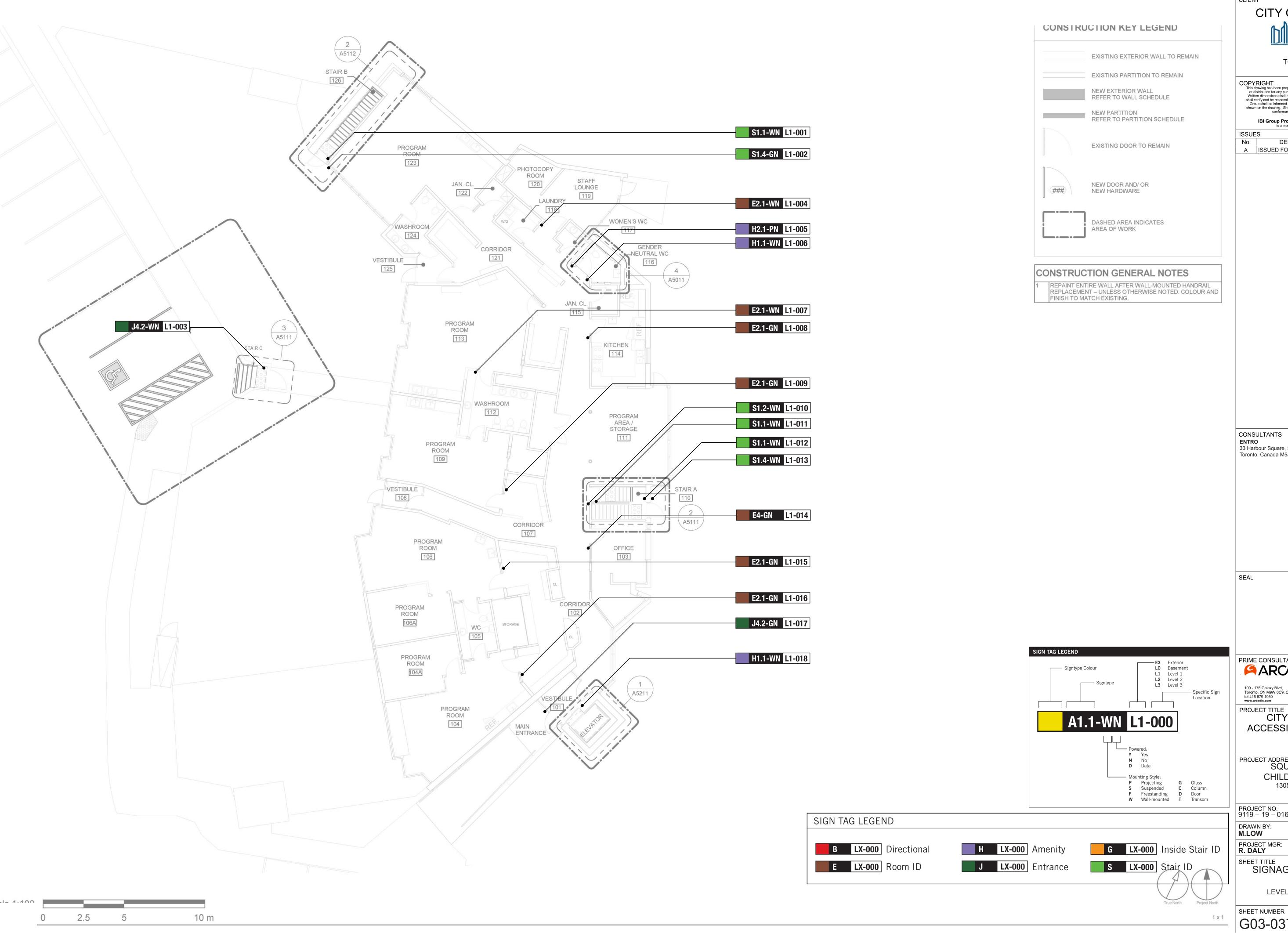
H LX-000 Amenity J LX-000 Entrance

G LX-000 Inside Stair ID S LX-000 Stair ID

A1.1-WN L1-000

EX Exterior
L0 Basement
L1 Level 1 L2 Level 2 L3 Level 3

— Specific Sign



CITY OF TORONTO

55 John ST. TORONTO, ON M5V 3C6

COPYRIGHT

This drawing has been prepared solely for the intended use, thus any reproduction or distribution for any purpose other than authorized by IBI Group is forbidden. Written dimensions shall have precedence over scaled dimensions. Contractors shall verify and be responsible for all dimensions and conditions on the job, and IBI Group shall be informed of any variations from the dimensions and conditions shown on the drawing. Shop drawings shall be submitted to IBI Group for general conformance before proceeding with fabrication.

IBI Group Professional Services (Canada) Inc. is a member of the IBI Group of companies

DESCRIPTION DATE A ISSUED FOR TENDER 2022-12-09

33 Harbour Square, Suite 202 Toronto, Canada M5J 2G2

PRIME CONSULTANT

ARCADIS

100 - 175 Galaxy Blvd, Toronto, ON M9W 0C9, Canada tel 416 679 1930 www.arcadis.com

PROJECT TITLE
CITY OF TORONTO ACCESSIBILITY UPGRADES

PROJECT ADDRESS SQUIRREL'S NEST CHILD CARE CENTRE 1305 ELLESMERE RD.

PROJECT NO: 9119 – 19 – 0162 / Arcadis 30279056

CHECKED BY: C.D. SCHNOBB

APPROVED BY: SHEET TITLE
SIGNAGE & WAYFINDING

DETAILS LEVEL 1 LOCATION PLAN

G03-037-A8010

ISSUE

				SIDE A	SIDE B
SIGN CODE	LEVEL	LOC#	SIGN TYPE DESCRIPTION	MESSAGE (English)	MESSAGE (English)
S1.1	В	001	Stair ID - Inside Stairwell	[stair picto] Floor B Braille Stairwell B 026 Braille	
S1.2	В	002	Stair ID - Corridor Side	[stair picto] Floor B Braille Stairwell B 026 Braille	
E2.1	В	003	Room ID	Program Room 009 Braille	
S1.1	В	004	Stair ID - Inside Stairwell	Floor B Braille Stairwell A 010 Braille	
S1.2	В	005	Stair ID - Corridor Side	[stair picto] Floor B Braille Stairwell A 010 Braille	
E2.1	В	006	Room ID	Program Room 011 Braille	
E2.1	В	007	Room ID	Program Room 009 Braille	
H1.1	В	800	Amenity ID	[universal washroom picto] Washroom Braille	
H1.1	В	009	Amenity ID	[accessible universal washroom picto] Washroom Braille	
H2.1	В	010	Projecting Amenity ID	[accessible universal washroom picto] Washroom	[accessible universal washroom picto] Washroom
E2.1	В	011	Room ID	Program Room 006 Braille	
H1.1	В	012	Amenity ID	[elevator picto] Elevator	
E2.1	В	013	Room ID	Program Room 006 Braille	
S1.1	L1	001	Stair ID - Inside Stairwell	Floor 1 Braille Stairwell B 126 Braille	
S1.4	L1	002	Stair ID - Exterior Door	[stair up picto] Floor 1 Braille Stairwell B 126 Braille	

SIGN TYPE	SIGN TYPE DESCRIPTION	COUNT
B1.1	Directional	0
E2.1	Room ID	11
E2.2	Line Room ID	0
E4	Insert Holder	1
H1.1	Amenity ID	5
H2.1	Projecting Amenity ID	2
J4.2	Accessible Entrance ID - Exterior	2
S1.1	Stair ID - Inside Stairwell	5
S1.2	Stair ID - Corridor Side	3
\$1.3	Stair ID - Roof Exit, Inside Stairwell	0
S1.4	Stair ID - Exterior Door	2
Total		31

CITY OF TORONTO

TORONTO

55 John ST. TORONTO, ON M5V 3C6

COPYRIGHT

This drawing has been prepared solely for the intended use, thus any reproduction or distribution for any purpose other than authorized by IBI Group is forbidden. Written dimensions shall have precedence over scaled dimensions. Contractors shall verify and be responsible for all dimensions and conditions on the job, and IBI Group shall be informed of any variations from the dimensions and conditions shown on the drawing. Shop drawings shall be submitted to IBI Group for general conformance before proceeding with fabrication.

IBI Group Professional Services (Canada) Inc. is a member of the IBI Group of companies

 ISSUES

 No.
 DESCRIPTION
 DATE

 A
 ISSUED FOR TENDER
 2022-12-09

CONSULTANTS
ENTRO
33 Harbour Square, Suite 202
Toronto, Canada M5J 2G2

SEAL

PRIME CONSULTANT

ARCADIS

100 - 175 Galaxy Blvd, Toronto, ON M9W 0C9, Canada tel 416 679 1930 www.arcadis.com

PROJECT TITLE
CITY OF TORONTO
ACCESSIBILITY UPGRADES

PROJECT ADDRESS
SQUIRREL'S NEST
CHILD CARE CENTRE
1305 ELLESMERE RD.

PROJECT NO: 9119 – 19 – 0162 / Arcadis 30279056

DRAWN BY:
M.LOW

PROJECT MGR:
R. DALY

CHECKED BY:
C.D. SCHNOBB

APPROVED BY:

SHEET TITLE
SIGNAGE & WAYFINDING

DETAILS MESSAGE SCHEDULE

SHEET NUMBER G03-037-A8100

100 A

				SIDE A	SIDE B
SIGN CODE	LEVEL	LOC#	SIGN TYPE DESCRIPTION	MESSAGE (English)	MESSAGE (English)
J4.2	L1	003	Accessible Entrance ID - Exterior	[accessible picto] Entrance Braille	
E2.1	L1	004	Room ID	Staff Lounge Braille	
H1.1	L1	005	Amenity ID	[accessible universal washroom picto] Washroom Braille	
H2.1	L1	006	Projecting Amenity ID	[accessible universal washroom picto] Washroom	[accessible universal washroom picto] Washroom
E2.1	L1	007	Room ID	Program Room 013 Braille	
E2.1	L1	800	Room ID	Kitchen Braille	
E2.1	L1	009	Room ID	Program Room 109 Braille	
S1.2	L1	010	Stair ID - Corridor Side	[stair picto] Floor 1 Braille Stairwell A 110 Braille	
S1.1	L1	011	Stair ID - Inside Stairwell	Floor 1 Braille Stairwell A 110 Braille	
S1.1	L1	012	Stair ID - Inside Stairwell	Floor 1 Braille Stairwell A 110 Braille	
S1.4	L1	013	Stair ID - Exterior Door	[stair up picto] Floor 1 Braille Stairwell A 110 Braille	
E4	L1	014	Insert Holder	Office Braille	
E2.1	L1	015	Room ID	Program Room 106 Braille	
E2.1	L1	016	Room ID	Program Room 104 Braille	
J4.2	L1	017	Accessible Entrance ID - Exterior	[accessible picto] Main Entrance Braille	
H1.1	L1	018	Amenity ID	[elevator picto] Elevator Braille	

CITY OF TORONTO

TORONTO

55 John ST.
TORONTO, ON
M5V 3C6

COPYRIGHT

This drawing has been prepared solely for the intended use, thus any reproduction or distribution for any purpose other than authorized by IBI Group is forbidden. Written dimensions shall have precedence over scaled dimensions. Contractors shall verify and be responsible for all dimensions and conditions on the job, and IBI Group shall be informed of any variations from the dimensions and conditions shown on the drawing. Shop drawings shall be submitted to IBI Group for general conformance before proceeding with fabrication.

IBI Group Professional Services (Canada) Inc. is a member of the IBI Group of companies

 ISSUES

 No.
 DESCRIPTION
 DATE

 A
 ISSUED FOR TENDER
 2022-12-09

CONSULTANTS
ENTRO
33 Harbour Square, Suite 202
Toronto, Canada M5J 2G2

SEAL

PRIME CONSULTANT

ARCADIS

100 - 175 Galaxy Blvd, Toronto, ON M9W 0C9, Canada tel 416 679 1930 www.arcadis.com

PROJECT TITLE
CITY OF TORONTO
ACCESSIBILITY UPGRADES

PROJECT ADDRESS
SQUIRREL'S NEST
CHILD CARE CENTRE
1305 ELLESMERE RD.

PROJECT NO: 9119 – 19 – 0162 / Arcadis 30279056

DRAWN BY:
M.LOW

C.D. SCHNOBB

PROJECT MGR:
R. DALY

CHECKED BY:
C.D. SCHNOBB

SHEET TITLE
SIGNAGE & WAYFINDING

DETAILS
MESSAGE SCHEDULE

SHEET NUMBER G03-037-A8101

ISSUE A

	Sheet List								
Sheet									
Number	Sheet Name								
06 - Structural									
S0001	DRAWING LIST								
S1201	SITE PLAN								
S2000	DEMOLITION PLAN								
S2501	FIRST FLOOR PLAN								
S5200	PLANS, SECTION - STAIRS								

CITY OF TORONTO

Corporate Real Estate Management Project Management Office Metro Hall Toronto, ON M5V 3C6

COPYRIGHT

This drawing has been prepared solely for the intended use, thus any reproduction or distribution for any purpose other than authorized by Arcadis is forbidden. Written dimensions shall have precedence over scaled dimensions. Contractors shall verify and be responsible for all dimensions and conditions on the job, and Arcadis shall be informed of any variations from the dimensions and conditions shown on the drawing. Shop drawings shall be submitted to Arcadis for general conformance before proceeding with fabrication.

Arcadis Professional Services (Canada) Inc.

ISSUES							
No.	DESCRIPTION	DATE					
Α	90% SUBMISSION	2022-07-29					
В	ISSUED FOR PERMIT	2022-07-29					
С	ISSUED FOR TENDER	2022-12-09					
D	ISSUED FOR TENDER	2025-04-11					

CONSULTANTS

SEAL

PRIME CONSULTANT



100 - 175 Galaxy Blvd, Toronto, ON M9W 0C9, Canada tel 416 679 1930 www.arcadis.com

PROJECT TITLE
CITY OF TORONTO ACCESSIBILITY UPGRADES

PROJECT ADDRESS

SQUIRRELS' NEST CHILD CARE CENTRE 1305 ELLESMERE RD.

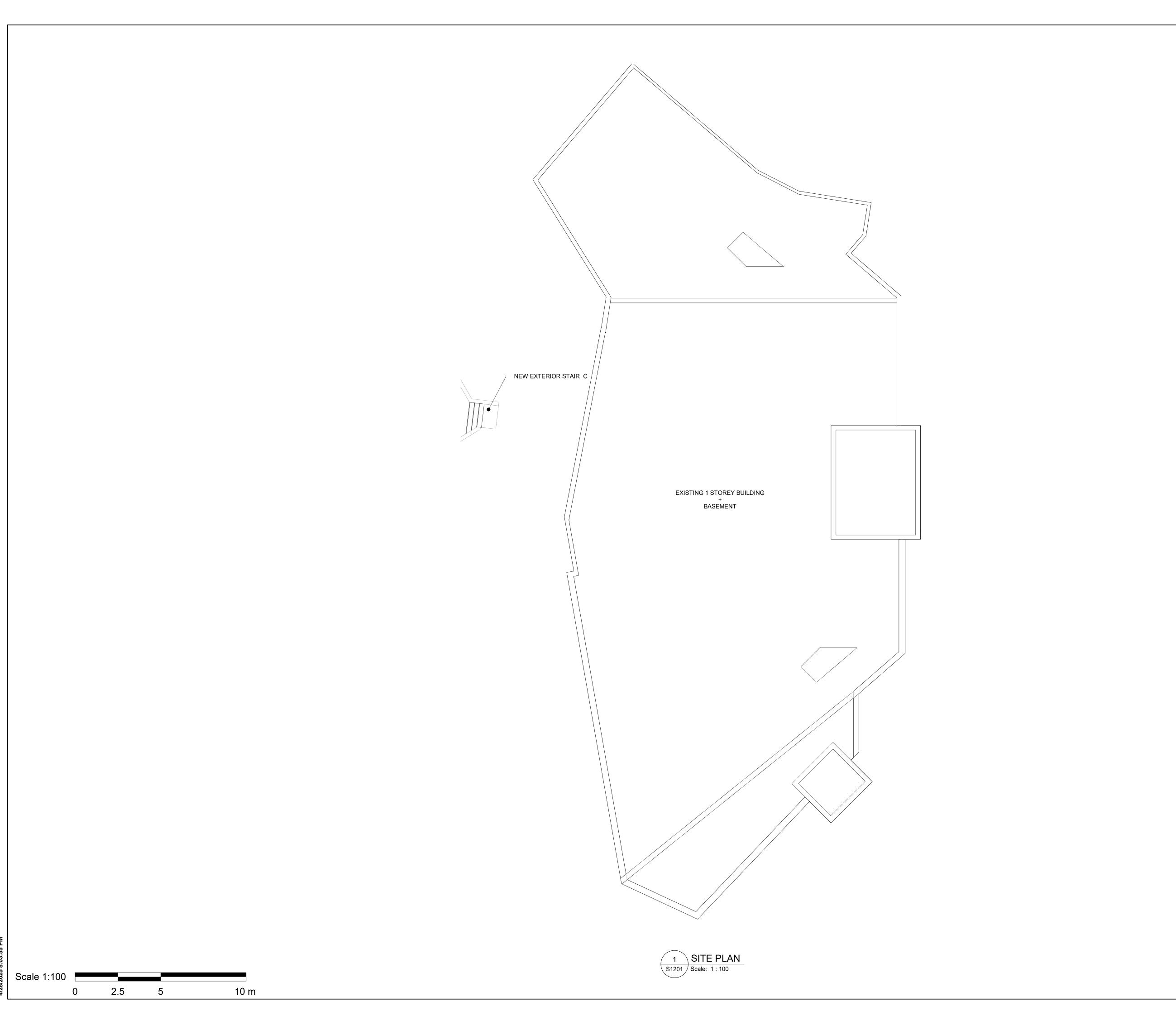
PROJECT NO: Arcadis 30279056

DRAWN BY: **G. POULOU** CHECKED BY: M. FAYAZI PROJECT MGR: N. FRISCIC APPROVED BY: **K. ANGER**

SHEET TITLE

DRAWING LIST

G03-037-S0001 D



CITY OF TORONTO

Corporate Real Estate Management Project Management Office Metro Hall Toronto, ON

M5V 3C6

COPYRIGHT

This drawing has been prepared solely for the intended use, thus any reproduction or distribution for any purpose other than authorized by Arcadis is forbidden. Written dimensions shall have precedence over scaled dimensions. Contractors shall verify and be responsible for all dimensions and conditions on the job, and Arcadis shall be informed of any variations from the dimensions and conditions shown on the drawing. Shop drawings shall be submitted to Arcadis for general conformance before proceeding with fabrication.

Arcadis Professional Services (Canada) Inc.

ISSUES							
No.	DESCRIPTION	DATE					
Α	90% SUBMISSION	2022-07-29					
В	ISSUED FOR PERMIT	2022-07-29					
С	ISSUED FOR TENDER	2022-12-09					
D	ISSUED FOR TENDER	2025-04-11					
	No. A B C	No. DESCRIPTION A 90% SUBMISSION B ISSUED FOR PERMIT C ISSUED FOR TENDER					

CONSULTANTS

PRIME CONSULTANT

ARCADIS

100 - 175 Galaxy Blvd, Toronto, ON M9W 0C9, Canada tel 416 679 1930 www.arcadis.com

PROJECT TITLE
CITY OF TORONTO ACCESSIBILITY UPGRADES

PROJECT ADDRESS

SQUIRRELS' NEST CHILD CARE CENTRE 1305 ELLESMERE RD.

PROJECT NO:	
Arcadis 30279056	
DRAWN BY:	
G. POULOU	

CHECKED BY: M. FAYAZI APPROVED BY: **K. ANGER** PROJECT MGR: N. FRISCIC

SHEET TITLE

SITE PLAN

G03-037-S1201 D



CITY OF TORONTO

Project Management Office Metro Hall Toronto, ON M5V 3C6

COPYRIGHT

This drawing has been prepared solely for the intended use, thus any reproduction or distribution for any purpose other than authorized by Arcadis is forbidden. Written dimensions shall have precedence over scaled dimensions. Contractors shall verify and be responsible for all dimensions and conditions on the job, and Arcadis shall be informed of any variations from the dimensions and conditions shown on the drawing. Shop drawings shall be submitted to Arcadis for general conformance before proceeding with fabrication.

Arcadis Professional Services (Canada) Inc.

ISSUE	S	
No.	DESCRIPTION	DATE
Α	90% SUBMISSION	2022-07-29
В	ISSUED FOR PERMIT	2022-07-29
С	ISSUED FOR TENDER	2022-12-09
D	ISSUED FOR TENDER	2025-04-11

CONSULTANTS

PRIME CONSULTANT



100 - 175 Galaxy Blvd, Toronto, ON M9W 0C9, Canada tel 416 679 1930 www.arcadis.com

PROJECT TITLE
CITY OF TORONTO ACCESSIBILITY UPGRADES

PROJECT ADDRESS

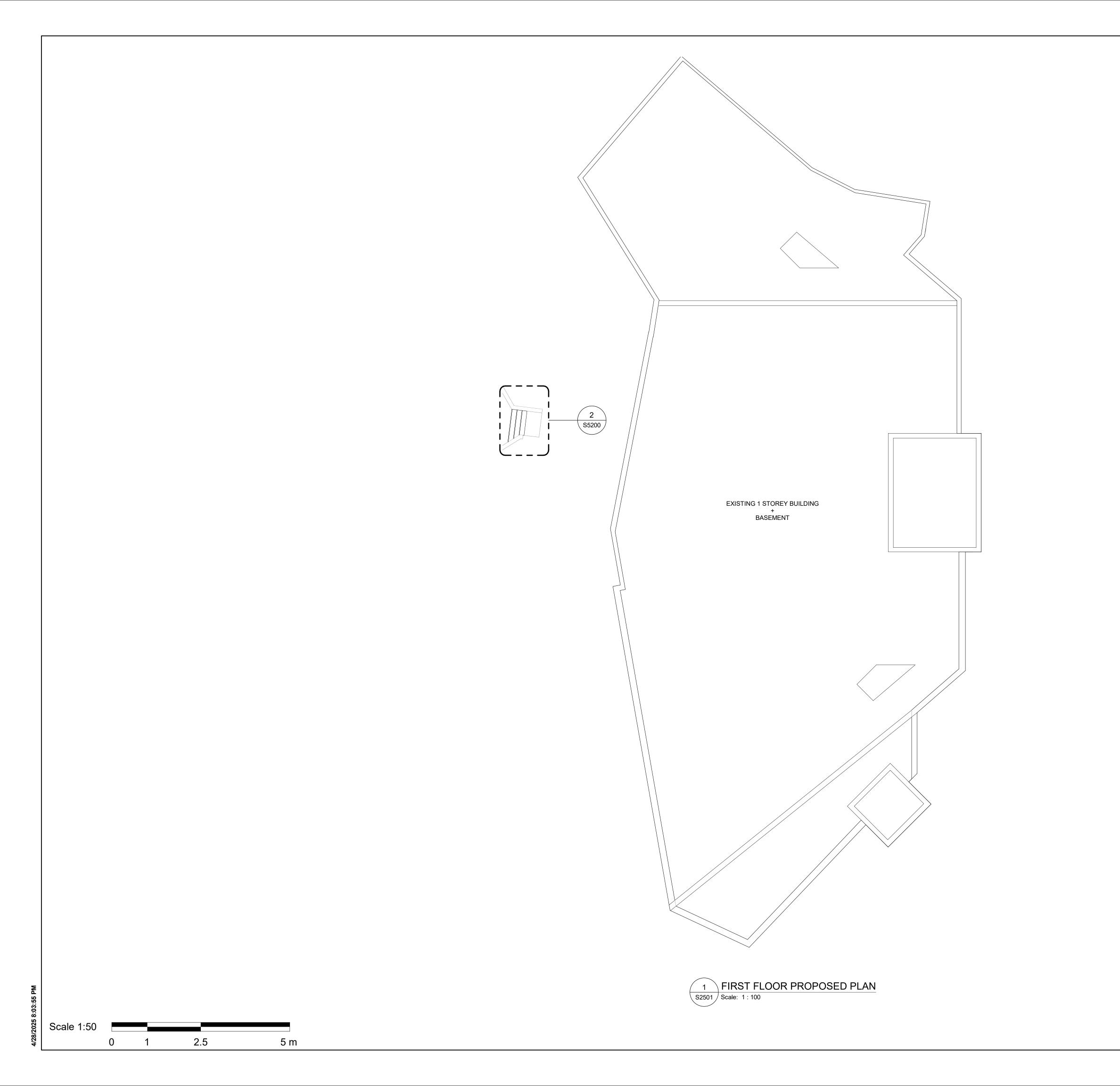
SQUIRRELS' NEST CHILD CARE CENTRE 1305 ELLESMERE RD.

Arcadis 30279056
DRAWN BY:

CHECKED BY: M. FAYAZI G. POULOU PROJECT MGR: N. FRISCIC APPROVED BY: **K. ANGER**

SHEET TITLE **DEMOLITION PLAN**

G03-037-S2000 D



CITY OF TORONTO

Project Management Office Metro Hall Toronto, ON M5V 3C6

COPYRIGHT

This drawing has been prepared solely for the intended use, thus any reproduction or distribution for any purpose other than authorized by Arcadis is forbidden. Written dimensions shall have precedence over scaled dimensions. Contractors shall verify and be responsible for all dimensions and conditions on the job, and Arcadis shall be informed of any variations from the dimensions and conditions shown on the drawing. Shop drawings shall be submitted to Arcadis for general conformance before proceeding with fabrication.

Arcadis Professional Services (Canada) Inc.

ISSUE	S	
No.	DESCRIPTION	DATE
Α	90% SUBMISSION	2022-07-29
В	ISSUED FOR PERMIT	2022-07-29
С	ISSUED FOR TENDER	2022-12-09
D	ISSUED FOR TENDER	2025-04-11

CONSULTANTS

PRIME CONSULTANT



100 - 175 Galaxy Blvd, Toronto, ON M9W 0C9, Canada tel 416 679 1930 www.arcadis.com

PROJECT TITLE
CITY OF TORONTO ACCESSIBILITY UPGRADES

PROJECT ADDRESS

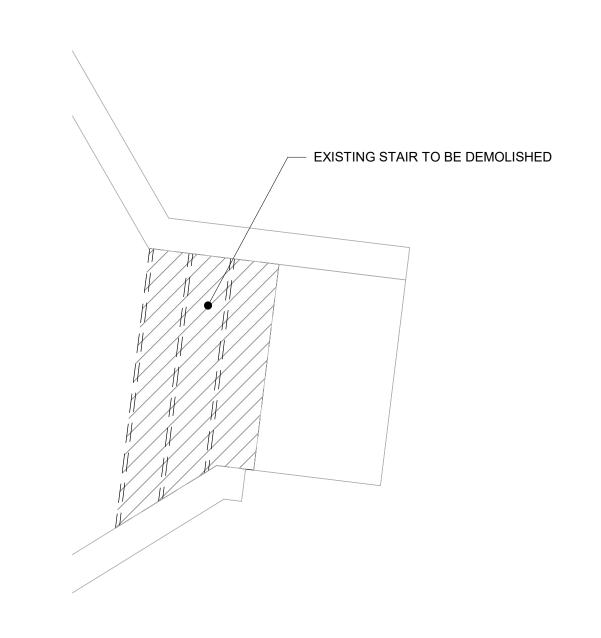
SQUIRRELS' NEST CHILD CARE CENTRE 1305 ELLESMERE RD.

ROJECT NO: rcadis 30279056

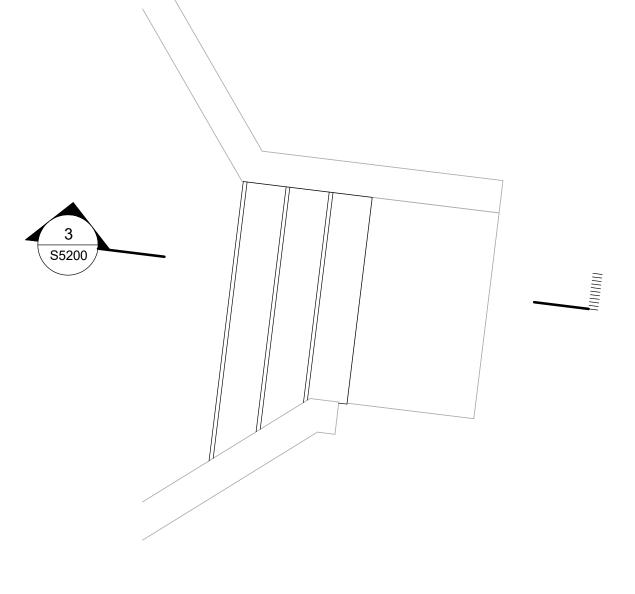
DRAWN BY: G. POULOU	CHECKED BY: M. FAYAZI
PROJECT MGR: N. FRISCIC	APPROVED BY: K. ANGER
QUEET TITI E	

FIRST FLOOR PLAN

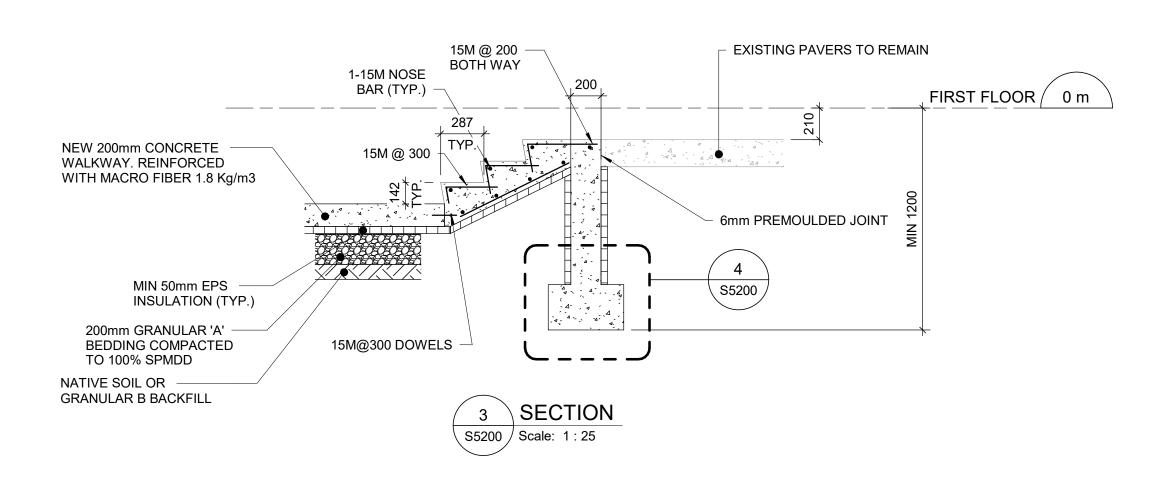
G03-037-S2501 D

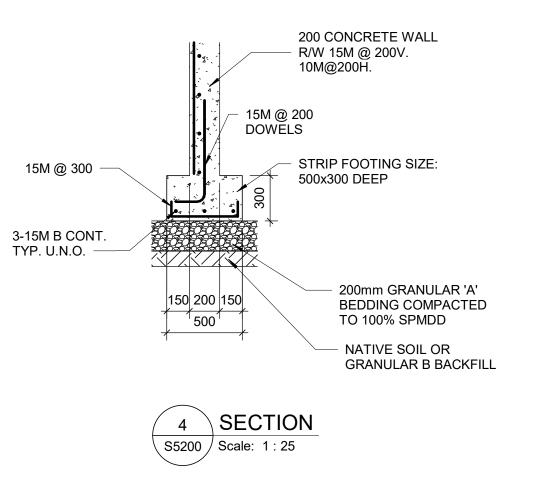


1 EXTERIOR STAIR C - DEMOLITION PLAN S5200 | Scale: 1:25



EXTERIOR STAIR C - PROPOSED PLAN S5200 Scale: 1 : 25





Project Management Office Metro Hall Toronto, ON M5V 3C6

CITY OF TORONTO

CLIENT

COPYRIGHT

This drawing has been prepared solely for the intended use, thus any reproduction or distribution for any purpose other than authorized by Arcadis is forbidden. Written dimensions shall have precedence over scaled dimensions. Contractors shall verify and be responsible for all dimensions and conditions on the job, and Arcadis shall be informed of any variations from the dimensions and conditions shown on the drawing. Shop drawings shall be submitted to Arcadis for general conformance before proceeding with fabrication.

Arcadis Professional Services (Canada) Inc.

ISSUE	S	
No.	DESCRIPTION	DATE
Α	90% SUBMISSION	2022-07-29
В	ISSUED FOR PERMIT	2022-07-29
С	ISSUED FOR TENDER	2022-12-09
D	ISSUED FOR TENDER	2025-04-11

CONSULTANTS

SEAL

PRIME CONSULTANT



100 - 175 Galaxy Blvd, Toronto, ON M9W 0C9, Canada tel 416 679 1930 www.arcadis.com

PROJECT TITLE CITY OF TORONTO ACCESSIBILITY UPGRADES

PROJECT ADDRESS

SQUIRRELS' NEST CHILD CARE CENTRE 1305 ELLESMERE RD.

PROJECT NO: Arcadis 30279056	
Alcauls 302/9030	
DRAWN BY:	CHECKED BY:
G. POULOU	M. FAYAZI
PROJECT MGR:	APPROVED BY:
N. FRISCIC	K. ANGER

PLANS, SECTION -STAIRS

SHEET NUMBER G03-037-S5200 D

MECHANICAL DRAWING LIST		
Sheet		
Number	Sheet Name	
M0001	MECHANICAL DRAWING LIST	
M2101	PLUMBING - BASEMENT FLOOR	
M2102	PLUMBING - GROUND FLOOR	
M3101	DRAINAGE - BASEMENT FLOOR	
M3102	DRAINAGE - GROUND FLOOR	

CITY OF TORONTO Corporate Real Estate Management

Project Management Office Metro Hall Toronto, ON M5V 3C6

COPYRIGHT

This drawing has been prepared solely for the intended use, thus any reproduction or distribution for any purpose other than authorized by Arcadis is forbidden. Written dimensions shall have precedence over scaled dimensions. Contractors shall verify and be responsible for all dimensions and conditions on the job, and Arcadis shall be informed of any variations from the dimensions and conditions shown on the drawing. Shop drawings shall be submitted to Arcadis for general conformance before proceeding with fabrication.

D ISSUED FOR TENDER

Arcadis Professional Services (Canada) Inc.

2025-04-18

ISSUE	S	
No.	DESCRIPTION	DATE
Α	50% SUBMISSION	2022-04-11
В	90% SUBMISSION	2022-07-29
С	ISSUED FOR PERMIT	2022-07-29

CONSULTANTS

SEAL

PRIME CONSULTANT



100 - 175 Galaxy Blvd, Toronto, ON M9W 0C9, Canada tel 416 679 1930 www.arcadis.com

PROJECT TITLE
CITY OF TORONTO ACCESSIBILITY UPGRADES

PROJECT ADDRESS

SQUIRRELS' NEST CHILD CARE CENTRE 1305 ELLESMERE RD.

PROJECT NO: Arcadis 30279056

DRAWN BY: S. SHARMA CHECKED BY: S. LIU PROJECT MGR: F. BOLOURIAN APPROVED BY: B. LIAO

SHEET TITLE MECHANICAL DRAWING

SHEET NUMBER

LIST

G03-037-M0001 D

REFER TO SPECIFICATIONS FOR PLUMBING FIXTURE UNIT TYPES.
 ALL NEW FIXTURES TO BE FITTED WITH ISOLATION VALVES.

CLIENT

CITY OF TORONTO

Corporate Real Estate Management Project Management Office Metro Hall Toronto, ON M5V 3C6

COPYRIGHT

This drawing has been prepared solely for the intended use, thus any reproduction or distribution for any purpose other than authorized by Arcadis is forbidden. Written dimensions shall have precedence over scaled dimensions. Contractors shall verify and be responsible for all dimensions and conditions on the job, and Arcadis shall be informed of any variations from the dimensions and conditions shown on the drawing. Shop drawings shall be submitted to Arcadis for general conformance before proceeding with fabrication.

Arcadis Professional Services (Canada) Inc.

ISSUES			
No.	DESCRIPTION	DATE	
Α	50% SUBMISSION	2022-04-11	
В	90% SUBMISSION	2022-07-29	
С	ISSUED FOR PERMIT	2022-07-29	
D	ISSUED FOR TENDER	2025-04-18	

CONSULTANTS

PRIME CONSULTANT



100 - 175 Galaxy Blvd, Toronto, ON M9W 0C9, Canada tel 416 679 1930 www.arcadis.com

PROJECT TITLE
CITY OF TORONTO ACCESSIBILITY UPGRADES

PROJECT ADDRESS

SQUIRRELS' NEST CHILD CARE CENTRE 1305 ELLESMERE RD.

PROJECT NO: Arcadis 30279056

DRAWN BY: CHECKED BY: S. SHARMA S. LIU APPROVED BY: **B. LIAO** PROJECT MGR: F. BOLOURIAN

SHEET TITLE

PLUMBING - BASEMENT FLOOR

G03-037-M2101 D



CITY OF TORONTO Corporate Real Estate Management

Project Management Office Metro Hall Toronto, ON M5V 3C6

COPYRIGHT

This drawing has been prepared solely for the intended use, thus any reproduction or distribution for any purpose other than authorized by Arcadis is forbidden. Written dimensions shall have precedence over scaled dimensions. Contractors shall verify and be responsible for all dimensions and conditions on the job, and Arcadis shall be informed of any variations from the dimensions and conditions shown on the drawing. Shop drawings shall be submitted to Arcadis for general conformance before proceeding with fabrication.

Arcadis Professional Services (Canada) Inc.

l		
ISSUE		
No.	DESCRIPTION	DATE
Α	50% SUBMISSION	2022-04-11
В	90% SUBMISSION	2022-07-29
С	ISSUED FOR PERMIT	2022-07-29
D	ISSUED FOR TENDER	2025-04-18
	No. A B C	A 50% SUBMISSION B 90% SUBMISSION C ISSUED FOR PERMIT

CONSULTANTS

PRIME CONSULTANT



100 - 175 Galaxy Blvd, Toronto, ON M9W 0C9, Canada tel 416 679 1930 www.arcadis.com

PROJECT TITLE
CITY OF TORONTO ACCESSIBILITY UPGRADES

PROJECT ADDRESS

SQUIRRELS' NEST CHILD CARE CENTRE 1305 ELLESMERE RD.

PROJECT NO: Arcadis 30279056

CHECKED BY: S. LIU DRAWN BY: S. SHARMA PROJECT MGR: F. BOLOURIAN APPROVED BY: **B. LIAO**

SHEET TITLE

PLUMBING - GROUND FLOOR

G03-037-M2102 ISSUE

REFER TO SPECIFICATIONS FOR PLUMBING FIXTURE UNIT TYPES.

PROVIDE FIRE STOP FOR ALL PIPE PENETRATIONS THROUGH FIRE SEPERATIONS.

ALL UNDERGROUND SANITARY PIPING SHALL BE MINIMUM 75mmØ UNLESS OTHERWISE NOTED.

PROVIDE P-TRAP FOR EACH PLUMBING FIXTURE AS PER OBC. ALL NEW FLOOR DRAINS SHALL BE C/W P-TRAP AND PRIMER.

PROVIDE SANITARY VENT FOR EACH NEW PLUMBING FIXTURE AND CONNECT TO EXISTING SANITARY VENT MAIN.

CLIENT

CITY OF TORONTO Corporate Real Estate Management

Project Management Office Metro Hall Toronto, ON M5V 3C6

COPYRIGHT

This drawing has been prepared solely for the intended use, thus any reproduction or distribution for any purpose other than authorized by Arcadis is forbidden. Written dimensions shall have precedence over scaled dimensions. Contractors shall verify and be responsible for all dimensions and conditions on the job, and Arcadis shall be informed of any variations from the dimensions and conditions shown on the drawing. Shop drawings shall be submitted to Arcadis for general conformance before proceeding with fabrication.

Arcadis Professional Services (Canada) Inc.

ISSUES			
No.	DESCRIPTION	DATE	
Α	50% SUBMISSION	2022-04-11	
В	90% SUBMISSION	2022-07-29	
С	ISSUED FOR PERMIT	2022-07-29	
D	ISSUED FOR TENDER	2025-04-18	

CONSULTANTS

PRIME CONSULTANT



100 - 175 Galaxy Blvd, Toronto, ON M9W 0C9, Canada tel 416 679 1930 www.arcadis.com

PROJECT TITLE CITY OF TORONTO ACCESSIBILITY UPGRADES

PROJECT ADDRESS

SQUIRRELS' NEST CHILD CARE CENTRE 1305 ELLESMERE RD.

PROJECT NO: Arcadis 30279056

DRAWN BY: CHECKED BY: S. SHARMA S. LIU APPROVED BY: **B. LIAO** PROJECT MGR:

F. BOLOURIAN SHEET TITLE DRAINAGE - BASEMENT

FLOOR

SHEET NUMBER G03-037-M3101 D



CITY OF TORONTO

Project Management Office Metro Hall Toronto, ON M5V 3C6

COPYRIGHT

This drawing has been prepared solely for the intended use, thus any reproduction or distribution for any purpose other than authorized by Arcadis is forbidden. Written dimensions shall have precedence over scaled dimensions. Contractors shall verify and be responsible for all dimensions and conditions on the job, and Arcadis shall be informed of any variations from the dimensions and conditions shown on the drawing. Shop drawings shall be submitted to Arcadis for general conformance before proceeding with fabrication.

Arcadis Professional Services (Canada) Inc.

ISSUES			
No.	DESCRIPTION	DATE	
Α	50% SUBMISSION	2022-04-11	
В	90% SUBMISSION	2022-07-29	
С	ISSUED FOR PERMIT	2022-07-29	
D	ISSUED FOR TENDER	2025-04-18	

CONSULTANTS

PRIME CONSULTANT



100 - 175 Galaxy Blvd, Toronto, ON M9W 0C9, Canada tel 416 679 1930 www.arcadis.com

PROJECT TITLE CITY OF TORONTO ACCESSIBILITY UPGRADES

PROJECT ADDRESS

SQUIRRELS' NEST CHILD CARE CENTRE 1305 ELLESMERE RD.

PROJECT NO: Arcadis 30279056

DRAWN BY: CHECKED BY: S. SHARMA S. LIU APPROVED BY: **B. LIAO** PROJECT MGR: F. BOLOURIAN

SHEET TITLE

DRAINAGE - GROUND FLOOR

G03-037-M3102 ISSUE

ELECTRICAL DRAWING LIST			
Sheet			
Number	Sheet Name		
E0000	DRAWING LIST		
E1100	ELECTRICAL DEMOLITION PLAN BASEMENT		
E1101	ELECTRICAL DEMOLITION PLAN 1ST FLOOR		
E2100	POWER & SYSTEMS PLAN BASEMENT		
E2101	POWER & SYSTEMS PLAN 1ST FLOOR		

CITY OF TORONTO

Corporate Real Estate Management Project Management Office Metro Hall Toronto, ON M5V 3C6

COPYRIGHT

This drawing has been prepared solely for the intended use, thus any reproduction or distribution for any purpose other than authorized by Arcadis is forbidden. Written dimensions shall have precedence over scaled dimensions. Contractors shall verify and be responsible for all dimensions and conditions on the job, and Arcadis shall be informed of any variations from the dimensions and conditions shown on the drawing. Shop drawings shall be submitted to Arcadis for general conformance before proceeding with fabrication.

Arcadis Professional Services (Canada) Inc.

	ISSUE	ISSUES			
	No.	DESCRIPTION	DATE		
	Α	50% SUBMISSION	2022-04-11		
Ī	В	90% SUBMISSION	2022-07-29		
Ī	С	PERMIT	2022-07-29		
Ī	D	100% SUBMISSION	2022-11-11		
	Е	TENDER	2025-04-11		

CONSULTANTS

PRIME CONSULTANT

ARCADIS

100 - 175 Galaxy Blvd, Toronto, ON M9W 0C9, Canada tel 416 679 1930 www.arcadis.com

PROJECT TITLE
CITY OF TORONTO ACCESSIBILITY UPGRADES

PROJECT ADDRESS

SQUIRRELS' NEST CHILD CARE CENTRE 1305 ELLESMERE RD.

PROJECT NO: Arcadis 30279056

CHECKED BY: P. WILLIAMS DRAWN BY: M.BOJIC PROJECT MGR: APPROVED BY: **F. RASTI** F. BOLOURIAN

SHEET TITLE

DRAWING LIST

G03-037-E0000 E SHEET NUMBER

NOTES:

- DISCONNECT AND REMOVE POWER OUTLETS, EXIT SIGNS, LIGHTS, OCCUPANCY SENSORS, AND LIGHT SWITCHES, AS NOTED ON ELECTRICAL DEMOLITION PLAN. REMOVE WIRING AND CONDUIT. PULL BACK WIRING TO NEAREST JUNCTION BOX, AND COIL UP. MAKE SAFE. EXISTING WIRING AND CIRCUIT TO BE REUSED, UNLESS OTHERWISE NOTED.
- DISCONNECT AND REMOVE DATA OUTLETS AS NOTED ON ELECTRICAL DEMOLITION PLAN. REMOVE WIRING AND CONDUIT. PULL BACK WIRING TO AVOID IMPACT OF CONSTRUCTION, AND COIL UP. MAKE SAFE. EXISTING WIRING TO BE REUSED, UNLESS OTHERWISE NOTED.
- DISCONNECT AND REMOVE PULL STATIONS, HEAT DETECTORS, AND STROBE DETECTORS AS NOTED ON ELECTRICAL DEMOLITION PLAN. REMOVE WIRING AND CONDUIT. PULL BACK WIRING TO AVOID IMPACT OF CONSTRUCTION, AND COIL UP. MAKE SAFE. EXISTING DEVICE AND EXISTING CONNECTIONS TO BE REUSED, UNLESS OTHERWISE NOTED.
- 4. DISCONNECT AND REMOVE CARD READERS AS NOTED ON ELECTRICAL DEMOLITION PLAN. REMOVE WIRING AND CONDUIT. PULL BACK WIRING TO AVOID IMPACT OF CONSTRUCTION, AND COIL UP. MAKE SAFE. EXISTING DEVICE AND EXISTING CONNECTIONS TO BE REUSED, UNLESS OTHERWISE NOTED. COORDINATE WITH CORPORATE SECURITY BEFORE DISCONNECTING AND RELOCATING SECURITY DEVICES. ONBOARD SECURITY CONSULTANT AT THE BEGINNING OF CONSTRUCTION.

6 EXIT SIGNS TO BE REMOVED

CLIENT

CITY OF TORONTO Corporate Real Estate Management

Project Management Office Metro Hall Toronto, ON M5V 3C6

COPYRIGHT

This drawing has been prepared solely for the intended use, thus any reproduction or distribution for any purpose other than authorized by Arcadis is forbidden. Written dimensions shall have precedence over scaled dimensions. Contractors shall verify and be responsible for all dimensions and conditions on the job, and Arcadis shall be informed of any variations from the dimensions and conditions shown on the drawing. Shop drawings shall be submitted to Arcadis for general conformance before proceeding with fabrication.

Arcadis Professional Services (Canada) Inc.

	`	,
ISSUE	S	
No.	DESCRIPTION	DATE
Α	50% SUBMISSION	2022-04-11
В	90% SUBMISSION	2022-07-29
С	PERMIT	2022-07-29
D	100% SUBMISSION	2022-11-11
Е	TENDER	2025-04-11

CONSULTANTS

PRIME CONSULTANT

ARCADIS

100 - 175 Galaxy Blvd, Toronto, ON M9W 0C9, Canada tel 416 679 1930 www.arcadis.com

PROJECT TITLE
CITY OF TORONTO ACCESSIBILITY UPGRADES

PROJECT ADDRESS

SQUIRRELS' NEST CHILD CARE CENTRE 1305 ELLESMERE RD.

PROJECT NO: Arcadis 30279056

DRAWN BY:	CHECKED BY:
A. FEDIW	M. BOJIC
PROJECT MGR:	APPROVED BY:
F. BOLOURIAN	F. RASTI

SHEET TITLE

ELECTRICAL **DEMOLITION PLAN BASEMENT**

SHEET NUMBER

G03-037-E1100

NOTES:

- DISCONNECT AND REMOVE POWER OUTLETS, EXIT SIGNS, LIGHTS, OCCUPANCY SENSORS, AND LIGHT SWITCHES, AS NOTED ON ELECTRICAL DEMOLITION PLAN. REMOVE WIRING AND CONDUIT. PULL BACK WIRING TO NEAREST JUNCTION BOX, AND COIL UP. MAKE SAFE. EXISTING WIRING AND CIRCUIT TO BE REUSED, UNLESS OTHERWISE NOTED.
- DISCONNECT AND REMOVE DATA OUTLETS AS NOTED ON ELECTRICAL DEMOLITION PLAN. REMOVE WIRING AND CONDUIT. PULL BACK WIRING TO AVOID IMPACT OF CONSTRUCTION, AND COIL UP. MAKE SAFE. EXISTING WIRING TO BE REUSED, UNLESS OTHERWISE NOTED.
- DISCONNECT AND REMOVE PULL STATIONS, HEAT DETECTORS, AND STROBE DETECTORS AS NOTED ON ELECTRICAL DEMOLITION PLAN. REMOVE WIRING AND CONDUIT. PULL BACK WIRING TO AVOID IMPACT OF CONSTRUCTION, AND COIL UP. MAKE SAFE. EXISTING DEVICE AND EXISTING CONNECTIONS TO BE REUSED, UNLESS OTHERWISE NOTED.
- DISCONNECT AND REMOVE CARD READERS AS NOTED ON ELECTRICAL DEMOLITION PLAN. REMOVE WIRING AND CONDUIT. PULL BACK WIRING TO AVOID IMPACT OF CONSTRUCTION, AND COIL UP. MAKE SAFE. EXISTING DEVICE AND EXISTING CONNECTIONS TO BE REUSED, UNLESS OTHERWISE NOTED. COORDINATE WITH CORPORATE SECURITY BEFORE DISCONNECTING AND RELOCATING SECURITY DEVICES. ONBOARD SECURITY CONSULTANT AT THE BEGINNING OF CONSTRUCTION.

13 EXIT SIGNS TO BE REMOVED

CLIENT

CITY OF TORONTO Project Management Office Metro Hall Toronto, ON

E TENDER

COPYRIGHT

This drawing has been prepared solely for the intended use, thus any reproduction or distribution for any purpose other than authorized by Arcadis is forbidden. Written dimensions shall have precedence over scaled dimensions. Contractors shall verify and be responsible for all dimensions and conditions on the job, and Arcadis shall be informed of any variations from the dimensions and conditions shown on the drawing. Shop drawings shall be submitted to Arcadis for general conformance before proceeding with fabrication.

M5V 3C6

Arcadis Professional Services (Canada) Inc.

ISSUE	S	
No.	DESCRIPTION	DATE
Α	50% SUBMISSION	2022-04-11
В	90% SUBMISSION	2022-07-29
С	PERMIT	2022-07-29
D	100% SUBMISSION	2022-11-11

2025-04-11

CONSULTANTS

PRIME CONSULTANT

ARCADIS

100 - 175 Galaxy Blvd, Toronto, ON M9W 0C9, Canada tel 416 679 1930 www.arcadis.com

PROJECT TITLE CITY OF TORONTO ACCESSIBILITY UPGRADES

PROJECT ADDRESS

SQUIRRELS' NEST CHILD CARE CENTRE 1305 ELLESMERE RD.

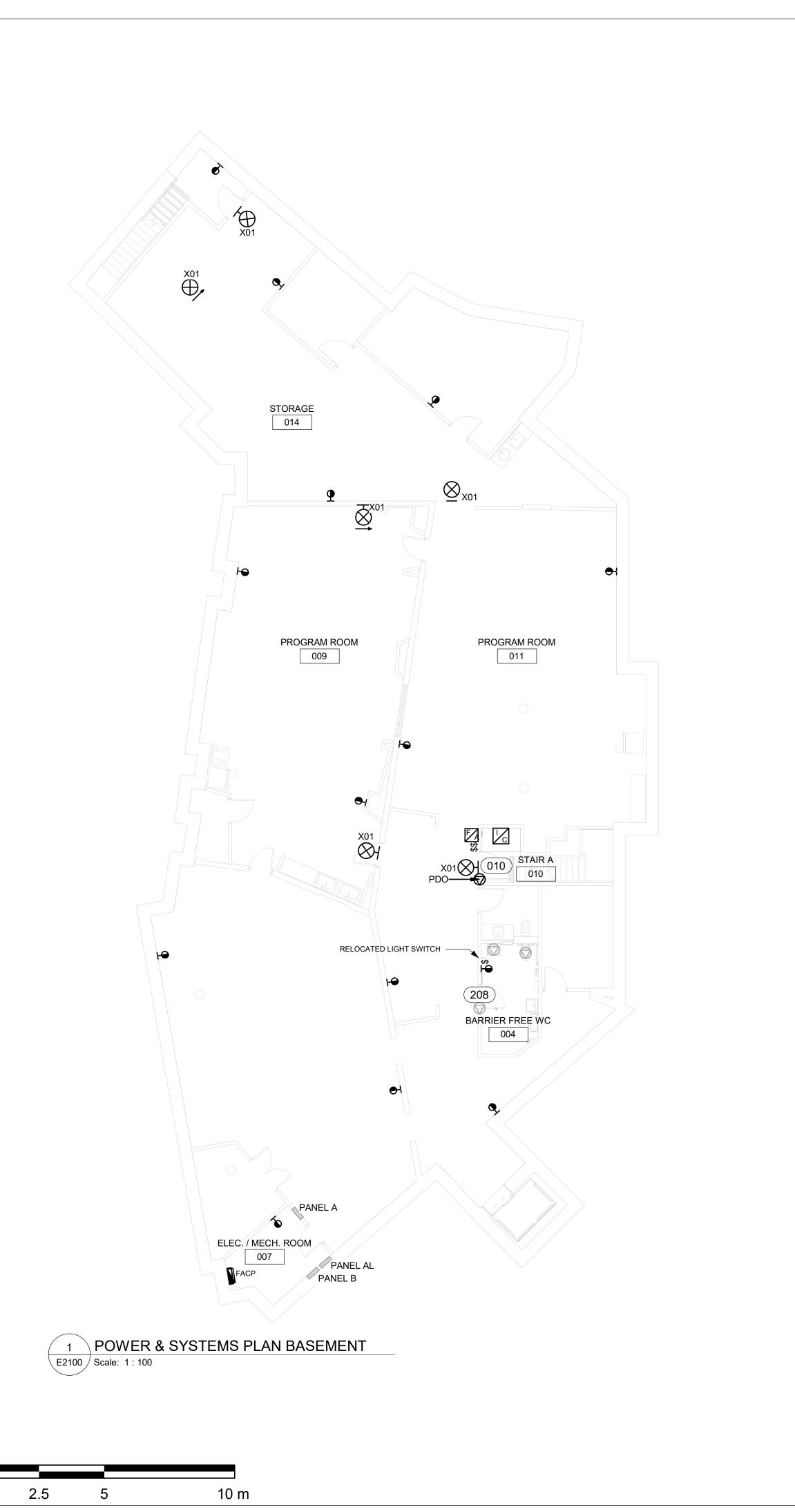
PROJECT NO: Arcadis 30279056

DRAWN BY: CHECKED BY: A. FEDIW M. BOJIC APPROVED BY: **F. RASTI** PROJECT MGR:

F. BOLOURIAN SHEET TITLE

ELECTRICAL DEMOLITION PLAN 1ST FLOOR

SHEET NUMBER G03-037-E1101



CIRCUIT NUMBERS SHOWN FOR GROUPING PURPOSES ONLY. ALLOCATE CIRCUITS TO EXISTING PANELS AS SPACE ALLOWS. ADD NEW CIRCUIT BREAKERS AS REQUIRED ASSUME 15A, 120V CIRCUIT BREAKER UNLESS OTHERWISE NOTED. UPDATE PANEL SCHEDULE WITH NEW LOADS. SUBMIT NEW PANEL SCHEDULE AS SHOP DRAWING.

CONNECT NEW AND/OR RELOCATED LUMINAIRES TO EXISTING LOCAL LIGHTING CIRCUIT, UNLESS OTHERWISE NOTED.

CONNECT NEW POWER RECEPTACLES TO EXISTING LOCAL RECEPTACLE CIRCUIT, UNLESS OTHERWISE NOTED. EXTEND WIRING AND CONDUITS AS NEEDED. MOUNT POWER OUTLETS ACCORDING TO MOUNTING

CONNECT DATA OUTLETS TO EXISTING SOURCE, UNLESS OTHERWISE NOTED. PULL NEW WIRING FROM SOURCE. MOUNT DATA OUTLETS ACCORDING TO MOUNTING HEIGHTS SCHEDULE ON SHEET GAL-G4003.

REFER TO ARCHITECTURAL PACKAGE FOR EXACT LOCATIONS OF BARRIER-FREE PUSH BUTTONS. CONNECT TO PDO ON RESPECTIVE DOOR.

MOUNT NEW AND/OR RELOCATED LIGHT SWITCHES ACCORDING TO MOUNTING HEIGHTS SCHEDULE ON SHEET GAL-G4003. CONNECT TO EXISTING LIGHTING CIRCUIT VIA EXISTING WIRING AND CONDUITS. EXTEND WIRING AND CONDUITS AS NEEDED.

PROVIDE NEW EXIT SIGNS (LUMINAIRE TYPE X01 AS SPECIFIED IN LUMINAIRE SCHEDULE). USE EXISTING WIRING FROM REMOVED EXIT SIGNS, AND CONNECT TO EXISTING CIRCUITS.

VERIFY FIRE ALARM SYSTEM IN ACCORDANCE WITH ULC-S537.

IN AREAS WHERE NEW RECEPTACLES ARE PROVIDED, UPDATE THE FACEPLATE OF EXISTING RECEPTACLES TO MATCH.

SEE ARCHITECTURAL PLAN FOR ENLARGED PLAN, ELEVATIONS, AND NEW MILLWORK DETAILS FOR UPDATED KITCHENS, KITCHENETTES, FRONT VESTIBULE, AND RECEPTION AREAS. REFER TO DETAILS D1301 AND D1302 IN ARCHITECTURAL TYPICAL DETAILS BOOKLET FOR GENERAL KITCHEN MILLWORK DETAILS.

MOUNT DOORBELL AT 1050mm AFF FROM CENTER OF DEVICE. CONNECT TO EXISTING CIRCUIT. EXTEND WIRING AND CONDUITS AS NEEDED, THROUGH PEDESTAL. REFER TO ARCHITECTURAL SHEET A3011 DETAIL 2 FOR PLACEMENT OF PEDESTAL, AND REFER TO STRUCTURAL PACKAGE FOR TYPICAL DETAIL OF PENETRATION.

6 EXIT SIGNS TO BE REPLACED

CLIENT

CITY OF TORONTO Corporate Real Estate Management Project Management Office Metro Hall Toronto, ON

COPYRIGHT

This drawing has been prepared solely for the intended use, thus any reproduction or distribution for any purpose other than authorized by Arcadis is forbidden. Written dimensions shall have precedence over scaled dimensions. Contractors shall verify and be responsible for all dimensions and conditions on the job, and Arcadis shall be informed of any variations from the dimensions and conditions shown on the drawing. Shop drawings shall be submitted to Arcadis for general conformance before proceeding with fabrication.

Arcadis Professional Services (Canada) Inc.

M5V 3C6

IS	SSUE	S	
1	No.	DESCRIPTION	DATE
	Α	50% SUBMISSION	2022-04-11
	В	90% SUBMISSION	2022-07-29
	С	PERMIT	2022-07-29
	D	100% SUBMISSION	2022-11-11
	Е	TENDER	2025-04-11

CONSULTANTS

PRIME CONSULTANT

ARCADIS

100 - 175 Galaxy Blvd, Toronto, ON M9W 0C9, Canada tel 416 679 1930 www.arcadis.com

PROJECT TITLE CITY OF TORONTO ACCESSIBILITY UPGRADES

PROJECT ADDRESS

SQUIRRELS' NEST CHILD CARE CENTRE 1305 ELLESMERE RD.

PROJECT NO: Arcadis 30279056

DRAWN BY: CHECKED BY: A. FEDIW M. BOJIC PROJECT MGR: APPROVED BY: F. BOLOURIAN F. RASTI

POWER & SYSTEMS

SHEET NUMBER

PLAN BASEMENT

G03-037-E2100



CIRCUIT NUMBERS SHOWN FOR GROUPING PURPOSES ONLY. ALLOCATE CIRCUITS TO EXISTING PANELS AS SPACE ALLOWS. ADD NEW CIRCUIT BREAKERS AS REQUIRED ASSUME 15A, 120V CIRCUIT BREAKER UNLESS OTHERWISE NOTED. UPDATE PANEL SCHEDULE WITH NEW LOADS. SUBMIT NEW PANEL SCHEDULE AS SHOP DRAWING.

CONNECT NEW AND/OR RELOCATED LUMINAIRES TO EXISTING LOCAL LIGHTING CIRCUIT, UNLESS OTHERWISE NOTED.

CONNECT NEW POWER RECEPTACLES TO EXISTING LOCAL RECEPTACLE CIRCUIT, UNLESS OTHERWISE NOTED. EXTEND WIRING AND CONDUITS AS NEEDED. MOUNT POWER OUTLETS ACCORDING TO MOUNTING

CONNECT DATA OUTLETS TO EXISTING SOURCE, UNLESS OTHERWISE NOTED. PULL NEW WIRING FROM SOURCE. MOUNT DATA OUTLETS ACCORDING TO MOUNTING HEIGHTS SCHEDULE ON SHEET GAL-G4003.

REFER TO ARCHITECTURAL PACKAGE FOR EXACT LOCATIONS OF BARRIER-FREE PUSH BUTTONS. CONNECT TO PDO ON RESPECTIVE DOOR.

MOUNT NEW AND/OR RELOCATED LIGHT SWITCHES ACCORDING TO MOUNTING HEIGHTS SCHEDULE ON SHEET GAL-G4003. CONNECT TO EXISTING LIGHTING CIRCUIT VIA EXISTING WIRING AND CONDUITS. EXTEND WIRING AND CONDUITS AS NEEDED.

PROVIDE NEW EXIT SIGNS (LUMINAIRE TYPE X01 AS SPECIFIED IN LUMINAIRE SCHEDULE). USE EXISTING WIRING FROM REMOVED EXIT SIGNS, AND CONNECT TO EXISTING CIRCUITS.

VERIFY FIRE ALARM SYSTEM IN ACCORDANCE WITH ULC-S537.

IN AREAS WHERE NEW RECEPTACLES ARE PROVIDED, UPDATE THE FACEPLATE OF EXISTING RECEPTACLES TO MATCH.

SEE ARCHITECTURAL PLAN FOR ENLARGED PLAN, ELEVATIONS, AND NEW MILLWORK DETAILS FOR UPDATED KITCHENS, KITCHENETTES, FRONT VESTIBULE, AND RECEPTION AREAS. REFER TO DETAILS D1301 AND D1302 IN ARCHITECTURAL TYPICAL DETAILS BOOKLET FOR GENERAL KITCHEN MILLWORK DETAILS.

MOUNT DOORBELL AT 1050mm AFF FROM CENTER OF DEVICE. CONNECT TO EXISTING CIRCUIT. EXTEND WIRING AND CONDUITS AS NEEDED, THROUGH PEDESTAL. REFER TO ARCHITECTURAL SHEET A3011 DETAIL 2 FOR PLACEMENT OF PEDESTAL, AND REFER TO STRUCTURAL PACKAGE FOR TYPICAL DETAIL OF PENETRATION.

CONTRACTOR TO PROVISION FOR INVESTIGATION TIME AND DRYWALL CUTTING/RESTORATION FOR FINDING ROUTING FOR FA CONDUIT FOR STROBES. ALSO PROVISION FOR PENETRATIONS FROM BELOW TO REACH

13 EXIT SIGNS TO BE REPLACED

CLIENT CITY OF TORONTO

Corporate Real Estate Management Project Management Office Metro Hall Toronto, ON M5V 3C6

COPYRIGHT

This drawing has been prepared solely for the intended use, thus any reproduction or distribution for any purpose other than authorized by Arcadis is forbidden. Written dimensions shall have precedence over scaled dimensions. Contractors shall verify and be responsible for all dimensions and conditions on the job, and Arcadis shall be informed of any variations from the dimensions and conditions shown on the drawing. Shop drawings shall be submitted to Arcadis for general conformance before proceeding with fabrication.

Arcadis Professional Services (Canada) Inc.

ISSUES No. DESCRIPTION DATE A 50% SUBMISSION 2022-04-11 B 90% SUBMISSION 2022-07-29 C PERMIT 2022-07-29 D 100% SUBMISSION 2022-11-11 E TENDER 2025-04-11			
A 50% SUBMISSION 2022-04-11 B 90% SUBMISSION 2022-07-29 C PERMIT 2022-07-29 D 100% SUBMISSION 2022-11-11	ISSUES		
B 90% SUBMISSION 2022-07-29 C PERMIT 2022-07-29 D 100% SUBMISSION 2022-11-11	No.	DESCRIPTION	DATE
C PERMIT 2022-07-29 D 100% SUBMISSION 2022-11-11	Α	50% SUBMISSION	2022-04-11
D 100% SUBMISSION 2022-11-11	В	90% SUBMISSION	2022-07-29
	С	PERMIT	2022-07-29
E TENDER 2025-04-11	D	100% SUBMISSION	2022-11-11
	E	TENDER	2025-04-11

CONSULTANTS

PRIME CONSULTANT

ARCADIS

100 - 175 Galaxy Blvd, Toronto, ON M9W 0C9, Canada tel 416 679 1930 www.arcadis.com

PROJECT TITLE CITY OF TORONTO **ACCESSIBILITY UPGRADES**

PROJECT ADDRESS

SQUIRRELS' NEST CHILD CARE CENTRE 1305 ELLESMERE RD.

PROJECT NO: Arcadis 30279056

DRAWN BY: CHECKED BY: A. FEDIW M. BOJIC PROJECT MGR: APPROVED BY: F. RASTI

F. BOLOURIAN

POWER & SYSTEMS PLAN 1ST FLOOR

SHEET NUMBER

G03-037-E2101